













# CONTENTS

INTRODUCTION	Page 5
The Quicksew eQuote System	Page 6
CAPABILITY STATEMENT	Page 7
Company Profile - Aged Care	Page 15
Company Profile - Hospitals/Health	Page 19
BLINDS & CURTAINS	Page 23
How it works	Page 25
Roller Blinds	Page 26
Vertical, Venetian & Panel Glide Blinds	Page 27
Roman & Pleated Blinds	Page 28
Curtains	Page 29
Pelmets	Page 31
TRACKING & BEDSCREENS	Page 33
Tracking	Page 35
Bedscreens	Page 37
Fabrics	Page 38
Shower Curtains	Page 44
CHAIRS	Page 45
Timber Chairs	Page 46
Metal Chairs	Page 48
Beam Seating	Page 50
LOUNGES	Page 51
Lounges - Arm Chairs	Page 52
Lounges	Page 53
Benches /Ottomans	Page 57
Banquette Seating	Page 60
MEDICAL / BARIATRIC SEATING	Page 61
BEDROOM	Page 65
Beds	Page 66
Accessories / Mattresses	Page 68
Bedsides / Chests	Page 69
Bedding & Bedspreads	Page 71
LINEN	Page 72
TABLES & OCCASIONAL	Page 75
ACOUSTIC SOLUTIONS	Page 81
OUTDOOR FURNITURE	Page 88
OFFICE FURNITURE	Page 133



### INTRODUCTION

Quicksew established in 1977 is recognized as the market leader in providing furniture and soft furnishing products for hospitals, health and aged care facilities. Quicksew offers a specialized interior service in the selection of appropriate products for your needs at a competitive price to suit your budget. Quicksew uses low maintenance and resilient products that are fully launderable, comply with fire regulations and create a beautiful and practical environment.

The team at Quicksew will work with you on co-ordinating colour schemes, incorporating window furnishings, upholsteries, bedthrows, bedscreens, paint selections and floor coverings.

### Major completed projects include:

Royal North Shore Hospital Sydney Orange Hospital ACT Women's & Children's Hospital Canberra Pindara Private Hospital QLD Royal Children's Hospital Melbourne Columbia Aged Care Hakea Grove Aged Care Twilight Aged Care The Whiddon Group Tea Gardens Aged Care

Curtains • Blinds • Tracking • Privacy Screens • Bedspreads • Furniture • Soft Furnishings • Interior Design • Concept Creation







ISO Accreditation



Approved NSWBuy Supplier

Quicksew would appreciate the opportunity to be added to your resource library. We are able to provide either a hard or digital copy of our catalogue depending on your requirements.

To view our range or request a copy of our catalogue visit our website or contact our dedicated sales teams, they are always on hand to assist with your current or future requirements

www.quicksew.com.au Page 5 Freecall 1800 065 068







# **Approved NSWBuy Supplier**

# **HOW IT WORKS...**

Streamline your quote requests with Quicksew



Go to our website www.quicksew.com.au, select "Commercial" and browse our extensive range of products from the dropdown menu.



Make your selection, choose a quantity and select "Add to quote" You can then add other products to your quote as required.



Simply select the "View eQuotes" button at the top of the page, fill in your details along with any other relevant information and click "Send Your Request" It is that simple!

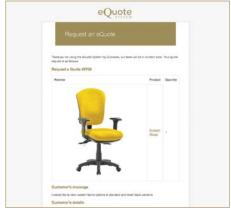
You will receive a confirmation email with the quote details and our team will be in touch to discuss options and pricing.

Need to know more? Call our experienced team on 1800 065 068





eQuote - Easy Online Quoting Tool



Example eQuote email



# Company Profile

From concept, through to design and completion, Quicksew provides high quality, beautiful, functional furniture and soft furnishings for your project, on time and within budget.

### **About Quicksew**

Quicksew was established in 1977 by the White family as a soft furnishings manufacturer and has since developed into a nationwide concept, design and installation specialist of furniture and soft furnishings for a range of industry sectors including:

- Health and Aged Care:
- Commercial and Building:
- Educational; and
- Hospitality sectors.

In the 40 years of trading, we have gained industry knowledge and experience that we share with key decision makers and industry stakeholders through personal consultations, trade shows and exhibitions.

Our dedicated Sales & Marketing Team and Operations Team offer professional and informative concepts, design solutions, manufacture, and delivery from single item products to complete design and fit-out of furniture, window treatments, fittings and soft furnishings for new builds, renovations and refurbishments. We work within the customer's time and budget constraints to deliver products and service of the highest quality and excellence.

Our focus on providing excellent service is driven by our commitment to working with new and existing customers to help them create beautiful and functional spaces to enhance the experience of the individuals who use them.

### Location and Service Area.

With the Quicksew head office and factory located in Bathurst in the Central West of NSW, our service provision extends to Queensland, NSW, ACT, Victoria and beyond. Our Sales Team will travel anywhere in Australia to introduce our business and work with customers. We arrange personal visits to ensure that we gain the best possible background knowledge to create a design concept that is unique. We do not just supply, deliver and install products, we help our customers make appropriate and practical choices. Our service is customised to meet individual needs and requirements using the latest design trends, textiles and products to create beautiful functional environments that are safe, aesthetically pleasing and financially viable.



# Capability Statement

### Mission Statement

"To maintain our position as a leading manufacturer of curtains, blinds and soft furnishings, concept creator and supplier by continually enhancing and updating our product range and level of service to provide customers with unique and functional spaces."

To help us achieve our mission statement, we aim to:

- Provide the latest product information and technology
- Create schemes that are aesthetically pleasing yet functional that work within the customer's budget
- Manufacture curtains, blinds and soft furnishings of exceptional quality and finish
- Support Australian made furniture manufacturers as a priority
- Source and supply only the finest quality furniture that is durable, stylish and comfortable using resilient fabrics of the latest design
- Work within an Integrated Management System framework as a commitment to the International Standards for Quality Management ISO 9001:2015; Environmental Management ISO 14001:2015; and AS/NZS 4801:2001 Australian/New Zealand Occupational Health & Safety.

Continual research to find new suppliers and the latest advancements in products ensures that Quicksew is a leading supplier of furniture and soft furnishings. Constant contact with suppliers keeps us up to date with any advancements in product technology, performance and manufacturing.

### Consultation, Supply and Installation Process

Quicksew is committed to building great relationships and offering personal attention to new and existing customers. The following procedure outlines the Quicksew process from initial customer contact to delivery and installation of product.

### Step 1. Initial contact

Customers can contact Quicksew in person by visiting our Head Office Showroom in Bathurst or by telephone, email or via our website - www.quicksew.com.au. Our sales and marketing team actively seek out new and existing customers through email, telephone and personal contact.

### Step 2. Introduction to Quicksew services and site consultation

A Quicksew representative arranges an appointment to meet with the prospective client to introduce our products and services utilising our catalogue, product samples and website. They will engage in discussion about site specifications, budget and any initial customer design ideas. We listen to the customer's requirements and needs so that we may supply the best product options that are fit for purpose.

### Step 3. Sharing of information - Site plans, schedules and timeframe

Information is shared in person, online, via telephone, video conferencing and through emails. The customer will be asked for all available information about the site including plans/drawings, schedules/design brief or specifications and the timeframe for works completion.

### Step 4. Estimating & quoting - quantifying & preliminary pricing

Based on the design brief, our estimating staff quantify products and fabrics and work out a preliminary quote that best reflects the customer's needs within budget. This is taken back to the customer for discussion and approval.

### Step 5. Design concept & colour boards

Our design team put together colour and design concepts that reflect the look & feel that the customer is trying to achieve. Fabrics and products are showcased on colour boards as a visual representation of the initial quote. During the presentation, we seek feedback from the customer and offer alternatives and solutions before a decision is made.

www.quicksew.com.au Page 8 Freecall 1800 065 068

# Capability Statement

### Step 6. Final quote & customer commitment - Letter of Intent/Purchase Order

Once the final colour, fabric and product selections have been made, the final quote is sent to the customer for approval and supply timeframes discussed again. The customer then accepts the quote and commits to the sale.

### Step 7. Handover to production

Upon receipt of either a letter of intent or purchase order, the quote is handed over to the Operations Department where it is entered as a sale and a deposit invoice raised and sent to the customer. The Operations Manager will contact the customer to arrange a final check measure. The project timeframe, site access and currency of plans will be discussed with the customer at this point.

### Step 8. Ordering & manufacturing

Once the deposit has been received, the quoted products are ordered and manufactured. The customer will be notified if there are any supply issues regarding fabrics or product and if necessary, an alternative product offered. During the manufacturing and receival of goods, all products are inspected for quality assurance to make sure they meet specifications. Furniture is stored at Quicksew's freight facility until all items on the quote are complete and ready for delivery.

### Step 9. Delivery & installation

The Operations Manager will contact the site to arrange a suitable and convenient time for installation of window treatments and the delivery of furniture. Please note that the extent of furniture placement is dependent upon the initial agreement during consultation and acceptance of the quote terms and conditions.

### Company Details

Company/trading name:	Parklane Interiors Australia Pty trading as Quicksew
ABN:	63 087 618 639
Date of company formation:	1977
Number of employees:	16 full-time staff and 4 casuals
Address:	16 Bradwardine Rd Bathurst NSW 2795
Contact details	Jonathan White Managing Director 16 Bradwardine Rd Bathurst NSW 2795 Phone: 02 6332 2144 Email: jwhite@quicksew.com.au
Liability status:	Proprietary Company
Details of owner:	Jonathan & Margaret White
Accountancy representation:	Pigot Miller Wilson Accountants and Advisors

www.quicksew.com.au Page 9 Freecall 1800 065 068



### Core Competencies & Organisational Achievements

To ensure ongoing quality of service and products, Quicksew implements an Integrated Management System and has achieved Best Practice certification for compliance with the three major International Standards for quality, safety and the environment.

ISO 9001:2015 - Quality Management System

ISO 4801:2001 – OH&S Management System

ISO 14001:2015 - Environmental Management System



Statements of Certification for each Standard included herein.

### ISO Standards

The International Organisation for Standardisation (ISO) is an international standard-setting body composed of representatives from various national standards organisation. ISO International Standards ensure that products and services are safe, reliable and of good quality. For business, they are strategic tools that reduce cost by minimising waste and errors and increasing productivity.

By doing this, we have made a commitment that our company adheres to the requirements of the standards and takes into account

- the Quality Assurance and Management of business operations;
- the Environmental Aspects of the business to ensure we minimise or eliminate potential environmental impacts whilst maximising improvement and efficiency in the workplace; and
- the WHS hazards of the business to ensure we minimise or eliminate potential workplace injury and illness whilst maximising improvement and efficiency in the workplace.

# NSW Government Accredited Supplier

Quicksew is an approved supplier for NSW Government institutions and facilities through their NSWBuy Portal.





# Capability Statement

### Personnel Profile

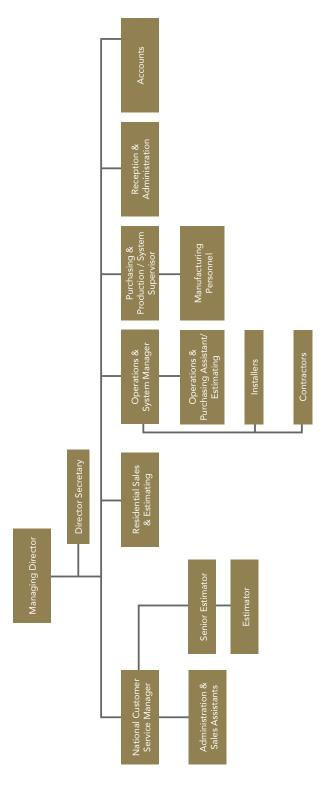
Personnel Profile	
Jonathan White Managing Director  Margaret White Executive Secretary	Present owner and operator, Jonathan White has been Managing Director since 2000 when he bought the business from his brother. He and his wife Margaret, have built the business from a small manufacturer for the domestic and commercial market, to a leading manufacturer and supplier of curtains, blinds, furniture and accessories for hospitals, aged care facilities, schools, large scale commercial projects and hotel/motels. It is Jonathan's understanding of, and expertise in the industry that has driven the growth of the business.
<b>Gaylene Anderson</b> Operations Manager	Gaylene joined the Quicksew team in February 2015. Her experience in project management and site knowledge ensures high levels of management and involvement in all operational aspects of the business.
Reception	Inward correspondence whether by telephone or email is directed through reception. Enquiries and business is directed to the relevant staff member for action or follow up.
Sales, Marketing & Estimating Team 8 staff members Residential Commercial Health and Ageing	The Quicksew Sales Team continuously engage all stakeholders in meaningful consultation and communication about the latest technology and developments in products, design solutions and manufacturing. They work with the customer to provide information about single item products or the complete design and fit-out of furniture, window treatments, fittings and soft furnishings for new builds, renovations and refurbishments. Our sales team work within the customer's specifications, time and budget constraints to supply products and service of the highest quality and excellence.  Their focus is to build and maintain relationships with key people including Head Office contacts, Architects, Facility Managers and Procurement Officers.  Utilising their knowledge of product and fabrics, the Estimating Team correlates the information gathered through consultation with the customer and Sales Team to work out the costs of supply and installation.  All prospective customers receive a detailed quote which is emailed, posted or hand delivered depending on the customer's expectations and requirements.
Operations and Production 9 staff members	Operations and Production Staff are responsible for the purchasing, ordering of raw materials, manufacturing, delivery and installation of customer orders.  Working within Quicksew's Quality Management System ensures that products are manufactured, supplied and delivered to specification and of the finest quality and standard.  Customer liaison is key to successful completion of projects and all communication is directed through the Operations Manager.
Installation Team	Supervised by the Operations Manager, products are installed by experienced and capable technicians and tested on site. Upon completion of

rienced and capable technicians and tested on site. Upon completion of

installation, products are signed for by the customer.



# Quicksew Organisation Chart





# Capability Statement

### Products & Services

Quicksew has a proven reputation for the provision of versatile window furnishings, soft furnishings and furniture for hospitals, health and aged care facilities, commercial premises, educational facilities, hotel/motels, serviced apartments and resorts.

### **Ouicksew Manufactured Products**

Quicksew manufactures products of the highest quality using an extensive variety of innovative and stylish fabrics to suit any budget or application, and includes the following range of products:

Curtains – curtains, stage curtains, pelmets, swags and tails, bedscreens and shower curtains Blinds – chain drive or motorised roller blinds, Roman blinds and hand drawn vertical blinds Soft furnishings – bedthrows, bed runners, valances, indoor and outdoor cushions

Our great rapport with fabric manufacturers and suppliers ensures that we have access to the latest technological developments available, such as:

- acoustic management,
- thermal performance,
- infection control; and
- digital printing technology

### **Outsourced Products**

We also offer an extensive range of window treatments and soft furnishings through sourcing and supplying products from other leading industry manufacturers and wholesale suppliers, which include

- Curtain tracks including standard window track, S Wave systems, stage tracks and motorised tracks
- Hospital tracks including quick release and anti-ligature systems, IV tracks and shower tracks
- Venetian blinds both timber and PVC
- Panel glides
- Shutters & awnings
- Bed Linen and manchester including bedspreads either quilted or non-quilted, quilt inserts, sheets, pillows, pillowcases, blankets, mattress protectors and shower curtains
- Accessories such as lamps and lighting, mirrors, artworks and ornaments

Quicksew is a preferred supplier for the following manufacturers of window covering systems:

- Verosol roller binds, roman blinds, venetian blinds, and pleated blinds
- Vertilux roller blinds
- Helioscreen roller blinds and outdoor awnings

### **Furniture**

We source exceptional quality indoor and outdoor furniture and work closely with Australian manufacturers to provide furniture that is fit-for-purpose, stylish and comfortable. We can adapt existing designs to meet special needs. Our range includes -

- Medical & bariatric products
- Bedroom sets including matching head & footrest, bedside tables, chest of drawers and mattresses
- Beds standard or specialist beds and accessories
- Lounges, chairs, ottomans, dining settings, occasional tables and furniture
- Office furniture, task chairs & beam seating
- Outdoor chairs and tables

www.quicksew.com.au Page 13 Freecall 1800 065 068



# Capability Statement

# Services Offered

Our services include:

- Consultation with customers and industry stakeholders regarding the choice of colour palette and design concept presentation of design concepts to stakeholders and key personnel.
- Assistance with fabric and furniture selection that is fit for purpose, resilient, low maintenance, easy to clean, complicit with fire, health and safety regulations and environmentally conscious.
- Manufacturing of curtains, blinds and soft furnishings; purchasing of specialist indoor and outdoor furniture and products; and coordination of product delivery, project installation and fit-out.

View the entire Quicksew range or download our catalogue on our website www.quicksew.com.au.

### **Contact Details**

Please see our contact details below:

### Head Office:

16 Bradwardine Rd Bathurst NSW 2795 Phone: 02 6332 2144

Reception	reception@quicksew.com.au
Jonathan White	jwhite@quicksew.com.au
Aaron White	awhite@quicksew.com.au
Janine Cox	jcox@quicksew.com.au
Gaylene Anderson	ganderson@quicksew.com.au



(Quicksew) have an eye for detail and a capacity to utilise fabrics in a range of price brackets to achieve an outcome which looks 5 star.

...a thorough knowledge of the fire regulations and other legislation which impacts on soft furnishing selections."

"Their enthusiasm to the job, the quality of their product and the high standard of workmanship is second to none."

Essence Consulting Group Pty Ltd











# COMPANY PROFILE - Aged Care

Quicksew established in 1977 is recognised as the market leader in providing furniture and soft furnishing products to aged and health care facilities.

Quicksew is able to provide a single item or a full design and fit-out concept. We liaise with you to develop your ideal colour palette, fabric and carpet selections and present you with a design concept, fit for purpose that includes lounges, chairs, window furnishings, beds and bedroom furniture, bedspreads, bedscreens, lighting, artwork and more. Quicksew will supply you with fabrics that are resilient, low maintenance, fully launderable and comply with fire regulations.

We have worked with many Interior Designers, Architects, Builders and Aged Care providers on many projects both large and small and would like to be placed on your register for further projects or refurbishments where you may require our services.



Project: Columbia Aged Care - Oberon



Project: Carewest - Orange NSW



Project: Columbia Aged Care - Oberon



Project: Tea Gardens Manor



Project: Columbia Aged Care - Oberon



Project: Kankinya Aged Care Facility - Lyneham ACT

www.quicksew.com.au Page 17 Freecall 1800 065 068



# COMPANY PROFILE - Aged Care

**Our Projects** 

Ablas Lodge Tamworth Ada Cottage Kandos

Allity Calare Nursing Home Orange

Alloa Aged Care Amaroo Hostel Toronto

Amaroo Lodge Hunter Valley Care

Charlestown

Anglican Care Booragul

Anglican Retirement Village Castle Hill

Anglicare Newmarch House Anglicare - Woolooware Shores Anita Village Aged Care

Annesley Bowral

Archbishop Duhig Aged Care Holland Park

Ascott Gardens Ashley House

Autumn Lodge Armidale Aveo Pittwater Palms Avondale Retirement Village

Avondale Retirement Village Bass Hill Aged Care Bathurst Masonic Village Bathurst Nursing Home Bayside Aged Care Belhaven Nursing Homes Bellerive Retirement Village Berriquin Aged Care

Bexley Care Centre Bilyara Dementic Cottage Blue Haven Aged Care Kiama

Blue Hills Retirement

Bodington Aged Care Facility Brindabella Gardens Curtin

Bulli Hospital & Aged Care Centre of

Excellence Bungarribee House Calvary Health Kogarah Calvary Retirement Community

Canberra Aged Care

Cardinal Freeman Village Ashfield

Care West Lodge Carrington Aged Care Castle Hill Aged Care

Castra Nursing Home Murgon QLD

Catholic Healthcare Ltd

Cessnock Masonic Retirement Village

Cheriton Retirement Christadelphian Aged Care Christian Brethren Community Columbia Aged Care

Cooee Aged Care Gilgandra
Cooinda Aged Care Coonabarabran
Cooinda Court Junea

Cooinda Court Junee
Dalmeny Retirement Village
Dougherty Apartments
Dubbo RSL Aged Care
Edel Quinn Hostel
Elizabeth Lodge

Emily Gardens - Lutheran Aged Care

Emmy Galderia Editheran Age Emmaus Village Fairview Village Moree Ferndale Gardens Aged Care Finley Regional Care Fletcher House Frank Vickery Village

Garden Village Port Macquarie Gertrude Abbott Nursina Home Gill Waminda Rest Home Ginninderra Gardens, Canberra

Glades Bay Gardens

Glengarry Aged Care Mosman Glenhaven Retirement Village Glenwood Gardens Glen Innes Gloucester Nursing Home Greater Hume Aged Care Jindera

Greenwood Aged Care

Hakea Grove Aged Care Hamlyn Terrace

Hamlyn Terrace Aged Care Harbison Care Bowral Harden Multi Purpose Service

Hawksbury Living

Hawksbury Living
Heritage Aged Care - Botany
Heritage Aged Care - Kingswood
Heritage Aged Care - Illawong
Heritage Aged Care - Pennant Hills
Heritage Aged Care - Queanbeyan
Heritage Aged Care - Sir Joseph Banks
Heritage Aged Care - Sir Thomas Mitchell
Heritage Aged Care - Summer Hill

Hillside at Figtree

Holy Spirit residental Aged Care

Howlong Nursing Home

Hunter New England Health - Wallsend Aged

Care Facility

Illumba Gardens Bathurst James Milson Village Jamieson House

Jenny Macleod Retirement Village

Jindera Aged Care Kangara Waters Aged Care Kankinya Aged Care Lyneham

Kintyre Retirement Kurri Kurri Masonic Villa Lakeside Nursing Home

Lockleys Aged Care South Australia

Macquarie Care

Mandir Ashram Retirement Village Canberra

Mandir Ashram Village

Marco Polo Aged Care Unanderra &

Woonona

Marist Fathers Hunters Hill Mark Moran Little Bay Maybanke Aged Care Mayfield Aged Care News

Mayfield Aged Care Newcastle Menaville Aged Care Facility

Miranda Aged Care

Murray Glen Retirement Village New Horizons Aged Care

Opal Aged Care
Opal - Fernleigh
Opal - Bathurst
Opal - Bossley Park
Opal - Cherrywood
Opal - Endeavour
Opal - Glenmere
Opal - Hillside Mt Hutton
Opal - Killarney Vale
Opal - Narrandera

Opal - Norah Head Opal - Stanmore Opal Wellness Centre Pacific Lodge Nursing Home Parramatta Aged Care Plateau View Aged Care Quakers Hill Nursing Home Rockdale Nursing Home Rockhampton Mercy Care

Rosedurnate Court Parkes – Salvation Army

Rutherford Glen Aged Care
Salvation Army Aged Care Plus
Salvation Army Warringah Place
Salvation Army Woodport
Scenic Lodge Aged Care
Sister Anne Court
St Anns Nursing Home
St Catherines Aged Care
St Elizabeths Home for the Aged

St Francis Aged Care St Joseph Aged Care St Lukes Aged Care St Lukes Care Potts Point

St Marys Berkley St Marys Villa - Concord St Peters Aged Care St Sergius Aged Care St Simeon Village Starret Lodge

Summitcare Baulkham HIlls Summitcare St Mary's

Sunset Vista Aged Care Facility

SWIAA Aged Care Tea Gardens Aged Care

Tenterfield Home & Community Care

The Palms Aged Care Twilight Aged Care Gordon Twilight Horton House Hunters Hill

Uniting Aldersgate

Uniting Care Springwood Village
Uniting Hamlyn Terrace
Uniting Mayflower Westmead
Uniting Shellharbour
Uniting Wontama Aged Care

UPA Albury
UPA Ascot Gardens
UPA Bracken House - Dubbo
UPA Holbrook Village

UPA Molong

UPA Murray Vale Hostel Havington

**UPA** Orange

UPA Prunus Lodge Molong UPA Woodlands Lodge Wallsend

UPA Yeoval

Uralba Nursing Home
Villa Maria Fortitude Valley
Villawood Aged Care
Walgett Multi Purpose Service
Wallsend Aged Care Facility
Warriewood Aged Care
Warrigal Care Queanbeyan
Warrigal Care Shellcove
Waterview Aged Care
Wenonah Lodge - Gulgong
Whiddon Easton Park
Whiddon Glenfield
Whiddon Kyogle
Windward Manor

Woy Woy Community Aged Care Wyee Rd Aged Care Yallambie Village

Yallambie Village Yass Valley Aged Care Young Aged Care Facility



Quicksew secured the contract for the supply of all blinds, tracking and bedscreens for the project as a result of not only a competitive tender, but also a most thorough and professional attention to detail and presentation of their tender package.

..... Quicksew's advice and willingness to assist the Project Interior Designers regarding fabric selection and design of the bedscreens including development of numerous prototypes was invaluable."

> Carinne Watson Health Facility Planner, THIESS PTY LTD



# COMPANY PROFILE - Hospitals / Health

Quicksew has a proven reputation for the provision of soft furnishings and furniture for hospitals and health care facilities including complete fit outs and refurbishments, supplying resilient, low maintenance products that are fit for purpose, fully launderable, comply with fire regulations and create an attractive, tranquil and practical environment for staff and patient care.

Quicksew would like to be placed on your register for future projects or refurbishments. With our industry knowledge we would be most happy to price any requirements you have for your project.

### • Blinds • Bedscreens • Furniture • Tracking • Curtains • Sofas and Chairs



Project: Royal North Shore Hospital

Client: Thiess



Project: Royal North Shore Hospital

Client: Thiess



Project: Prince of Wales Neurosciences Randwick Client: Richard Crookes Constructions



Project: Medica Centre Client: Hansen Yuncken



Project: Royal Prince Alfred Client: Richard Crookes Constructions



Project: Royal Childrens Hospital

Client: Lend Lease



# COMPANY PROFILE - Hospitals / Health

### **Our Projects**

Royal North Shore Hospital

**ACT Health Supply** 

ACT Womens and Childrens Hospital

Albury Wodonga Private Hospital

Allcare Medical Centre Annerley Skin Clinic

Armidale Hospital Armidale Private Hospital

Balranald Hospital

Baringa Private Hospital

Bathurst Ambulance Station

Bathurst Base Hospital

Bawrunga GP Super Clinic

Belconnen Health Centre

Belmont Hospital Berkley Vale Private

Bicentennial Eye Hospital

Blacktown Hospital

Blacktown MRC

Bloomfield Hospital, Orange

Bloomfield Pine Lodge

Boorowa Hospital

**Bowral Hospital** 

Braidwood Hospital

Braidwood MPS Bulahdelah Hospital

Bulli Hospital & Aged Care Centre of

Excellence

Cairns Private Hospital

Calvary Health Kogarah

Calvary Private Hospital

Campbelltown Hospital Campbelltown Private Hospital

Canberra Hospital

Castlecrag Private Hospital

Concord Hospital

Coolah Hospital

Cooma Hospital

Coonamble Hospital

Cowra Hospital

Cowra Medical Centre

Dubbo Hospital

Dubbo Mental Health

Dubbo Private Hospital

**Dudley Private** 

Dunedoo Health Service

Eugowra Hospital

Fight Cancer Foundation Albury

Garvan Institute of Medical Research

Genesis Cancer Care QLD

Gilgandra Medical

Gosford Hospital

Gosford Private Hospital

Greater Southern Area Health Service

Greater Western Area Health Service

Greenslopes Private Hospital

Griffith Base Hospital

Harden District Hospital

Harden Multi Purpose Service

Health One Blayney

Healthscope

Hillcrest Rockhampton Private Hospital

Hills Private hospital

Hirondelle Private Hospital

Hornsby Ku-ring-gai Hospital

Hunter Aust Skin Cancer Clinic

Hunter New England Area Health

Hunter New England Health

Hurstville Private Hospital

IPN Darwin

IPN Gungahlin

IPN Ipswich, QLD

IPN Kingborough, TAS

IPN Kingswood

IPN Mermaid Beach, QLD

IPN Neutral Bay

IPN Nerang QLD

IPN Noble Park VIC

**IPN** Prospect

IPN Recliffe Super Clinic

James Fletcher Hospital

John Hunter Hospital

Kareena Private

Kempsey Hospital

Kinghorne Cancer Centre

Lady Davidson Private Hospital

Lawrence Hargrave Private

Lingard Private Hospital

Lismore Private Hospital

Lithgow Community Private Hospital

Lorne Community Hospital

Mackay Private Hospital

Macksville Hospital

Macquarie Hospital

Maitland Hospital

Maitland Private Hospital

Maitland Skin Cancer Clinic

Mater Hospital

Maynooth Neurology, Orange

Mclean Hospital

Missendon Medical Centre

Mosman Private Hospital Muswellbrook Hospital

Mt Wilga Private Hospital

Mudgee Hospital

Naranderra Health Service

Narrabri Hospital

National Capital Private Hospital

Nepean Hospital

Nepean Private Hospital

Northern Beaches Hospital Northpark Private Hospital Norwest Private Hospital

Nowra Oral Health Clinic

Nyngan Family and Community Centre

Oberon Hospital

Orange Aboriginal Medical Centre

Orange Hospital

Orange Medical Centre

Parkes Hospital

Peak Hill MPS

Pindara Gold Coast Private Hospital

Port Macquarie Hospital President Private Hospital

Prince of Wales Hospital

Prince of Wales Medical Research Queanbeyan Hospital

Ramsay Health

Redfern Community Health Centre

Regent Street Physiotherapy

Reliance GP Super Clinic

RNS Clinical and Acute Services

Royal Childrens Hospital Melbourne

Royal Prince Alfred

Ryde Hospital

Rylstone Hospital Sale Street Surgery

Seacliff Clinic

Shellharbour Hospital Somerset Private Hospital

Sonic Health Care

Southern Highlands Private

Springwood Hospital

St George Hospital

St Vincents Private

St Vincents Private Bathurst

St Vincents Sydney

Sutherland Hospital

Sydney Childrens Hospital

Sydney Southwest Private

The Hills Clinic

The Valley Private Hospital

Tomaree Hospital

Tottenham Health Service University of Canberra Public Hospital

University of Sydney CODCD

Victorian Rehab Centre

Waqqa Waqqa Hospital

Walgett Aboriginal Medical Centre

Walgett Multi Purpose Service Warren Medical Centre

Warringal Private Hospital

Wauchope Hospital Westmead Private Hospital

Wyong Hospital Young Hospital

Freecall 1800 065 068 Page 21 www.quicksew.com.au

















# LINDS & CURTAINS


























## **HOW IT WORKS...**

Our aim is to make your next project easier. At Quicksew we supply a great range of made-to-measure blinds at a fraction of the cost you would expect. Simply fill out our handy Measuring Sheets and email your order through - easy. No more modifying blinds to fit - your blind is custom-made to your specifications. We even have handy "How to Measure" and "How to install" information sheets available for download anytime.



OR



# **OPTIONS & COLOURS**

Just because we have streamlined the order process doesn't mean we don't offer a range of versatile options, fabrics and colours - our comprehensive selection offers the latest in stylish colours, versatile & durable fabrics and materials to ensure a quality finish.









# **OUR RANGE**

SINGLE & DOUBLE ROLLER BLINDS
PVC, BASSWOOD, CEDAR & ALUMINIUM VENETIANS
VERTICAL BLINDS

### **WHAT NOW?**

**SCAN THE CODE ON THE RIGHT** for exclusive access

to resources including measuring sheets, or Give our team a call on 1800 065 068 or Email ganderson@quicksew.com.au

Payment terms: 50% Deposit

### **EASY ORDER...**



Complete the supplied Measure Sheet



Scan and Email to: rwhite@quicksew.com.au



Receive confirmation of your order



Your Blind will be ready to pickup and install.

Scan for exclusive access



Freecall 1800 065 068 ganderson@quicksew.com.au www.quicksew.com.au





### **Roller Blinds**

With an extensive range of fabric and colour choices, roller blinds offer you a versatile solution for your window furnishing requirements.

Available in blockout, light filtering, sunscreen or a combination of both – one for day, one for night. With chain drive, linked, twin, spring assist and motorisation, roller blinds offer an affordable, practical and versatile window covering solution.



### Options:



Twin Systems




Chain Drive



Motorised



Remote control



Easy Link System



Automate Blind



Blackout System




Parts & Accessories



### **Vertical Blinds**

With an affordable price tag, privacy and light are easily controlled. The slats stack neatly open allowing maximum viewing capacity. Vertical Blinds are available in a range of slat sizes and come with the option of centre open or side bunch.



### **Venetian Blinds**

Venetian Blinds are available in cedar, basswood, timber look or aluminium with a range of slat sizes and colours.

Offering practical light regulation and privacy control they can be fully raised or the blade angle adjusted to suit.







### **Panel Glides**

Designed as a modern alternative to vertical blinds, panels move through multiple tracking channels with the use of a smooth operating wand that eliminates the need for chains and safety devices and enhances the sleek elegance of this simplistic blind. They can be opened to the left, right or centre making them the ideal covering for sliding doors and large windows. When open the panels stack neatly back behind each other. Fabric can be matched with roller or roman blinds to create a consistent decor throughout.





### **Roman Blinds**

Roman Blinds combine the simplicity of blinds with the warmth of soft furnishing fabrics. A perfect stand alone blind, or together with curtains in the same or contrasting fabric.

Roman Blinds have a classic and timeless look and are available in both blind fabrics and curtain fabrics.







### **Pleated Blinds**

Pleated Blinds combine the soft appeal of a curtain with the versatility and simplicity of a blind. Pleated Blinds almost disappear when raised and minimal light gaps help to reduce glare. Available as a twin blind they are practical for day and night use. Select a sheer fabric to enjoy the view as well as a blockout fabric for privacy at night. Available in many colours, pleated blinds can become a striking feature lifting the mood and character of any room.

Pleated Blinds present the most versatile solution for unusual shaped windows from triangles to circles, skylights and conservatories no situation is too challenging.































**Double Pinch Pleat** 



**Triple Pinch Pleat** 




**Inverted Pleat** 



**S** Wave




**Pencil Pleat** 



**Goblet Pleat** 



**Eyelet** 



**Knife Pleat** 



**Trimmings** 



**Swags &Tails** 




**Banana Tiebacks** 





**Tassel Tiebacks** 



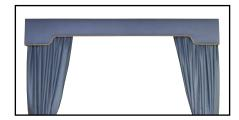
Add that creative finishing touch to any room with a custom Pelmet from Quicksew. Available in padded or bonded our range will enhance and compliment the style of any room











### Shapes

Order Code P1 Straight
Order Code P2 Shape 6

Order Code P2 Shape 1
Order Code P2 Shape 7

Order Code P2 Shape 2
Order Code P2 Shape 8

Order Code P2 Shape 3
Order Code P2 Shape 9

Order Code P2 Shape 4
Order Code P2 Shape 10











Bonded pelmet.


P1 standard piped top and base.

P2 shape 1 no piping.

P2 shape 1 approximately 60mm inset from base piping.

P2 shape 6.





# TRACKING & BEDSCREENS













### **Tracking**

Quicksew supply and install quality Tracking for commercial applications. Our range features options to suit for both style and practicality.









### **Quicksew Series 50**

The track is slim and compact yet strong and reliable. Now with the Easy Clip brackets and covers.

**Usage:** Suitable for both S-Fold and conventional Hand Drawn light to medium weight curtains in both domestic and commercial applications.

**Dimensions:** 16mm x 15mm

Bending: Can be bent at 100mm radius or continuous curve

Control: Hand operation

Colour: available in White, Platinum and Black.



### **Ouicksew Series 50 S-Wave**

Usage: Commercial & Domestic Tracking – for S-Wave &

conventional curtains **Dimensions:** 16mm x 16mm

Bending: 150mm radius bends & continuous curves

**Control:** Hand operation only **Colour:** White, Platinum or Black.

Construction: Extruded aluminium, powder coated &

electrophoresis

Brackets: Easy-clip, Ceiling & Face fix for single & double



### Quicksew Series 70 Recess Track - Standard or S-Wave

Recess Track is designed for top fixing directly into the Gyprock ceiling lining, with the edge of the Gyprock sitting on the flange of the track, so the curtain appears to fall directly out of the ceiling.

- Pre-drilled every 150mm for ease of fixing through the track.
- Small overall dimension so not visible within the room, but strong enough to handle medium to heavy curtains.
- Suitable for both conventional and S-Wave curtains.
- Bent to a tight radius of 150mm.
- Track length 6m can be butted together for longer installations.
- Suitable for Clear Wave Tape only.

Bending: Can be bent at 150mm radius





# Quicksew Series 97 Fixed & Moving Rail Hospital Track

Series 97 hospital tracking is available as either a fixed or moveable rail system. Curtain loading cartridges and an intravenous drip carrier system makes the Series 97 hospital tracking system a very versatile system ideal for public and private hospitals, nursing homes, clinics, and doctors surgeries. Made from aluminium extrusion. Thick walled construction, complemented with solid bracketing and fixing attachments makes Series 97 hospital tracking a strong system which will give years of trouble free service.

**Dimensions:** 20 x 36mm

Colour: Available in clear anodized and white powdercoated finishes.



# **Quicksew Series 98 Mini Hospital Tracking**

**Dimensions:** 20mm x 25mm

Colour: Available in clear anodized and white powdercoated

finishes.



### **HOSPITAL TRACKING ACCESSORIES**

### IV Tracking

Our versatile IV Tracking allows IV units to be moved quickly and safely on existing tracking or on our fixed IV track. Units are available fixed or with telescopic adjustment.



Cassette Complete



IV Tree Carrier



Five point IV tree - adjustable



CRP Curtain Release point

### **EZR Curtain Changing System**



EZR Insert kit Complete white joiner Bar



EZR Change Arm Kit



EZR Drilling Jig

Other: Suspension Kit CRP Curtain Release Point



### **BEDSCREENS**

Quicksew supplies Bed Screens Australia wide. We have a comprehensive range of colours and size options, complementing stylish patterns to suit any fitout.



Fire Retardant



Machine Washable



Suitable for Hospitals

### AVAILABLE SIZES:

 $2.5 \, \text{m}$ ,  $3.0 \, \text{m}$ ,  $3.5 \, \text{m}$ ,  $4.0 \, \text{m}$ ,  $4.5 \, \text{m}$ ,  $5.0 \, \text{m}$  - other sizes available on request.

antimicrobial finish and ideal for health care applications.

Our fabrics are fire retardant, easy to launder, wide width, available with an













### THE HOSPITAL COLLECTION

Furnishing textiles in hospital applications need to look beautiful but also function in tough environments. We have curated our collection in colour groups for easy specification.

### HIGH-SPEC CUBICLE SCREENS

- Antimicrobial
- Flame Retardant
- Washable in commercial laundries
- Reversible
- Wide Width
- Custom colours available

### WATERPROOF + FAUX LEATHER UPHOLSTERY

- Antimicrobial
- Cleanable
- Flame Retardant
- High abrasion





Bento Stone



Waffle Natural



Canasta White



Waffle Ice



Trellis Ash



Stream Gull



Untangled Pearl



Canasta Stone



Zed Galvanised



Interchange\* Steel




Bento Pewter



Stream Pluto





Zed Graphite



Trellis Cloudburst

<sup>\*</sup> Gradient pattern. Please note: Designs are shown railroaded & are not to scale





Stream Candle

Canasta



Circulon Buff





Interchange\* Stone



Zoot Neutral



Zed Stone



Canasta Dune



Trellis Almond



Untangled\* Mocha



Circulon Quarry



Untangled\* Pebble



Bento Natural



Trellis Nut



Bento Pumpernickel

<sup>\*</sup> Gradient pattern. Please note: Designs are shown railroaded & are not to scale

### **BEDSCREENS** - Fabrics



Stream Poise



Circulon Ocean

Canasta



Stream Bluegrass



Stream Pool

Bento

Coastal



Interchange\* Breakwater



Stream Sea Flicker



Circulon Emerald





Zoot Turquoise



Interchange\* Glass

<sup>\*</sup> Gradient pattern. Please note: Designs are shown railroaded & are not to scale





Bento Frost



Zoot Surf



\* Gradient pattern.

Please note: Designs are shown railroaded & are not to scale

Bento Foam



Canasta Undersea



Interchange\* Avalon



Stream Glaze





Stream Mint



Bento Lime Twist



Bento Olive



Canasta Monaco



Stream Khaki



Untangled\* Touch Of Lime







Bento Stone



Waffle Natural



Canasta White



Waffle Ice



Trellis Ash



Stream Gull



Untangled Pearl



Canasta Stone



Zed Galvanised




Interchange\* Steel



Bento Pewter



Stream Pluto



Zed Graphite



Trellis Cloudburst

<sup>\*</sup> Gradient pattern. Please note: Designs are shown railroaded & are not to scale

### **SHOWER CURTAINS**


### Showerguard

Showerguard is a fabric designed for shower curtains and is sold by the metre enabling the manufacture of custom sizes. Available in 2 neutral colours together with a Teflon finish, Showerguard will suit any bathroom setting.

### **Specifications**

Fabric Width: 183cm

Composition: 100% Polyester Flammability: AS/NZS 1530 pt 2




### **Taffeta Shower Curtains**

Available in 6 stylish colours.







### **Boxstripe Shower Curtains**

- Water resistant.
- Anti-bacterial.
- Available with both weighted or unweighted hems.
- Able to be custom made.
- Available in a large range of colours.



Custom Prints also available, please inquire.







Gamma Arm Chair

h 825mm H 560mm 500mm h 550mm



Marta 3/4 Uph Back Arm Chair



**Valeria Arm Chair** 

h 920mm H 590mm



**Woodtech with Arms** 

h 840mm H 530mm 450mm h 490mm



**Manuela Full Back Arm Chair** 

H 860mm H 560mm H 450mm H 480mm



Martina 3/4 Uph Back Arm Chair



**Rimini Full Arm Chair** 

☐ 935mm ☐ 470mm ☐ 485mm ☐ 430mm



**Woodtech No Arms** 



**Manuela Stackable Arm Chair** 



**Baltimore Arm Chair** 

h 880mm H 600mm h 470mm h 570mm Also available side chair & barstool



**Tania Stackable Arm Chair** 

**h** 930mm **H** 550mm



**Woodtech Stackable** 

h 840mm H 530mm h 450mm h 490mm

All furniture can be upholstered to your specified requirements







Health Arm Chair

1060mm H 460mm
460mm 480mm
Removable seat



Rosetta Arm Chair

860mm H 545mm
480mm



Horonto Compact Armchair

h 860mm H 590mm

480mm H 430mm



Horonto Armchair

h 860mm H 640mm
h 480mm H 430mm



**Capri Tub Chair**h 780mm H 700mm

h 480mm h 490mm



Victoria Upholstered Arm Chair

h 860mm H 560mm
510mm h 550mm



Victoria Exposed Arm Chair

h 860mm H 560mm

510mm 550mm



Mastello Tub Chair

730mm 650mm
460mm 460mm





Platinum Comfort 2 Armchair

905mm 580mm
520mm 600mm



All timber can be stained in your choice of stain colour.









Joshua H-601 FA h 860mm H 510mm 500mm 480mm



h 800mm H 510mm 470mm 530mm Also Available with adjustable legs



**Target Chair With Arms** h 850mm H 470mm 480mm 1 470mm



**Tulip Arm Chair** h 880mm H 550mm 450mm 540mm



Joshua H-601 F Single h 860mm H 510mm 500mm 480mm



h 800mm H 520mm Also Available with adjustable legs



h 805mm h 480mm 470mm H 580mm Also available in wide width



**Iris Armchair** h 870mm H 550mm 460mm 500mm Also available in a sidechair



**Ambassador** H 555mm 500mm 483mm



Jarrad H-6118\_F\_(b) h 940mm H 420mm 600mm



Kara (Adjustable Leg) 480mm 470mm 580mm Also available in wide width





Air Chair

1 820mm Chair 500mm

1 450mm 600mm

Suitable for indoor & outdoor use



Air XL Armchair

1 815mm Chair 570mm

1 450mm 600mm

Suitable for indoor & outdoor use



**Rotary** Heavy duty frame Optional 600 or 700 mm wide



Dolce Chair

800mm H Chair 555mm

450mm 570mm

Suitable for indoor & outdoor use



h 855-975mm h 495-615mm h 450mm h 520mm A range of base options available







**Chair Trolleys** 

### FOR A MORE COMPREHENSIVE PRODUCT RANGE

Visit our website at www.quicksew.com.au





### **Joshua Beam Seat**

Available in:

2 Seater with All Arms - Length: 1235mm 3 Seater with All Arms - Length: 1820mm 4 Seater with All Arms - Length: 2405mm

2 Seater with No Arms - Length: 1035mm 3 Seater with No Arms - Length: 1580mm 4 Seater with No Arms - Length: 2125mm

2 Seater with End Arms - Length: 1147mm 3 Seater with End Arms - Length: 1692mm 4 Seater with End Arms - Length: 2237mm







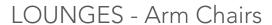








# い 山













Shelley

1010mm H 795mm
500mm 500mm



Annette Armchair

h 900mm H 770mm

500mm h 460mm







**Ava**h 880mm H 680mm

h 770mm



Bidazon Armchair

↑ 1025mm 

↑ 760mm

↑ 480mm 

↑ 540mm



Omega Tub Chair

1 720mm 490mm
490mm





Mia
1030mm H 660mm
660mm







**Sheffield**☐ 1020mm ☐ 870mm
☐ 850mm















 Atari

 Dimensions

 ☐ 730mm

 ☐ 450mm

 ☐ 530mm

 1 Seater

 ☐ 780mm

 2 Seater

 ☐ 1376mm

 2.5 Seater

 ☐ 1770mm

 3 Seater

 ☐ 1985mm











Podium				
Dimensions	h 730mm	<b>h</b> 420m	ım <b>h</b>	550mm
1 Seater	780mm	2 Seater	136	5mm
	3 Seater	1990m	m	

All furniture can be upholstered to your specified requirements

### FOR A MORE COMPREHENSIVE PRODUCT RANGE

Visit our website at www.quicksew.com.au









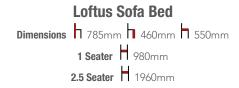


















**Single Sofa Bed Lounge** 

All timber can be stained in your choice of stain colour.

All furniture can be upholstered to your specified requirements







### Statesman Dimensions 750mm 440mm 815mm (overall) 1 Seater H 820mm 2 Seater H 1400mm 3 Seater H 2220mm





	•
	h 1070mm H 790mm h 840mm
	1070mm 1500mm 840mm
	1070mm 1750mm 840mm
3 Seater	1070mm H 2000mm H 840mm





	H 820mm H 1000mm H 940mm (chair)
	H 820mm H 1440mm H 940mm (chair)
	820mm 1780mm 940mm (chair)
	820mm 2040mm 940mm (chair)
3.5 Seater	820mm 2340mm 940mm (chair)

**Studio** 





Carlton			
1 Seater	900mm	900mm	900mm
2 Seater	900mm	1500mm	900mm
2.5 Seater	7900mm	1850mm	900mm
3 Seater	7 900mm	2100mm	900mm
3.5 Seater	900mm	2400mm	900mm

Dimensions	1 730mm         1 450mm         1 530mm
	820mm <b>2 Seater</b> 1395mm
2.5 Seater	1770mm <b>3 Seater</b> 1985mm

### All furniture can be upholstered to your specified requirements





### **Katrina**

1 Seater	900mm H 920mm 920mm
2 Seater	☐ 900mm ☐ 1520mm ☐ 920mm
2.5 Seater	H 900mm H 1860mm
3 Seater	h 900mm
3.5 Seater	H 900mm H 2420mm H 920mm



### 







### **Conrad**

			•
	980mm		
	980mm		
	980mm		
3 Seater	980mm	2050mm	1000mm

### Lexington

1 Seater	850mm	960mm	950mm
	850mm		
	850mm		
3 Seater	850mm	2160mm	950mm
3.5 Seater	850mm	2460mm	950mm









### Millennium

1 Seater	830mm H 940mm
2 Seater	H 830mm H 1540mm H 910mm
2.5 Seater	H 830mm H 1880mm H 910mm
3 Seater	830mm H 2140mm
3.5 Seater	h 830mm H 2440mm

### **Burlington**

Ottoman	550mm 650mm 650mm
1 Seater	920mm H 850mm 1030mm
2 Seater	920mm H 1650mm 1030mm
2.5 Seater	☐ 920mm ☐ 1900mm ☐ 1030mm
3 Seater	H 920mm H 2150mm H 1030mm

### FOR A MORE COMPREHENSIVE PRODUCT RANGE

Visit our website at www.quicksew.com.au

All furniture can be upholstered to your specified requirements





**Café Round**Available in:
Height 450mm Seat Ø 450mm
Height 500mm Seat Ø 500mm



Café Square
Available in:
Height 450mm Depth 450mm
Height 500mm Depth 500mm



Café Rectangular
Height 450mm length 980mm
Depth 450mm
(Also available in 1480mm length)



1000 Ø Ottoman



1/4 Arch Ottoman



### FOR A MORE COMPREHENSIVE PRODUCT RANGE

Visit our website at www.quicksew.com.au



### LOUNGES - Benches / Ottomans



**Modena Ottoman Square** Height 420mm length 650mm Depth 650mm



Modena Ottoman Rectangular
Height 420mm length 1100mm
Depth 650mm
(Also available in 1600 & 2100mm lengths)



Marco Ottoman

Height 450mm Depth 480mm

Available in Square & in Lengths 960mm

& 1500mm



Podium Ottoman

Height 410mm Depth 650mm

Available in Square & in

Lengths 1600mm & 2100mm



**Stein Ottoman**Height 430mm Sides 330mm



**Round Nesting Ottomans** 



**Hat** Height 420mm Seat Ø 600mm



**Leaf Break Out Seating**Optional low or high backs
Available in all local materials



Island 2400 x 1400 Height 850mm Width 2400mm Depth 1400mm



Konnect 1s Height 760mm Width 660mm Depth 660mm



**Oval Ottoman**Height 440mm length 1800mm
Depth 600mm

### LOUNGES - Benches / Ottomans



**Half Moon Ottoman**Height 455mm length 1000mm
Depth 500mm



**Leaf Ottoman**Height 455mm length 1000mm
Depth 500mm



**Cuba**Height 380mm length 1000mm
Depth 1000mm



**Galaxy** Height 420mm length 1600mm Depth 500mm



**Eco Daybed**Ø 1200mm
Height 720mm



**Pod Ottoman**Ø 1200mm
Height 320mm



**Milan** Height 420mm length 1100mm Depth 700mm



**Shadow Ottoman**Height 320mm length 1400mm
Depth 650mm



Sofabed Ottoman

Height 420mm Depth 760mm
Available in
Single: 1380mm width
Double: 1800mm width



**Jigsaw Ottoman** 



**Band Ottoman** 

### FOR A MORE COMPREHENSIVE PRODUCT RANGE

Visit our website at www.quicksew.com.au









**Custom Banquette Seating** 



**Circular Banquette**Ø 1800mm
Height 900mm Seat Height 420mm



**Blitz Modular** 

All furniture can be upholstered to your specified requirements

## BARIATRIC MEDICAL



### MEDICAL/BARIATRIC CHAIRS



Epping Lift Chair

1020mm 520mm
Available in recliner only or lift recliner



Ainsley Power Lifter

h 1110mm H 940mm
b 520mm 10000mm







Bathurst

1060mm Chair 830mm
500mm 550mm

Also Available 2 Seater lounge



Statesman Armchair
h 800mm H 750mm
h 500mm H 560mm



Podium Armchair
h 800mm H 750mm
h 500mm h 560mm



Genesis Armchair

† 780mm † 570mm

† 500mm † 550mm



Turin Maxi Armchair
h 800mm H 750mm
h 500mm h 560mm



### MEDICAL/BARIATRIC CHAIRS



**Hunter Wide Chair** 

470-610mm 460mm
Available in seat widths of 500mm,
550mm, 600mm & 650mm



**Euro Chair** 

H 490mm H 430-580mm H 490-550mm



**Alfred Z-Frame** 



Alfred U-Frame



**Rotary** 

h 800mm h 480mm h 480mm Available in widths of 600mm, & 700mm



**Kara Chair** 

↑ 800mm ↑ 475mm ↑ 640mm Available in widths of 600mm, & 720mm

Other options include: adjustable legs



**Vincent Low Back** 

H 540mm H 420-595mm H 515mm

Adjustable legs, with or without castors, any fabric, high, medium or low back



**Vincent Medium Back** 

Adjustable legs, with or without castors, any fabric, high, medium or low back



### **Vincent High Back**

730mm 540mm 420-595mm 515mm

Adjustable legs, with or without castors, any fabric, high, medium or low back

### FOR A MORE COMPREHENSIVE PRODUCT RANGE

Visit our website at www.guicksew.com.au



### **Barkley Range**



### **Metro Range**















### **Huntingdale Collection**

### **Linear Collection**





### **Laminate Collection**







### **Wattle Bed**

The Wattle Bed is an optimal bed solution for nursing care

environments. Designed around principles of comfort and safety, the bed has many additional features including the benefits of a high/low function that reduces the risk of falls and minimises the needs of restraints. The Wattle Bed is a stylish, practical and long-term solution which offers safety, stability and longevity for the client.



### **Features**

- Electric high/low functions
- Electric backrest and kneebend
- Vertical lift action
- Central locking castors
- In built 200mm length extension
- Battery back up

- Removable head and foot boards
- 125mm braking castors
- Minimum height 310mm
- Maximum height 755mm
- Safe working load 180kg

### **EN9000 Endless Bed**

The EN9000 series bed is a the first ever universal bed that suits low care, high care and bariatric care. Plus, this innovative three-in-one bed it has a low height of 100mm and no towers! From care of frail elderly or dementia patients, through to acute and bariatric settings, the patent pending Australian made EN9000 Endless Bed has you covered. One bed, endless possibilities!



Unique dual Safe Working Load of 200kg or 300kg




Low height of 100 and high height of 725mm



Universal solution for Low, High & Bariatric care



Chair position at the push of a button



### Floor Beds

With a Super Low Height of 110mm & easy folding for transport - (Fits through narrow doorways) the Floor Bed provides great support and versatility.

- Auto-retractive Backrest for reduced pressure on Lumbar region.
- Electronic push button controls for ease of operation, includes Auto Contour.
- Trendelenburg & reverse Trendelenburg 16 degrees.
- Functions enable Recliner position for comfort.
- Back & Knee section actuators with Safety Spline.
- Stainless Steel & Nylon glide surfaces for smooth operation.
- Large 125mm castors for reduced rolling resistance.
- Quiet operation No Chains.
- Addresses OH&S risks.
- Smooth Powder Coated surfaces for Infection Control & ease of cleaning.
- 200kg Safe Working Load.
- Optional SHP & I.V. Pole Sockets.
- Designed to AS/NZS 3200.2.38 1997
- Australian Made & Owned





### BEDROOM - Accessories & Mattresses

### **Over Bed Tables**

Lightweight mobile table with adjustable height Suitable to use over the bed or chair. Ideal to use while eating and for other household activities.

- Spring loaded mechanism is quick and easy to operate, making it ideal for multiple clients, and multiple activity use
- Soft raised lip edge helps prevent items from slipping off table top
- Wide base for greater stability
- U shape base enables the table to be positioned closer to the chair and the user
- Fitted with four swivel castors, two of which are locking
- Disassembles for storage and transportation
- Powder coated steel frame



### **Mattresses**

### **Features**

- Size: 1960 x 880 x 150mm
- Adaptive cubic system that contours to the body shape
- Provides pressure reduction and patient comfort
- Side zone reinforcement
- Mattress does not require turning
- Ultrasonically welded seams

- 2 way stretch cover
- Waterproof cover
- Fire retardant cover
- Maximum user weight 170kg
- Custom sizes are available
- Medium Risk Pressure Care Rating



FOR A MORE COMPREHENSIVE PRODUCT RANGE

Visit our website at www.quicksew.com.au





**Cove Bedside Table** 



**Cove Chest of Drawers** 



**Empire Bedside** 



Sapphire Bedside



**Kensington Bedside Table** 



**Kensington Dresser** 1555w x 425d x 820h (mm)



**Linear Bedside Table** 



**Linear Lowboy** 



**Linear Chest** 

All furniture can be manufactured to your specified requirements

All timber can be stained in your choice of stain colour.



### Huntingdale

3 or 4 drawer available (With or without breakfast tray) Options include; Breakfast tray & locks.







### **Laminate Range**



Slimmed Elegance 3 Drawer
H: 685 D: 460 W: 480



Slimmed Hutch 3 Drawer
H: 950 D: 450 W: 460



**Flow 3 Drawer** H: 730 D: 450 W: 460



**Edge 4 Drawer** H: 815 D: 450 W: 460



**Aperture 2 Drawer** H: 755 D: 450 W: 460




**3 Drawer Bedside with hutch**Available in 3 or 4 drawers

All Bedsides available in 3 or 4 drawers

All furniture can be manufactured to your specified requirements











### Microfibre Quilt

Microfibre fill quilt with 220 Thread Count Micro –Loft Cover. 350 gsm fill.

### Sizes:

 $\begin{array}{lll} \text{Single} & 140 \times 210 \text{cm} \\ \text{King Single} & 160 \times 210 \text{cm} \\ \text{Queen} & 210 \times 210 \text{cm} \\ \text{King} & 240 \times 210 \text{cm}. \end{array}$ 



### **Quilted Mattress Protector with Corner Straps**

100% Microfibre Fabric Cover. Minimal shrinkage involved which will keep your protector in shape on the Mattress.

### Sizes:

 Single
 90 x 190cm

 Double
 137 x 190cm

 Queen
 152 x 203cm

 King
 182 x 203cm

 King Single
 104 x 203cm



### **Fitted Quilted Mattress Protector**

100% Microfibre Fabric Cover. Minimal shrinkage involved which will keep your protector in shape on the Mattress.

### Sizes:

 Single
 90 x 190cm

 Double
 137 x 190cm

 Queen
 152 x 203cm

 King
 182 x 203cm

 King Single
 104 x 203cm



### **Quilted Pillow Protectors**

100 gsm , Microfibre Fabric Cover with Zip Closure

### Sizes:

Standard  $46 \times 72 \text{cm}$ King Size  $52 \times 92 \text{cm}$ 



### **Non Woven Pillow Protectors**

With Zip Closure - Pack of 2

Sizes:

 $\begin{array}{ccc} \text{Standard} & \text{46 x 72cm} \\ \text{King Size} & \text{52 x 92cm} \end{array}$ 





### LINEN - Blankets & Comforters

### Fire Retardant 100% Polyester Blanket - Single

Fire retardant tested to meet A\$2755.1-1985

340gsm. Dries quicker than traditional Celloweave Blankets Can be used as a Bed Covering / Counterpane or Blanket

Colour: Mushroom

### Sizes:

180 x 230cm



### Polar Fleece 100% Polyester Blankets

Our Polar Fleece Blankets are Pill Resistant, Quick Drying and are Hemmed on all four sides. They are available in Colours of Beige and Charcoal.

Sizes:

 Single
 190 x 250cm

 Queen
 245 x 250cm

 King
 275 x 250cm



### Cello weave 100% White Cotton Hospital Blanket Single

100% Cotton Cello weave Blanket Hemmed two sides and Selvedge two sides.

Sizes:

180 x 230cm



### Waffle Weave 100% Cotton Blankets—Single

Ideal as a Bedcovering / Counterpane or Blanket. Hemmed four sides Available in White, Latte or Charcoal

Sizes:

Single / King Single 195 x 260cm



### Microfibre Cover Box End Quilt

250gsm polyester fill, with a gorgeous microfiber fabric cover. 20x20cm cassette stitched, with a 35cm wall, and binding edge. Available in White, Mushroom & Grey

Sizes:

 Single
 95 x 196 x 45cm

 Queen
 154 x 205 x 45cm

 King
 184 x 205 x 35cm





### Fire Retardant Waterpoof Polyurethane Pillow

Sick of the old style noisy vinyl waterproof pillow? Try our Waterproof Pillow. Covered with Polyurethane Fabric, it is less noisy and can aid in a much more comfortable sleep than the traditional vinyl / plastic waterproof pillow. Wipe down with mild detergent only. Pillow has stitched seams to help with breathability. The pillow meets the Flammability requirements of EN ISO 12952-1:2010



### Waterproof MVP Pillow with Heat Sealed Seams

The Waterproof MVP Pillow is covered with quality Carflex Fabric, it is Moisture Vapour Permeable and 2 Way Stretch. Pillow has heat sealed seams and an Ajustable Sealed Valve. Wipe down with mild detergent only.

**Sizes:** 45 x 70cm



### Micro-Loft Fill—Luxury Feel Pillows

Our Luxury Micro-Loft Pillows are made of 80% 0.9 denier & 20% 0.3 denier fill and has double piped edging on the cover.

Sizes:

Fill: 800gm 45 x70cm Fill: 1000gm 45 x 70cm Fill: 1550gm 50 x 90cm



### **Elasticised Polyester Fill Pillow Range**

Our polyester fill pillow range is made from a polyester siliconised hollow fibre fill and has piped edging around the cover.

Sizes:

Fill: 500gm 45 x 70cm Fill: 600gm 45 x 70cm Fill: 700gm 45 x 70cm Fill: 850gm 65 x 65cm



### **Budget Pillow with Spun Bonded Cover**

For the budget conscious we have a 500gsm polyester siliconised hollow fibre fill with a non-woven cover. Standard edge stitching.

Sizes:

Fill: 500gm 45 x 70cm



### **Pearl Carded Cotton**

500gsm Bath Towel Collection - White

Face Washer 33 x 35cm Weight: 56gms
Hand Towel 41 x 66cm Weight: 130gms
Bath Mat 51 x 71cm Weight: 245gms
Bath Towel 70 x 140cm Weight: 490gms
Hospital Towel 60 x 120cm Weight: 450gsm



### **Striped Pool Towels**

100% Carded Cotton Striped Terry Towelling Pool Towel. Vat Dyed and Chlorine Resistant. Ideal for the Pool. Also a great idea for separating therapy towelling from everyday linen.

Turquoise & White  $70 \times 150 \text{cm}$  Weight: 495gms Blue and White  $70 \times 150 \text{cm}$  Weight: 495gms Beige and White  $70 \times 150 \text{cm}$  Weight: 495gms Pinstripe Blue White  $76 \times 177 \text{cm}$  Weight: 566gms



# TABLES & OCCASIONAL















**Clover Leaf Table** 

Depth: 1200mm Width: 1200mm



### **Tapered Leg Dining Table**

Available in square or round: 750 x 750, 900 x 900, 1000 x 1000 & 1200 x 1200 (mm) With or without wheelchair cutout



### **Empire Dining Table**

Available in square or round: 750 x 750, 900 x 900, 1000 x 1000 & 1200 x 1200 (mm) With or without wheelchair cutout



### **Astra Dining Table**

Available in a variety of sizes Laminate top/metal legs Colours from standard range



### **Sapphire Dining Table**

Available in square or round: 750 x 750, 900 x 900, 1000 x 1000 & 1200 x 1200 (mm) With or without wheelchair cutout



### **Kensington Dining Table**

Available in square or round:  $750 \times 750$ ,  $900 \times 900$ ,  $1000 \times 1000$  &  $1200 \times 1200$  (mm) With or without wheelchair cutout



### **Sapphire Side Table**

Available in 450, 500 & 600mm square or round and Heights of 500 or 600mm - Custom sizes available



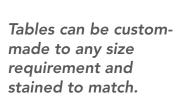
### Sabi Coffee Table

Single ring Height: 600mm Top Ø: 900mm Base Ø: 850mm



### Sabi Lamp Table

Twin ring Height: 570mm Top Ø: 550mm





**524 Lamp Table** 

Height: 550mm Top Ø: 600mm



**Manhattan Lamp Table** 

Height: 560mm Top Ø: 550mm





**Cross Base Coffee Table Round**Available in 450, 500 & 600mm and Heights of 500 or 600mm - Custom

sizes available



Cross Base Coffee Table

Available in 450, 500 & 600mm and Heights of 500 or 600mm - Custom sizes available



Empire Coffee Table

Available in 450, 500 & 600mm and

Heights of 500 or 600mm - Custom

sizes available



**All Purpose Coffee Table**Available in a variety of sizes



Sapphire Coffee Table

Available in 450, 500 & 600mm and

Heights of 500 or 600mm - Custom

sizes available



Montana Rectangular Coffee Table

Height: 440mm Depth: 600mm

Width: 1200mm



Montana Round Coffee Table
Height: 440mm Top Ø: 1000mm



Montana Square Lamp Table
Height: 600mm Depth: 500mm
Width: 500mm



Montana Round Lamp Table
Height: 570mm Top Ø: 500mm



Height: 650mm Available in: Top Ø: 500mm ,Top Ø: 600mm in 550mm & 650mm High



Kensington Coffee Table

Available in 450, 500 & 600mm and

Heights of 500 or 600mm - Custom

sizes available



Tapered Leg Coffee Table

Available with or without shelf

1200 x 600 x 650mm high

1200 x 600 x 550mm high

1200 x 600 x 650mm high

Oval 1200 x 600 x 650mm high

Oval 900 x 600x 550mm high





**25 Dia top**Laminate top/metal legs
Colours from standard range



**Modular Table**Laminate top/metal legs
Colours from standard range



**5 Star 1200D Activity Table**Laminate top/metal legs
Colours from standard range



MoOD 75 x 75 Corner
Laminate top/metal legs
Colours from standard range



MOD 15 75 HC
Laminate top/metal legs
Colours from standard range



**Trapezium Table**Laminate top/metal legs
Colours from standard range



**Deluxe Folding Table**Laminate top/metal legs
Colours from standard range



**ALL 15 DF**Laminate top/metal legs
Colours from standard range



**FLI 15 DF Table**Laminate top/metal legs
Colours from standard range



FLI 18 8025



**Mag Trolley** 



**Table Trolleys** 

### FOR A MORE COMPREHENSIVE PRODUCT RANGE

Visit our website at www.quicksew.com.au





**Slimmed Buffet** 



**Granville**Available in 3, 4 or 5 door



**Cara 3 Door Buffet** 



2 Door - H: 2000 D: 320 W: 900 3 Door - H: 2000 D: 320 W: 1500



Sapphire Buffet



**Empire 2 Drawer Hall Table** 



**Half Moon Console Table**Width: 1380mm Depth: 410mm
Height: 860mm



**Sabi Console Table**Height: 800mm Depth: 460mm
Width: 1300mm

### FOR A MORE COMPREHENSIVE PRODUCT RANGE

Visit our website at www.quicksew.com.au







Hunter Hall Table



**Kensington Hall Table** 



Hall Console with Drawers
Height: 800mm Depth: 450mm
Width: 1200mm



**Hall Console**Height: 800mm Depth: 450mm
Width: 1200mm

### **STAIN COLOURS**



Vic Ash



Tas Oak



**Old English Oak** 



**American Oak** 

# 











### **ACOUSTIC SOLUTIONS**

Natural light, oversized windows, high ceilings, glass boxes, open plan spaces are all aesthetically pleasing design choices loved by modern architects and interior designers. However, these beautiful spaces often present acoustic challenges, as noise reverberates, echoes and amplifies off these hard surfaces.

Noise can be unwanted sound and we are besieged with accidental and unpleasant sounds on a daily basis. Considering this, sound that is not managed, is interfering with complex task performance, speech intelligibility, behaviour, and is a potential stress inducer. This is therefore contradicting the experiences we want people to have, whether it be in the work place, relaxing in a hotel, recovering in hospital or enjoying your later years in an aged care facility.

With the aim to tackle the reflected sound within these commercial space, Quicksew offer a variety of solutions, for a harmonious balance of acoustics and aesthetics. Our Acoustic Art & Pin plus our transparent, opaque and light reduction draperies all have impressive NRC (noise reduction coefficient) ratings and are flame retardant to Australian/New Zealand standards. Our transparent range of Hush Acoustics Sheer Drapery are suitable for any space where the sound of the room, as well as lighting design are the focus.



Our Light Reduction / Opaque Acoustic Drapery Fabric is available as a plain option or printed with the iconic Quicksew print range on offer. The designs and colour choices are endless and would suit any interior space.

Quicksew Acoustic Art and Pin are additional innovative noise reduction systems that are complemented by the Quicksew print range, plus an extensive Image Library to choose from. Our Acoustic Art and Pin withstands the test of ISO/AS standards and the acoustic fill medium made from recycled PET plastic.

### Light Reduction / Opaque Drapery Fabric

Our range of Light Reduction / Opaque Drapery Fabric offers an array of print designs and plain colour options to satisfy the most exacting demands in aesthetics and functionality.

These fabrics offer the look and feel of soft drape, whilst their technology offers functionality as both light reduction and acoustic control, delivering an outstanding Noise Reduction Coefficient between 0.58 and 0.71.

These fabrics are printable in any of our iconic print collections or can be used as stand alone additions, adding neutral, discreet undertones to your interior space.

www.quicksew.com.au Page 82 Freecall 1800 065 068



### Sheer Drapery Fabric

You'll hardly believe the difference a lightweight acoustic sheer will make to the reverberation and echo within office areas, conference rooms, restaurants, hotel lobbies and multi-functional halls.

Our Hush Sheer Drapery Fabric; Soundcheck, Wavelength and Frequency absorb sound and improve understandability. They are semi-transparent, flame retardant (Trevira CS), wide width, durable and have noise reduction coefficient results between 0.58 and 0.62 – a combination previously unavailable for modern architecture.

Soundcheck, Wavelength and Frequency are woven with a ribbon shaped Trevira CS yarn. This modified polyester yarn filament is the key to their sound absorption, managing the flow of sound waves passing through at a particular rate. As sound passes through the fabric repeatedly, it bounces off a reflective surface changing the tone, becoming muffled.

This results in the sound losing some of its energy and therefore reduces sound levels. Soundcheck comes in five colourways – White, Sand, Pumice, Stone and Charcoal.

Frequency and Wavelength come in two colourways each – White and Pumice.





### **HUSH ACOUSTICS**

Name	Soundcheck	Frequency	Wavelength	
Usage	Acoustic Sheer Drapery	Acoustic Sheer Drapery	Acoustic Sheer Drapery	
Width	330cm approx.	330cm approx.	330cm approx.	
Pattern Repeat	n/a	v – 18cm approx., h – n/a	v – 64.5cm, h – 15cm approx.	
Composition	Trevira CS / Polyester	Trevira CS / Polyester	Trevira CS / Polyester	
Flammability	AS/NZS 1530 pt 2	AS/NZS 1530 pt 2	AS/NZS 1530 pt 2	
NRC Rating	0.59	0.58	0.60	
Colours Available	5	2	2	
Link	materialised.com /products/soundcheck	materialised.com /products/frequency	materialised.com /products/wavelength	
Installation Instructions	For optimum acoustic benefit, we recommend the curtain track be positioned 15 to 20cm from the window or wall, with a minimum 2:1 fullness ratio using a S-Fold style of heading.			
Fabric Care	<b>Mat 6.</b> Warm Wash. DO NOT TUMBLE DRY. Drip dry in shade. Do not bleach. Cool iron. Dry clean <b>②</b> 30. Possible shrinkage 3%. Important: Do not wash or dry with any other articles.			

### Acoustic Results – Sound Absorption Rates

To quantify our fabrics as commercial acoustic solutions, each is tested and awarded an NRC (Noise Reduction Coefficient) rating. The NRC relates to the absorption effectiveness of the material, and is calculated by averaging how absorptive a material is at 4 different frequencies: 250hz, 500hz, 1000hz and 2000hz. Taking this average number, it is then applied it to the NRC scale of 0 to 1. A perfectly sound absorptive material achieves a 1, whereas a 0 indicates no absorption.

With the fabric positioned approximately 15 to 20cm from the window or wall, researchers found that it could absorb up to five times as much sound as a typical lightweight fabric. At low frequencies, around 200hz, it absorbed no more than about a fifth of the incidental sound energy. However, at frequencies of about 500hz (human ears have a maximum sensitivity between about 3000-4000hz), the fabric absorbed about three quarters of the incidental sound energy.

Frequency Hz	Soundcheck	Frequency	Wavelength	
250	0.23	0.25	0.30	
500	0.75	0.72	0.79	
<b>1000</b> 0.75		0.69	0.60	
<b>2000</b> 0.62		0.64	0.66	
Mean Result	0.59 NRC	0.58 NRC	0.60 NRC	

www.quicksew.com.au Page 84 Freecall 1800 065 068



### **HUSH ACOUSTICS**

Name	Cameron	In The Dark Black	White Knight	Nightline	Shimmer	Midnight
Usage	Wide Width Light Reduction Drapery	Acoustic Drapery	Light Reduction Drapery, Acoustic Properties	Light Reduction Drapery, Acoustic Properties	Light Reduction Drapery, Acoustic Properties	Light Reduction Drapery, Acoustic Properties
Width	280cm approx.	150cm approx.	152cm approx.	148cm approx.	150cm approx.	147cm approx.
Pattern Repeat	n/a	n/a	Depends on print	Depends on print	Depends on print	Depends on print
Composi- tion	Polyester	FR Polyester	Polyester	Polyester	Polyester	Polyester
Flamma- bility	AS/NZS 1530 pt 2	AS/NZS 1530 pt 2 & 3	AS/NZS 1530 pt 2 & 3	AS/NZS 1530 pt 2 & 3	AS/NZS 1530 pt 2 & 3	AS/NZS 1530 pt 2 & 3
NRC Rating	0.71	0.62	0.59	0.68	0.71	0.58
Colours Available	3	1	1	1	1	1
Link	materialised.com/ products/cameron	materialised.com/ products/in-the- dark	materialised.com/ products/white- knight	materialised. com/products/ nightline	materialised. com/products/ shimmer	materialised. com/products/ midnight
Print Compatible	No	No	Yes	Yes	Yes	Yes
Fabric Care	Mat 4. Warm Wash. Tumble dry at moderate temperature, ramping down to cool. Moderate iron.  Dry clean ② 30. Possible shrinkage 3%. Important: Do not wash or dry with any other articles.					

### Acoustic Results – Sound Absorption Rates

To quantify our fabrics as commercial acoustic solutions, each is tested and awarded an NRC (Noise Reduction Coefficient) rating. The NRC relates to the absorption effectiveness of the material, and is calculated by averaging how absorptive a material is at 4 different frequencies: 250hz, 500hz, 1000hz and 2000hz. Taking this average number, it is then applied it to the NRC scale of 0 to 1. A perfectly sound absorptive material achieves a 1, whereas a 0 indicates no absorption.

With the fabric positioned approximately 15 to 20cm from the window or wall, researchers found that it could absorb up to five times as much sound as a typical lightweight fabric. At low frequencies, around 200hz, it absorbed no more than about a fifth of the incidental sound energy. However, at frequencies of about 500hz (human ears have a maximum sensitivity between about 3000-4000hz), the fabric absorbed about three quarters of the incidental sound energy.

Frequency Hz	Cameron	Shimmer	Nightline	White Knight	Midnight	In The Dark
250	0.52	0.48	0.43	0.49	0.42	0.40
500	0.95	0.96	0.93	0.82	0.82	0.89
1000	0.74	0.75	0.71	0.53	0.56	0.63
2000	0.64	0.65	0.63	0.52	0.54	0.58
Mean Result	0.71 NRC	0.71 NRC	0.68 NRC	0.59 NRC	0.58 NRC	0.62 NRC

www.quicksew.com.au Page 85 Freecall 1800 065 068

### **ACOUSTIC ART & PIN**

### **Artworks**

Quicksew Acoustic Art delivers an effective, affordable and adjustable acoustic solution – perfect for any area where noise negatively effects the soundscape - while adding a visual dimension to the space.

Acoustic Pin offers the same acoustic and aesthetic benefits as Acoustic Art, with the added benefit of a slimmer profile – perfect for work space pin boards.


Both Acoustic Art and Acoustic Pin are supplied, fully assembled and ready to hang – just like normal art/pin boards. We understand that every space is unique, therefore our custom design options allow for an almost unlimited choice of design and colour, or you may choose to use your own images.

### What are the benefits of Acoustic Art and Pin?

All Acoustic Art and Acoustic Pin systems are designed to securely hold fabric without the use of adhesives, nails, tacks or tape. This allows you to recycle the framework while changing the fabric 'skin' if it is damaged or a change of decoration is required. The system allows for the precise matching of both patterns and repeat at all seam locations if using multiple panels.

### How does it work?

Each panel is constructed with a robust PVC tracking system that contains an acoustic polyester infill, which is the sound absorber. The sound waves pass through the outer skin of fabric, through to the infill where the sound energy is absorbed. Each of our panels are faced with Corfu, a flame retardant fabric that has a modified weave, allowing air to freely pass through it. This fabric passes the acoustic 'blow test' successfully whilst maintaining printed colour beautifully.





### **ACOUSTIC ART & PIN**

Product	Acoustic Art Infill	Acoustic Pin Infill		
Infill	100% recyclable polyester fibre and thermally bonded. See special note below.	100% recyclable polyester fibre and thermally bonded. See special note below.		
Infill Thickness	24mm	12mm		
Infill Weight	2300gsm	2400gsm		
NRC Rating	0.85	0.45		
Track Profile	Extruded Polyester. 50mm square panel cap end.	Extruded Polyester. 25mm square panel cap end.		
Textile	Corfu – Polyester base cloth, printable with Materialised Image library or custom designs	Corfu – Polyester base cloth, printable with Materialised Image library or custom designs		
Flammability	AS/NZ 1530 pt 3	AS/NZ 1530 pt 3		
Sizes Available	Available in a range of standard sizes or can be customised. All Acoustic Art is made to order.  Available in a range of standard sizes or can be customised. All Acoustic Pin is made to order.			
Care Instructions	Gently vacuum regularly with appropriate attachment. If the Art/Pin is subject to spillage, it should be blotted up immediately. Keep blotting until spillage is removed. Warm soapy water or upholstery shampoo can be used for any marks or stains. Pre-test all solutions of a hidden area. Always rinse with clean water and blot dry to finish. If in any doubt, contact a cleaning specialist.			

### Special note regarding Polyester Acoustic Infill

- Non toxic, non allergenic and non irritant.
- No chemicals or resin binders are used in manufacture.
- It's odourless and contains no harmful volatile organic compounds (VOC).
- No waste is generated in manufacture.
- No water or ozone-depleting gases are used in manufacture.
- No chlorides are present in the product.
- Suitable for use in Green Star™ projects.

### **Fire Testing**

- NCC Specification C1 .10-4 Fire Hazard Properties.
- ISO 9705 Fire Test Full scale room test for surface products.
- Group Number: Group 1
- Smoke Growth rate: Less than 100
- NCC Classification: Group 1

### Acoustic Results – Sound Absorption Rates

Similar to our Hush Acoustics range, the acoustic fabric and acoustic infill are awarded an NRC (Noise Reduction Coefficient) rating. The NRC relates to the absorption effectiveness of the material, and is calculated by averaging how absorptive a material is at different frequencies. The average is applied to the NRC scale of 0 to 1. A number 1 result is perfectly absorptive material, whereas a 0 indicates no absorption.

Frequency Hz	Acoustic Art Polyester Infill – 24mm	SAcoustic Pin Polyester Infill – 12mm
125	0.05	0.05
250	0.20	0.10
500	0.55	0.30
1000	0.85	0.65
2000	0.95	0.90
4000	0.95	0.45
Mean Result	0.85 NRC	0.62 NRC



















### Air Chair











- Stackable up to 4 high Suitable for indoor and outdoor commercial use Made of UV stabilised polypropylene reinforced with glass fibre Dimensions: 500W x 600D x 820H x 450 Seat Height

- Unit Weight: 3.7kg SWL: 150kg Supplied assembled
- Supplied assembled
  Weather resistant, UV Stabilised, Glass fibre reinforced
  Stocked In: Anthracite, Black, White, Red, Orange, Green, Taupe, Mango
  Replaceable feet
  CATAS Tested
  Matching Products: Air XL Armchair, Air Barstool
  Made in Europe

### Air XL Armchair











- Stackable up to 4 high
  Suitable for indoor and outdoor commercial use
  Made of UV stabilised polypropylene reinforced with glass fibre
  Dimensions: 570W x 600D x 815H x 450 Seat Height
  Arm Height: 680H
  Unit Weight: 3.8kg, SWL: 150kg
  Supplied assembled
  Weather resistant, UV Stabilised, Glass fibre reinforced
  Stocked In: Anthracite, Black, White, Red, Orange, Green, Taupe, Mango
  Replaceable feet
  CATAS Tested
  Matchine Products: Air Chair. Air Barstool

- Matching Products: Air Chair, Air Barstool Made in Europe

### Ares Chair









- Stackable Suitable for indoor and outdoor commercial use
- Journal of the Indoor and Outdoor Commercial use Made of UV stabilised polypropylene reinforced with glass fibre Dimensions: 475W x 580D x 830H x 450 Seat Height Unit Weight: 4.5kg, SWL: 150kg Supplied assembled Weather resistant, UV Stabilised, Glass fibre reinforced Stocked In: Anthracite, Black, White, Chocolate, Taupe Replaceable feet

- Matching Products: Artemis Armchair, Ares Barstool Made in Europe

### Artemis Armchair









- Suitable for indoor and outdoor commercial use
- Suitable for indoor and outdoor commercial use Made of UV stabilised polypropylene reinforced with glass fibre Dimensions: 565W x 580D x 830H x 450 Seat Height Arm Height: 675H Unit Weight: 5Kg, SWL: 150kg Supplied assembled Weather resistant, UV Stabilised, Glass fibre reinforced Stocked In: Anthracite, Black, White, Chocolate, Taupe Replaceable feet CATAS Tested Matching Products: Ares Chair Ares Barstool

- Matching Products: Ares Chair, Ares Barstool Made in Europe

### Artemis XL Armchair











- Suitable for indoor and outdoor commercial use

- Suitable for indoor and outdoor commercial use Made of UV stabilised polypropylene reinforced with glass fibre Dimensions: 710W x 760D x 890H x 380 Seat Height Unit Weight: 10kg, SWL: 150kg Supplied assembled Supplied assembled Weather resistant, UV Stabilised, Glass fibre reinforced Stocked In: Anthracite, Black, White, Sliver Grey, Taupe Optional cushions available in Beige, Grey & White only 50mm thick cushion covered with polyster fabric & finished with piping CATAS Tested Matchine Products: Ares Chair, Ares Barstool
- Matching Products: Ares Chair, Ares Barstool Made in Europe





### Avoca Chair







- Stackable
  Suitable for indoor commercial use only
  Seat: 10mm Basswood veneer bentwood shell with lacquer finish
  Frame: Heavy duty DIA22.2 x 1.8mm tube chrome legs
  Dimensions: 515W x 550D x 860H x 450 Seat Height

- Dimensions: 515W x 550D x 860H x 450 Se Unit Weight: 4kg SWL: 120kg Supplied unassembled easy to assemble Stocked In: Black, White, Beech Replaceable feet Matching Products: Avoca Barstool Made in China

### Avoca PVC Chair







- Stackable
- Suitable for indoor commercial use only Seat: 10MM Basswood veneer bentwood shell, foam lined with PVC finish Seat: 10MM Basswood veneer bentwood shell, foam lin and stitched edge Frame: Heavy duty DIA22.2 x 1.8MM tube chrome legs Dimensions: 515W x 550D x 860H x 450 Seat Height Unit Weight: 4kg SWL: 120kg Supplied unassembled - easy to assemble Stocked In: Black Replaceable feet Matching Products: Avoca PVC Barstool Made in China

### Corio Mk2 Chair







- Stackable
- Suitable for indoor commercial use only Seat: Quality PU vinyl
- Seat: Quality PU viny!
  Frame: Heavy duty welded tubes chrome legs
  Dimensions: 430W x 600D x 930H x 500 Seat Height
  Unit Weight: 5kg
  SWE: 120kg
  Supplied unassembled easy to assemble
  Stocked In: Black, Chocolate
  Replaceable feet
  Matching Products: Corio Mk2 Barstool
  Made in China

### Cross Chair











- Stackable
  Suitable for indoor or outdoor use
  Made of UV stabilised polypropylene reinforced with glass fibre
  Dimensions: W510 x D510 x H870 Seat Height 440
  Unit Weight: 3.6kg
  SWL: 150Kg
  Supplied assembled
  Stocked In: Anthracite Black White Taune & Olive Green

- Stocked In: Anthracite, Black, White, Taupe & Olive Green
   Weather resistant, UV Stabilised, Glass fibre reinforced
   Made in Europe

### Diva Chair













- Stackable Suitable for indoor and outdoor commercial use
- Suitable for indoor and outdoor commercial use
   Made of UV stabilised polypropylene reinforced with glass fibre
   Dimensions: 575W x 520D x 850H x 470 Seat Height
   Arm Height: 650H
   Unit Weight: 5kg, SWL: 150kg
   Supplied assembled
   Weather resistant, UV Stabilised, Glass fibre reinforced
   Stocked In: Anthracite, Black, Green, Silver Grey, Red, White
   Special Order Colours: Light Blue
   Replaceable feet, Drainage hole available at an extra cost
   CATAS Tested
   Made in Europe





### Dolce Chair









- Suitable for indoor and outdoor commercial use
- Seat: Made of UV stabilised polypropylene Legs: Strong DIA25MM anodized aluminium legs Will not rust Dimensions: 555W x 570D x 800H x 450 Seat Height
- Arm Height: 655H

- Arm Height: 655H
  Unit Weight: 4kg, SWL: 150kg
  Supplied assembled, Weather resistant, UV Stabilised
  Stocked In: Anthracite, Black, Green, Orange, Red, White
  Special Order Colours: Beige
  Replaceable feet, Drainage hole available at an extra cost
  Matching Products: Vita Chair, Gio Barstool
  Made in Europe

### Dream Folding Chair











- Stackable
  Suitable for indoor or outdoor use
  Designed by Frederic Boonen
  Folds flat for stacking and ease of storage
  Made of UV stabilised polypropylene reinforced with glass fibre
- Dimensions:
  Open: W480 x D520 x H820 Seat Height 450
  Flat: W480 x D110 x H940
  Unit Weight: 5.5kg
  SWL: 150kg
  Supplied assembled
  Weather resistant
  Made in Europe

### Felix Chair - Ply Seat







- Suitable for indoor commercial use only
- Seat: moulded ply seat
  Frame: powder coated steel stocked in black or white. Many other colours available

- to order.
  Legs: Solid Timber
  Dimensions: \$25W x 510D x 810H
  Seat Height: 460mm
  Chair comes flat packed (Chair can be supplied assembled at extra cost)
  Stocked In: White Frame / Natural, Black Frame / Lancaster Oak
  Matching Products: Felix Chair Vinyl Seat, Felix Barstool Ply Seat, Felix Barstool Vinyl Seat
- Made in Europe

### Felix Chair - Vinyl Seat







- Suitable for indoor commercial use only Seat: moulded ply with foam and black vinyl. Other colours available import to order Frame: powder coated steel stocked in black or white. Many other colours available

- Frame: powder coated steel stocked in black or white. Many other colours available import to order.

  Legs: Solid Timber

  Dimensions: \$25W x \$10D x 810H

  Seat Height: 490mm

  Chair comes flat packed (Chair can be supplied assembled at extra cost)

  Stocked In: Black Frame / Chocolate, Black Frame / Lancaster Oak

  Matching Products: Felix Chair Ply Seat, Felix Barstool Ply Seat, Felix Barstool Vinyl Seat
- Seat
   Made in Europe

### Florence Chair - Timber Seat







- Suitable for indoor commercial use only

- Suitable for indoor commercial use only
  Seat: Stain finish solid European beech
  Frame: Quality stain finish solid European beech
  Dimensions: 440W x 440D x 850H x 460 Seat Height
  Unit Weight: 8kg
  SWL: 120kg
  Chair frame comes assembled seat is to be installed with screws supplied (Chair can be supplied assembled at extra cost)
  Stocked In: Chocolate, Natural
  Matching Products: Florence Barstool Timber Seat
  Made in China & Europe

 $Note: Specifications\ based\ on\ Chinese\ product.\ Slight\ differences\ will\ be\ found\ with\ the\ European\ Version\ product.$ 





### Florence Chair - Vinyl Seat







- Suitable for indoor commercial use only Seat: Quality foam and vinyl (Chocolate and Black) Frame: Quality stain finish solid European beech Dimensions: 440W x 440D x 850H x 480 Seat Height

- Unit Weight: 8kg SWL: 120kg Chair frame comes assembled seat is to be installed with screws supplied

- (Chair can be supplied assembled at extra cost)

  Stocked In: Chocolate, Natural

  Matching Products: Florence Barstool Vinyl Seat

  Made in China & Europe

Note: Specifications based on Chinese product. Slight differences will be found with the European Version

### Genoa Chair - Timber Seat







- Suitable for indoor commercial use only
  Seat: Stain finish solid European beech wood
  Frame: Quality stain finish solid European beech wood with Steel bracing
  Dimensions: 425W x 425D x 810H x 450 Seat Height

- Dimensions: 425W x 425D x 810H x 450 Seat Height
  Unit Weight: 9kg
  SWL: 120 kg
  SWL: 120 kg
  Supplied unassembled easy to assemble
  (Chair can be supplied assembled at extra cost)
  Stocked In: Antique Walnut
  Matching Products: Genoa Stool Timber Seat, Genoa Barstool Timber Seat
  Made in China

### Genoa Chair - Vinyl Seat







- Suitable for indoor commercial use only
- Suitable for indoor commercial use only
  Seat: Viryl Seat
  Frame: Quality stain finish solid European beech wood with Steel bracing
  Dimensions: 425W x 425D x 810H x 480 Seat Height
  Unit Weight: 8kg
  SWL: 120 kg
  Supplied unassembled easy to assemble
  (Chair can be supplied assembled at extra cost)
  Stocked In: Antique Walnut Stain & Dark Tan Viryl
  Matching Products: Genoa Stool Viryl Seat, Genoa Barstool Viryl Seat
  Made in China

### Lisa Armchair











- Stackable
  Suitable for indoor and outdoor commercial use
  Made of UV stabilised polypropylene reinforced with glass fibre
  Dimensions: 540W x 530D x 820H x 450 Seat Height
  Unit Weight: 3.8kg, SWL: 150kg
  Supplied assembled
  Weather resistant, UV Stabilised, Glass fibre reinforced
  Stocked In: Anthracite, Black, White, Taupe
  Special Order Colours: Red & Olive Green
  CATAS Tested
  Made in Europe

### Loft Armchair









- Stackable
- Stackable
  Suitable for indoor and outdoor commercial use
  Made of UV stabilised polypropylene reinforced with glass fibre
  Dimensions: 540W x 530D x 820H x 450 Seat Height
  Unit Weight: 3.7kg, SWL: 150kg
  Supplied assembled
  Weather resistant, UV Stabilised, Glass fibre reinforced
  Stocked In: Anthracite, Black, White, Taupe
  Special Order Colours: Olive Green
  CATAS Tested
  Made in Europe





### Lucy Chair







- Stackable
  Suitable for indoor and outdoor commercial use
  Made of UV stabilised polypropylene reinforced with glass fibre
  Dimensions: 450W x 530D x 820H x 450 Seat Height
  Unit Weight: 3.3kg, SWL: 150kg
  Supplied assembled
  Weather resistant, UV Stabilised, Glass fibre reinforced
  Stroked für Anthracite, Black, White, Taupe

- Stocked In: Anthracite, Black, White, Taupe Special Order Colours: Olive Green CATAS Tested

### Marcel Chair









- Stackable
  Suitable for indoor or outdoor use
  Made of UV stabilised polypropylene reinforced with glass fibre
  Dimensions: W450 x D520 x H850 Seat Height 440
  Unit Weight: 3.5kg
  SWL: 150Kg
  Supplied assembled
  Stocked In: Anthracite, Black, White, Taupe & Olive Green
  Weather resistant, UV Stabilised, Glass fibre reinforced
  Made in Europe

### Marcel XL Armchair









- Suitable for indoor or outdoor use
- Suitable for indoor or outdoor use Made of UV stabilised polypropylene reinforced with glass fibre Dimensions: W570 x D520 x H850 Seat Height 440 Unit Weight: 3.9kg SWL: 150kg SWL: 150kg Supplied assembled Stocked In: Anthracite, Black, White, Taupe & Olive Green Weather resistant, UV Stabilised, Glass fibre reinforced Made in Europe

- · Made in Europe

### Maya Chair









- Suitable for indoor and outdoor commercial use
- Suitable for Indoor and outdoor commercial use Made of UV stabilised polypropylene reinforced with glass fibre Dimensions: 460W x 535D x 815H x 450 Seat Height Unit Weight: 4kg SWL: 150kg Supplied assembled Weather resistant, UV Stabilised, Glass fibre reinforced Stocked In: Anthracite, Black, Orange, Silver Grey, White, Green Replaceable feet

- Replaceable feet CATAS Tested Matching Products: Maya Barstool Made in Europe

### Memphis Chair







- Suitable for indoor commercial use only Dimensions: 440W x 495D x 865H Seat: Quality foam and vinyl (Black) Frame: Quality stain finish solid European Beech Stocked in Natural or Wenge Frame with Black Vinyl Seat 30 Frame colours and 26 Fabric Options available for custom orders Made in Europe





### Monna Chair









- Stackable
  Suitable for indoor and outdoor commercial use
  Made of UV stabilised polypropylene reinforced with glass fibre
  Dimensions: 450W x 530D x 820H x 450 Seat Height
  Unit Weight: 3.8kg, SWL: 150kg
  Supplied assembled
  Weather resistant, UV Stabilised, Glass fibre reinforced
  Stocked In: Anthracite, Black, White, Taupe
  Special Order Colours: Red & Olive Green
  CATAS Tested
  Made in Europe

### Ottoman













- Suitable for indoor commercial use only
  Seat: Quality vinyl
  Frame: Strong timber frame
  Dimensions Cube: 430W x 430D x 450 Seat Height
  Dimensions Rectangle: 1200W x 430D x 450 Seat Height
  Cube Unit Weight: 6kg
  Rectangle Unit Weight: 13kg
  SWL: 120kg
  Cube Stocked In: Black, Chocolate, Red, Orange & Green
  Rectangle Stocked In: Black, Chocolate, Red
  Replaceable feet
  Made in China

### Palm Armchair







- WARRANIY

  Stackable up to 6 high
  Suitable for indoor and outdoor commercial use
  Seat & Back: Flat wire reinforced UV stabilized PE Wicker
  Frame: Fully welded heavy duty aluminium legs
  Dimensions: 560W x 550D x 880H x 450 Seat Height
  Arm Height: 665
  Unit Weight: 5kg
  SWL: 120kg
  Supplied assembled
  Stocked In: Chocolate
  Replaceable feet
  Matching Products: Palm Chair, Palm Barstool
  Made in China

### Palm Chair







- Stackable up to 6 high
  Suitable for indoor and outdoor commercial use
  Seat & Back: Flat wire reinforced UV stabilized PE Wicker
  Frame: Fully welded heavy duty aluminium legs
  Dimensions: 460W x 570D x 900H x 460 Seat Height
  Unit Weight: Skg
  SWL: 120kg
  Supplied assembled

- Stocked In: Chocolate Replaceable feet Matching Products: Palm Armchair, Palm Barstool Made in China

### Sky Chair













- Suitable for indoor and outdoor commercial use Made of UV stabilised polypropylene reinforced with glass fibre Dimensions: 540W x 600D x 810H x 450 Seat Height

- minerisions: 340W x 600D x 810H x 450 Seat Height
   Unit Weight: 5kg
   SWL: 150kg
   Supplied unassembled Assembly required
   Weather resistant, UV Stabilised, Glass fibre reinforced
   Stocked In: Black, Anthracite, Red, White, Mango & Taupe
   CATAS Tested
   Madule Fusers





### Sky Lounge









- MARKANII

  Suitable for indoor and polypropylene reinforced with glass fibre Dimensions: 600W x 710D x 830H x 380 Seat Height Unit Weight: 5.2kg SWL: 150kg Supplied unassembled Assembly required Weather resistant, UV Stabilised, Glass fibre reinforced Stocked In: Black, Anthracite, Red, White, Mango & Taupe CATAS Tested Made in Europe

### **Snow Chair**











- Stackable
  Suitable for indoor or outdoor use
  Made of UV stabilised polypropylene reinforced with glass fibre
  Dimensions: W20x D560 x H830 Seat Height 470
  Unit Weight: 4.4kg
  SWL: 150Kg
  Supplied assembled
  Weather resistant, UV Stabilised, Glass fibre reinforced
  Level 4 AFRDI Approved Black
  Stocked in: Black, Red, Anthracite, Taupe, Mango, White
  Made in Europe

- · Made in Europe

### Vettro Chair







- Stackable
  Suitable for indoor commercial use only
  Seat: Quality vinyl
  Frame: Strong durable fully welded aluminium frame with timber look legs
  Dimensions: 470W x 570D x 940H x 480 Seat Height
  Unit Weight: 6kg
  SWL: 120kg
  Supplied assembled
  Stocked In: Black Vinyl Brown Legs, Chocolate Vinyl Brown Legs
  Made in China

### Victor Chair









- Suitable for indoor or outdoor use
- Suitable for indoor or outdoor use Made of UV stabilised polypropylene reinforced with glass fibre Dimensions: W450 x D520 x H850 Seat Height 440 Unit Weight: 3.6kg SWL:150kg Supplied assembled Stocked In: Anthracite, Black, White, Taupe & Olive Green Weather resistant, UV Stabilised, Glass fibre reinforced Made in Furgoe

- Made in Europe

### Victor XL Armchair











- Suitable for indoor or outdoor use Made of UV stabilised polypropylene reinforced with glass fibre Dimensions: W570 x D520 x H850 Seat Height 440 Unit Weight: 4kg SWL: 150kg SWL: 150kg Supplied assembled Stocked In: Anthracite, Black, White, Taupe & Olive Green Weather resistant, UV Stabilised, Glass fibre reinforced Made in Furgee

- · Made in Europe























### Vienna Chair - Timber Seat







- Suitable for indoor commercial use only
  Seat: Stain finish solid European Beech
  Frame: Quality stain finish solid European beech wood
  Dimensions: 390W x 420D x 780H x 460 Seat Height
  Unit Weight: 6kg
  SWL: 120kg
  Chair frame comes assembled seat is to be installed with screws supplied (Chair can be supplied assembled at extra cost)
  Stocked In: Chocolate, Natural
  Matching Products: Vienna Barstool Timber Seat
  Made in China & Europe
  Note: Specifications hased on Chinese product. Slight differences will be found with the Europe
  Note: Specifications hased on Chinese product.

 $Note: Specifications\ based\ on\ Chinese\ product.\ Slight\ differences\ will\ be\ found\ with\ the\ European\ Version\ product.$ 

### Vita Chair











- WARRANIY

  Stackable up to 6 high

  Suitable for indoor and outdoor commercial use

  Seat: Made of UV stabilised polypropylene
  Legs: Strong DIAZ5MM anodized aluminium legs Will not rust
  Dimensions: 485W x 570 x 800H x 450 Seat Height
  Unit Weight: 3kg, SWL: 150kg, Supplied assembled
  Weather resistant, UV Stabilised
  Stocked In: Anthracite, Black, Green, Orange, Red, White
  Special Order Colours: Beige
  Replaceable feet, Drainage hole available at an extra cost
  Level 4 AFRDI Approved Black
  Matching Products: Dolce Armchair, Gio Barstool
  Made in Europe

### Zeb Chair







- Stackable Suitable for indoor commercial use only

- Suitable for indoor commercial use only Seat: Quality vinyl Frame: Strong durable fully welded steel frame Dimensions: 460W x 570D x 960H x 460 Seat Height Unit Weight: 7kg SWL: 120kg Supplied assembled Stocked In: Black Vinyl Black Legs Made in China









- Suitable for Vita, Dolce, Diva, Maya, Ares, Artemis, Verona, Capri, Florida & Ibiza Chairs.
  Made with a strong durable fully welded steel frame and foam filled tyres
  Unit Weight: 30kg
  Supplied assembled
  Stocked In: Black hammer tone
  Replaceable tyres and stacking crates























### Aruba Armchair







- Stackable
  Suitable for indoor and outdoor commercial use
  Made of UV stabilised polypropylene reinforced with glass fibre
  Seat: Beige cushion available at an extra cost 50mm thick cushion covered with
  polyester fabric & finished with piping, washable & suitable for outdoor use
  Dimensions: 740W x 750D x 800H x 440 Seat Height
  Arm Height: 650 up to 750 H
  Unit Weight: 7,5kg, SWL: 150kg, Supplied assembled
  Weather resistant, UV Stabilised, Glass fibre reinforced
  Stocked In: Anthracite, Chocolate Special Order Colours: White
  Replaceable feet, CATA T ested
  Matching Products: All Resin Rattan Range Products
  Made in Europe
  3 Month warranty on cushions

### California Tub Chair







- Suitable for indoor and outdoor commercial use
  Made of UV stabilised polypropylene reinforced with glass fibre
  Seat: Beige cushion available at an extra cost 50mm thick cushion covered with polyester
  fabric & finished with pijning, washable & suitable for outdoor use
  Dimensions: 5900V x 630D x 900H x 420 Seat Height

- Arm Height: 650H

  Unit Weight: 10kg, SWL: 150kg, Supplied unassembled easy to assemble Weather resistant, UV Stabilised, Glass fibre reinforced

  Stocked In: Anthracite, Chocolate Special Order Colours: White

- Replaceable feet
  CATAS Tested
  Matching Products: All Resin Rattan Range Products
  Made in Europe

### Capri Chair







- Suitable for indoor and outdoor commercial use
  Made of UV stabilised polypropylene reinforced with glass fibre
  Dimensions: 560W x 600D x 840H x 450 Seat Height

- Arm Height: 660H Unit Weight: 4kg, SWL: 150kg, Supplied assembled Weather resistant, UV Stabilised, Glass fibre reinforced Stocked In: Anthracite, Chocolate Special Order Colours: White
- Replaceable feet CATAS Tested
- Matching Products: Verona Chair, All Resin Rattan Range Products Made in Europe

### Daytona Chair









- Stackable
  Suitable for indoor and outdoor commercial use
  Made of UV stabilised polypropylene reinforced with glass fibre
  Dimensions: 550W x 610D x 810H x 450 Seat Height
  Unit Weight: 3.5kg, SWL: 150kg
  Supplied assembled
  Weather resistant, UV Stabilised, Glass fibre reinforced
  Stocked In: Anthracite, Chocolate
  Special Order Colours: White
  Replaceable feet
  CATAS Tested
  Matching Products: Panama Armchair, All Resin Rattan Range Pn

- Matching Products: Panama Armchair, All Resin Rattan Range Products Made in Europe

### Florida Chair







- Stackable
- Stackable
  Suitable for indoor and outdoor commercial use
  Made of UV stabilised polypropylene reinforced with glass fibre
  Dimensions: 450W x 550D x 880H x 460 Seat Height
  Unit Weight: 4kg, SWL: 150kg
  Supplied assembled
  Weather resistant, UV Stabilised, Glass fibre reinforced
  Stocked In: Anthracite, Chocolate

- Special Order Colours: White Replaceable feet CATAS Tested

- Matching Products: Ibiza Armchair, Jamaica Barstool, All Resin Rattan Range Products
   Made in Europe





### Ibiza Armchair







- Stackable
  Suitable for indoor and outdoor commercial use
  Made of UV stabilised polypropylene reinforced with glass fibre
  Dimensions: 570W x 550D x 880H x 460 Seat Height
  Arm Height: 650H
  Unit Weight: 5.5kg, SWL: 150kg, Supplied assembled
  Weather resistant, UV Stabilised, Glass fibre reinforced
  Stocked In: Anthracite Chocolate

- Stocked In: Anthracite, Chocolate Special Order Colours: White Replaceable feet CATAS Tested

- Matching Products: Florida Chair, Jamaica Barstool, All Resin Rattan Range Products Made in Europe

### Jamaica Barstool







- WARRANIT

  Stackable

  Suitable for indoor and outdoor commercial use

  Made of UV stabilised polypropylene reinforced with glass fibre

  Dimensions: 430W x 490D x 110H x 750 Seat Height

  Unit Weight: 5kg, SWL: 135kg

  Supplied assembled

  Weather resistant, UV Stabilised, Glass fibre reinforced

  Stocked In: Anthracite, Chocolate

  Special Order Colours: White

  Replaceable feet

  CATAS Tested

  Matching Products: Florida Chair, Ibiza Armchair, All Resin Rattar

- Matching Products: Florida Chair, Ibiza Armchair, All Resin Rattan Range Products Made in Europe

### Panama Armchair







- WARRANIY
  Stackable
  Suitable for indoor and outdoor commercial use
  Made of UV stabilised polypropylene reinforced with glass fibre
  Dimensions: 5800 x 640D x 800H x 450 Seat Height
  Arm Height: 680 780H
  Unit Weight: 5kg, SWL: 150kg, Supplied assembled
  Weather resistant, UV Stabilised, Glass fibre reinforced
  Stocked In: Anthracite, Chocolate
  Special Order Colours: White
  Replaceable feet
  CATAS Tested
  Matching Products: Daytona Chair, All Resin Rattan Range Products
  Made in Europe

### Verona Chair







- Stackable
- Suitable for indoor and outdoor commercial use
- Suitable for indoor and outdoor commercial use Made of UV stabilised polypropylene reinforced with glass fibre Dimensions: 470W x 600D x 840H x 455 Seat Height Unit Weight: 3.6kg, SWL: 150kg, Supplied assembled Weather resistant, UV Stabilised, Glass fibre reinforced Stocked In: Anthracite, Chocolate Special Order Colours: White Replaceable feet CATAS Tested

- Matching Products: Capri Armchair, All Resin Rattan Range Products Made in Europe

### Ares 80 Table - 800x800









- Suitable for indoor use
  Suitable for shaded outdoor use\*
  Available in: Black, White, Anthracite, Chocolate, Taupe & Caramel
  Dimensions: 800L x 800W x 750H
  Supplied unassembled
  The Ares Table is produced with a single injection of polypropylene by means of the
  latest generation of air moulding technology
  Unit Weight: 14 kg
  Weather resistant, semi UV Stabilised



<sup>\*</sup>Warranty will not cover excessive fading if placed in direct sunlight.



### Ares 140 Table - 1400x800











- Suitable for indoor use
  Suitable for shaded outdoor use\*
  Available in: Black, White, Anthracite, Chocolate, Taupe & Caramel
  Dimensions: 1400L x 800W x 750H

- Dimensions: 140UL x 80UW x 750H Supplied unassembled The Ares Table is produced with a single injection of polypropylene by means of the latest generation of air moulding technology Unit Weight: 14 kg Weather resistant, semi UV Stabilised

### Bali Table - 940x940







- WARRANIY
  Suitable for indoor and outdoor commercial use
  Top: SMM dark tempered glass top
  Frame: Aluminium frame covered with UV stabilised polypropylene
  Dimensions: 940W x 940D x 750H
  Unit Weight: 22kg
  Supplied unassembled easy to assemble
  Weather resistant, UV Stabilised
  Stocked In: Anthracite, Chocolate Special Order Colours: White
  4 x adjustable Feet
  Replaceable feet

- Replaceable feet CATAS Tested Matching Products: Tahiti Table, All Resin Rattan Range Products Made in Europe

### Ibiza Table







- Suitable for indoor and outdoor commercial use\*. Available Sizes: 800x800SQ, 1400x800RCT, 1800x900RCT Unit Weights: 800x800 18kg, 1400x800 31kg, 1800x900 41kg Supplied unassembled easy to assemble Weather resistant, UV Stabilised
- Stocked In: Anthracite, Chocolate Special Order Colours: White Made in Europe
- Matching Products: All other products in the Resin Rattan Range

### Orlando Table - 800x800







- Suitable for indoor and outdoor commercial use
- Made with an aluminium frame covered with UV stabilised polypropylene Dimensions: 800W x 800D x 750H Unit Weight: 14kg Supplied unassembled easy to assemble

- Supplied unasserinided easy to a Weather resistant, UV Stabilised Stocked In: Anthracite, Chocolate Special Order Colours: White 4 x adjustable Feet Replaceable feet

- Matching Products: Orlando Table 1400x800, All Resin Rattan Range Products Made in Europe

### Orlando Table - 1400x800







- Suitable for indoor and outdoor commercial use
  Made with an aluminium frame covered with UV stabilised polypropylene
  Dimensions: 1400W x 800D x 750H
  Unit Weight: 23kg
  Supplied unassembled easy to assemble

- Supplied unlassembled easy to assemble
   Weather resistant, UV Stabilised
   Stocked In: Anthracite, Chocolate Special Order Colours: White
   4 x adjustable Feet
   Replaceable feet
   Matching Products: Orlando Table 800x800, All Resin Rattan Range Products
   Made in Europe











<sup>\*</sup>Warranty will not cover excessive fading if placed in direct sunlight.

<sup>\*</sup> Only white table tops are covered under warranty for use in direct sunlight conditions. Tables with dark coloured tops should only be used in shaded outdoor areas.



### Riva Table & Bar Bases







- Suitable for indoor and outdoor commercial use
- Made with an aluminium frame (painted) covered with UV stabilised polypropylene
- Table Maximum Suitable Table Top Size: 800x800 15kg Dimensions: 450W x 450D x 710H Unit Weight: 8kg

Bar Table - Maximum Suitable Table Top Size: 700x700 - 12kg Dimensions: 450W x 450D x 1040H Unit Weight: 11kg

- · Supplied unassembled easy to assemble
- Weather resistant, UV Stabilised
   Stocked In: Anthracite, Chocolate
- Special Order Colours: White
- Matching Products: All Resin Rattan Range Products



### Tahiti Table - 1800x940







- Suitable for indoor and outdoor commercial use Top: SMM dark tempered glass top Frame: Aluminium frame covered with UV stabilised polypropylene Dimensions: 1800W x 940D x 750H

- Unit Weight: 32kg Supplied unassembled easy to assemble Weather resistant, UV Stabilised Stocked In: Anthracite, Chocolate Special Order Colours: White

- Replaceable feet
  CATAS Tested
  Matching Products: Bali Table, All Resin Rattan Range Products
  Made in Europe









- Made of durable weather-resistant resin reinforced with glass fibre
   will never unravel or rust!
   UV Protected

- UV Protected
  Suitable for indoor and outdoor commercial use
  Dimensions: 930L x 550D x 470H
  Stocked in: Anthracite, Chocolate
  Special order colour: White
  Supplied unassembled
  The Monaco Lounge Table is designed for self assembly.
  See assembly video at www.youtube.com/watch?v=sUikbLgctew
  Made in Europe



### Tequila Lounge Side Table - 450x450







- Suitable for indoor and outdoor commercial use Made of UV stabilised polypropylene Dimensions: 450W x 450D x 450H Unit Weight: 2.5kg Supplied unassembled easy to assemble

- Weather resistant, UV Stabilised Stocked In: Anthracite, Chocolate Special Order Colours: White Replaceable feet

- neprocessore । eet. Matching Products: Tequila Lounge Coffee Table, All Resin Rattan Range Products Made in Europe









- Suitable for indoor and outdo

- Suitable for indoor and outdoor commerci. Made of UV stabilised polypropylene Dimensions: 920W x 530D x 450H Unit Weight: 4.6kg Supplied unassembled easy to assemble Weather resistant, UV Stabilised Stocked In: Anthracite, Chocolate Special Order Colours: White Bentscapital for

- Replaceable feet
  Matching Products: Tequila Lounge Side Table, All Resin Rattan Range Products
  Made in Europe





### Monaco Lounge Armchair







- WARRANTY

  Made of durable weather-resistant resin reinforced with glass fibre-will never unravel or rust!

  UN Protected

  Suitable for indoor and outdoor commercial use
  Dimensions: 820W x 790D x 790H x 350 Seat Height
  Optional cushions available (seat & back) in Beige only 7 cm thick cushion covered with
  polyester fabric and finished with piping

  3 Month warranty on cushions
  Stocked in: Anthracite, Chocolate
  Special order colour: White
  Supplied unassembled
  The Monaco Lounge Armchair is designed for self assembly.
  See assembly video at www.youtube.com/watch?v=4QDFO6rt6Bk
  Made in Europe

### Monaco Lounge Extension







- Fits with Monaco Lounges Made of durable weather-resistant resin reinforced with glass fibre- will never unravel or rust! UV Protected
- Suitable for indoor and outdoor commercial use Stocked in: Anthracite, Chocolate Special order colour: White

- Made in Europe





### Monaco Lounge Set







2 x Monaco Lounge Armchairs (cushions optional) 1 x Monaco Lounge Sofa (cushions optional) 1 x Monaco Lounge Coffee Table

- Made of durable weather-resistant resin reinforced with glass fibre- will never unravel or rust!
   UV Protected
- Suitable for indoor and outdoor commercial use
- Optional cushions available (seat & back) in Beige only 7 cm thick cushion covered with polyester fabric and finished with piping 3 Month warranty on cushions Stocked in: Anthracite, Chocolate



### Monaco Lounge Set XL







### Includes:

2 x Monaco Lounge Armchairs (cushions optional) 1 x Monaco Lounge Sofa XL (cushions optional) 1 x Monaco Lounge Coffee Table

- Made of durable weather-resistant resin reinforced with glass fibre- will never unravel or rust!
   UV Protected

- OV Protected
  Stitable for indoor and outdoor commercial use
  Optional cushions available (seat & back) in
  Beige only 7 cm thick cushion covered with polyester
  fabric and finished with piping 3 Month warranty on cushions
  Stocked in: Anthracite, Chocolate



### Tequila Lounge Set







- $2\,x\, Tequila\, Lounge\, Armchairs\, (cushions\, optional)$
- $1 \times Tequila\ Lounge\ Sofa\ (cushions\ optional)$
- 1 x Tequila Lounge Coffee Table
- 2 x Tequila Side Coffee Tables
- · Stocked In: Anthracite, Chocolate





### Tequila Lounge Armchair







- Stackable up to 3 high Suitable for indoor and outdoor commercial use
- Sultable for indoor and outdoor commercial use
   Made of UV stabilised polypropylene reinforced with glass fibre
   Seat: Beige cushion available at an extra cost 50mm thick cushion covered with polyester fabric & finished with piping, washable & suitable for outdoor use
   Dimensions: 720W x 760D x 890H x 380 Seat Height
   Arm Height: 670H

- Unit Weight: 9.3kg, SWL: 150kg, Supplied assembled
  Weather resistant, UV Stabilised, Glass fibre reinforced
  Stocked In: Anthracite, Chocolate Special Order Colours: White
  Replaceable feet, CATAS Tested
  Matching Products: Tequila Lounge Sofa, All Resin Rattan Range Products
- Made in Europe
- 3 Month warranty on cushions

### Tequila Lounge Sofa







- Stackable up to 3 high

- Statable up to 3 light
  Suitable for indoor and outdoor commercial use
  Made of UV stabilised polypropylene reinforced with glass fibre
  Seat: Beige cushion available at an extra cost 50mm thick cushion covered with polyster
  fabric & finished with piping, washable & suitable for outdoor use
  Dimensions: 1280W x 770D x 890H x 380 Seat Height

- Arm Height: 670H
  Unit Weight: 12.5kg, SWL: 150kg, Supplied assembled
  Weather resistant, UV Stabilised, Glass fibre reinforced
  Stocked In: Anthracite, Chocolate Special Order Colours: White
  Replaceable feet, CATAS Tested
- Matching Products: Tequila Lounge Armchair, All Resin Rattan Range Products
   Made in Europe
- 3 Month warranty on cushions





# SM France Table Tops **werzalit**since 1922. SM France's "laminate-molded" table tops for the hospitality and catering industry, are made of wood, glues and papers. The top private of molding and lamination by bot processing glies.

and catering industry, are made of wood, glues and papers. The technique of molding and lamination by hot pressing gives the product qualities unmatched to date, especially in terms of weather resistance.

Recognised for its design and creation, SM France is considered the "leader of the table top". You will find SM France products in a large number of restaurant and café terraces around the world.

Available in a select range of sizes and finishes, these tops are durable, weatherproof, inexpensive and attractive.

### **FEATURES**

- · Brand: SM France
- · 5 year structural warranty
- Stocked in 8 finishes (as shown): Black, White, Arizona, Boston, Marble, Rustic Kansas, Stratos & Wenge
- Available Sizes (mm): 600R, 700R, 800R, 600x600SQ, 700x700SQ, 800x800SQ, 1200x800RCT
- · Edge Profile and Thickness: 25mm
- · Made in France
- Moulded table top with a jointless, high impact and wear resistant surface also resistant to heat & burns from cigarettes. Hygienic & easy to clean
- · Suitable for indoor & outdoor commercial use

### Sizes and Shapes available

Top Size mm		600 Dia	700 Dia	800 Dia
Weight (Kg)		4.3	5.7	6.9
Edge Profile (mm)		25	25	25
Core (mm)		17	17	16
Top Size (mm)	600x600	700x700	800x800	1200x800
Weight (Kg)	5.7	8.4	11	15.5
Edge Profile (mm)	35	35	35	35
Core (mm)	17	19	19	19

Note: It is advisable to select light finishes for use in direct sunlight conditions. Dark colours used in direct sunlight can heat up, become hot and fade over time. The core material can expand and result in warping at the edges. The manufacturer does not accept this as a warranty claim.

## Black White Stratos Marble Concrete Boston Rustic Kansas Maracaibo Arizona Wenge

### Bistro Table Tops

- 5 year structural warranty
- · Stocked in Marble & Sienna with Brass Edge
- · Available Sizes (mm): 600R & 700R
- · Edge Profile and Thickness: 25mm
- Made in France
- Moulded table top with a jointless, high impact and wear resistant surface also resistant to heat & burns from cigarettes. Hygienic & easy to clean
- · Suitable for indoor & outdoor commercial use





### Gentas Table Tops GENTAS

These table tops are manufactured in Turkey by Gentas, using the renowned resin moulding process. Available in a select range of sizes and finishes, these tops are durable, weatherproof, inexpensive and attractive.

The foundation of each Gentas table top is a mix of quality hardwoods and softwoods, kiln-dried and blended with synthetic resins as well as anti-rot and anti-moisture agents. This mixture is compressed at 140°C under high pressure before the hardwearing and decorative layers are applied and inseparably moulded together.

This method produces high quality table tops which are seamless, hygienic, functional and suitable for indoor or outdoor use.

### **FEATURES**

- · Suitable for indoor and outdoor commercial use
- · 2 year indoor structural warranty
- · 1 year outdoor structural warranty
- Surface: High impact joint less laminate surface resistant to wear, heat & burns from cigarettes. Hygienic & easy to clean
- Foundation: Mix of quality hardwoods and softwoods, kilndried and blended with synthetic resins as well as anti-rot and anti-moisture agents
- Available Sizes: 340R, 600R, 700R, 800R, 600x600SQ, 700x700SQ, 800x800SQ, 1400x800RCT
- · Indent size: 1200x800RCT
- Edge Profile and Thickness: (refer to website)
- · Unit Weights: (refer to website)
- · Supplied unassembled Flat pack form
- Stocked In: Anthracite, Black, Chocolate, Light Beech, Marble, Nova Pine, Rustic Block Wood, Rustic Dark Oak, Shesman, Stratos, Travertine, Walnut, Wenge, White

### Sizes and Shapes available

	Dia
\\\\\-\\\\\\\\\\\\\\\\\\\\\\\\\\\\\\\\	
Weight (Kg) 2 4 5 7	
Edge Profile (mm) 25 25 25 25	
Core (mm) 18 18 18 18	
Top Size (mm) 600x600 700x700 800x800 140	008x0
Weight (Kg) 7 10 12 21	
Edge Profile (mm) 35 35 35 29	
Core (mm) 20.5 20.5 20.5 21	

Note: It is advisable to select light finishes for use in direct sunlight conditions. Dark colours used in direct sunlight can heat up, become hot and fade over time. The core material can expand and result in warping at the edges. The manufacturer does not accept this as a warranty claim.





### Compact Laminate Duratop 2 YEAR

Born out of innovation, excellent materials and cutting-edge technology, the Compact Laminate Duratop offers great value for commercial venues. Its durable construction and sleek 12mm profile makes it a perfect table top for both indoor and outdoor applications.

Offered in Black, Rustic Block Wood, Shesman, Wenge and White, the Compact Laminate Duratop is constructed with layers of Kraft paper, dipped in resin and dried. These layers are then sandwiched between laminated top and bottom sheets, compressed and baked. A process called polymerisation melds them all together creating a solid-core panel that is an extra tough durable laminate.

Each colour is available in a range of different sizes in square, rectangle and round. The underside of each top has grooves that have been routed to be used as predrilling holes. This makes installation of Compact Laminate Duratops with most table bases simple and easy.

### Stocked in:

- Black
- · Rustic Block Wood
- Shesman
- · Wenge
- · White
- · Afyon Marble
- · Copperfield


Available Sizes: 600R, 690R, 800R, 600SQ, 690SQ, 800SQ, 600x800RCT & 1390x800RCT

### Sizes and Shapes available

'			
Top Size mm	600 Dia	690 Dia	800 Dia
Weight (Kg)	4.7	6.5	9
Edge Profile / Core (mm)	12	12	12
Top Size (mm)	600x600	690x690	800x800
Weight (Kg)	6.5	8.5	11
Edge Profile / Core (mm)	12	12	12
Top Size (mm)		600x800	1390x800
Weight (Kg)		8	19
Edge Profile / Core (mm)		12	12

Note: It is advisable to select light finishes for use in direct sunlight conditions. Dark colours used in direct sunlight can heat up, become hot and fade over time. The core material can expand and result in warping at the edges. The manufacturer does not accept this as a warranty claim.





Routed grooves to be used as predrilling holes



### Air Table Top





- Suitable for indoor/outdoor useMade from Compact Laminate
- Available Sizes: 1800x900RCT, 1400x800RCT, 800x800SQ
- Edge Profile and Thickness: 12MM
- · Unit Weights: 800x800 12 kg, 1400x800 21kg, 1800x900 30kg
- Stocked In: Black and White
- Matching Products: Only suits Air Legs
- · Made in Europe



### Tuscany Timber Table Top





- Suitable for indoor commercial use onlyAvailable in Chocolate and Natural finish
- · Made from Solid European Beech
- Available Sizes: 700mmx700mm (13kg), 800mmx800mm (16kg)
- Edge Profile and Thickness: 32MM
- · Unit Weights: 10 13kg
- · Supplied unassembled Flat pack form
- · Metal support strats underneath for added strength
- · Made in South East Asia



### Genoa Table Tops





- · Made in South East Asia
- · Made from 38mm thick solid European Beech
- Available sizes 600mmx600mm (10kg), 700mmx700mm (14kg), 800mmx800mm (20kg)
- · Quality stained finish in Antique Walnut
- · Suitable for indoor use only
- · 2 year structural warranty
- Metal support struts on underneath for added strength





### Air Legs 5 YEAR WARRANTY







- Suitable for indoor and outdoor commercial use
- Available In: Black and White
- Made of polypropylene
- Matching Products: Air Tables, Air chair

Dimensions: Small 725H x 530W x 580D Medium 725H x 1120W x 580D Large 725H x 1530W x 580D

- Replaceable feet
- Supplied upassembled
- Unit Weight: 8.3 kg
- Made in Europe



### Alexi Table and Bar Base **ZYEAR**



- Top Plate: Pressed steel top plate with 8 x fastening points
- Pole: 75DIA 304 grade stainless steel pole
- Base: 304 grade stainless steel wrapped over a cast iron disc base
- Brushed stainless steel finish
- 5 x adjustable Feet
- Supplied unassembled easy to assemble
- Replaceable feet
- Replaceative rees: Standard Height: 450Dia base at 720H Unit Weight: 22kg Maximum Suitable Table Top Size: 800x800mm square 15kg

- Bar Height: 450Dia base at 1070H
- Unit Weight: 24kg Maximum Suitable Table Top Size: 800mm round 15kg
- Standard Height: 600Dia base at 720H Unit Weight: 30kg Maximum Suitable Table Top Size: 1100mm round 18kg



### Astoria Aluminium Table and Bar Base



- Suitable for indoor and outdoor commercial use
- Top Plate: Cast aluminium top plate with 8 fastening points
- Pole: 60DIA aluminium pole
- Base: Cast aluminium 4 star base
- Stock In: Anodized aluminium finish, Black powder coat finish
- 4 x adjustable Feet
- Supplied unassembled easy to assemble
- Base Span: 650mm Diagonal
- Standard height: 720H Unit Weight: Anodized Base 3kg Black Base 6kg Maximum Suitable Table Top Size: 800x800mm square 15kg
- Bar height: 1090H Unit Weight: Anodized Base 4kg Black Base 7kg Maximum Suitable Table Top Size: 700mm square 12kg
- Notes: Anodized aluminium base does not have lead weights, Replaceable feet
- · Made in China (Black & Anodized Aluminium) & Europe (Black & White)

Note: Specifications based on Chinese product. Slight differences will be found with the European Version



### Astoria Aluminium Twin Bar Table and Table Base







- Top Plates: Cast aluminium top plates with 8 fastening points
- Poles: 60DIA aluminium poles
- Bases: Cast aluminium bases
- Stock In: Anodized aluminium finish, Black powder coat finish
- 4 x adjustable Feet
- Supplied unassembled easy to assemble
- Base Span: 600mm Pole Centre to Pole Centre: 600mm
- Standard height: 720H Unit Weight: Anodized Base 5kg Black Base 9kg Maximum Suitable Table Top Size: 1400x800mm rectangle 22kg
- Bar height: 1090H Unit Weight: Anodized Base 6kg Black Base 10kg Maximum Suitable Table Top Size: 1200x800mm rectangle 20kg
- Notes: Anodized aluminium base does not have lead weights, Replaceable feet
- · Made in China (Black & Anodized Aluminium) & Europe (Black & White)

Note: Specifications based on Chinese product. Slight differences will be found with the European Version





### Avila Table and Bar Base Average WARRANT





- Top Plate: Cast aluminium top plate with 8 fastening points
- Pole: 60DIA aluminium pole
- · Base: Cast aluminium 4 star base
- Stock In: Anodized aluminium finish
- 4 x adjustable Feet
- · Supplied unassembled easy to assemble
- Replaceable feet
- Base Span: 650mm Diagonal
- Standard height: 720H Unit Weight: 8kg Maximum Suitable Table Top Size: 800x800mm square 15kg
- Bar height: 1090H Unit Weight: 1096 Maximum Suitable Table Top Size: 700 x 700mm square 12kg
- · Made in China





### Avila Twin Table and Bar Base 2YEAR





- Suitable for indoor and outdoor commercial use
- Top Plates: Cast aluminium top plates with 8 fastening points
- Poles: 60DIA aluminium poles
- · Bases: Cast aluminium bases
- · Stock In: Anodized aluminium finish
- · 4 x adjustable Feet
- · Supplied unassembled easy to assemble
- Replaceable feet
- Base Span: 600mm Pole Centre to Pole Centre: 600mm
- Standard height: 720H Unit Weight: 11kg Maximum Suitable Table Top Size: 1400x800mm rectangle 22kg
- Maximum Suitable Table Top Size: 1200x800mm rectangle 20kg
- Made in China





### Bistro Table and Bar Base WARRANT





- · Suitable for indoor commercial use only
- Top Plates: Cast iron top plates with 8 fastening points
- Poles: 60DIA Iron poles
- · Bases: Cast Iron bases
- Stock In: Black finish
- 4 x adjustable Feet
- · Supplied unassembled easy to assemble
- Replaceable feet
- Standard height: 720H Unit Weight: 11kg Maximum Suitable Table Top Size: 800x800mm square 15kg Bar height: 1090H
- Unit Weight: 15kg Maximum Suitable Table Top Size: 700x700mm square 12kg
- Made in China and Europe

Note: Specifications based on Chinese product. Slight differences will be found with the European Version





## Blitz Folding Table and Bar Base AVEAR WARRANTY







- Top Plate: Powder coated steel folding top plate with 8 fastening points
- · Pole: 60DIA aluminium pole
- Base: Cast aluminium 4 star stacking base
- Stock In: Anodized aluminium finish
- · 2 x adjustable Feet
- Replaceable feet
- Base Span: 650mm Diagonal

Standard height: 720H Unit Weight: 6kg Maximum Suitable Table Top Size: 800x800mm square - 15kg

- Bar height: 1090H
   Unit Weight: 8kg
   Maximum Suitable Table Top Size: 700x700mm square 12kg







### Coral Round Table and Bar Base TOYEAR STREETHER STREETHE



- Suitable for indoor and sheltered outdoor commercial use only
- Top Plate: Heavy duty steel top plate with 8 fastening points
- Pole: Heavy duty steel pole Base: Heavy duty steel disc base
- Stock In: Anthracite, Black, White, Chocolate, Orange, Red, Green, Blue, Silver
- 5 x adjustable Feet
- Supplied unassembled easy to assemble
- Replaceable feet
- · Base Span: 600DIA
- Standard height: 720H, Unit Weight: 22kg
   Maximum Suitable Table Top Size: 800x800mm square 15kg
   Bar height: 1090H, Unit Weight: 24kg
   Maximum Suitable Table Top Size: 700x700mm square 12kg

- Twin bolt locking the top and base to prevent pole rotation
- · Can be supplied in raw



### Coral Star Table and Bar Base TOYEAR SWARE THAT IS NOT THE STATE OF TH



- Suitable for indoor and sheltered outdoor commercial use only
- Top Plate: Heavy duty steel top plate with 8 fastening points
- Pole: Heavy duty steel pole Base: Heavy duty steel 4 star base
- Stock In: Anthracite, Black, White, Chocolate, Orange, Red, Green, Blue, Silver
- Supplied unassembled easy to assemble
- Replaceable feet
- Base Span: 650mm Diagonal
- Standard height: 720H, Unit Weight: 12kg Maximum Suitable Table Top Size: 800x800mm square 15kg
- Bar height: 1090H, Unit Weight: 14kg
  Maximum Suitable Table Top Size: 700x700mm square 12kg
- Twin bolt locking the top and base to prevent pole rotation
- · Can be supplied in raw



### Disco Table Base 2 YEAR WARRANTY







- Description: Stylish cast iron table base. Aluminium pole. Cast iron top plate. Table base suitable for Gentas table tops up to 800mm square/800mm round. Black powder coat with stipple finish Made in China
- Recommend table top max weight and size: 12kg, 800mmx800mm
- Specifications: Total height 720mm, Pole Dia. 75mm, Top plate is cast iron 450mm wide including 8 x fastening points. Base span 590mm diameter.
- Stock In: Black & White
- · Adjustable levelling feet x 5.
- · Suitable for indoor commercial use only
- · Unit Weight: 20kg



### Genoa Table and Bar Base ZYEARY







- · Made from solid European Beech
- Standard height: 705mm, Unit Weight: 17kg
- · Bar height: 1020mm, Unit Weight: 18kg
- Quality stained finish in Antique Walnut
- · Metal Base
- · Suitable for indoor use only
- · Metal Base: 460 x 460mm
- · 4 x Adjustable feet





### Marlo Table Base - Single and Twin





- Description: Stylish cast iron table base. Aluminium pole. Cast iron top plate. Table base suitable for Gentas table tops up to 800mm square/800mm round. Black powder coat with stipple finish Made in China
- Recommend table top max weight and size: 12kg, 800mmx800mm Specifications: Total height 720mm, Pole Dia. 75mm, Top plate is cast iron 450mm wide including 8 x fastening points. Base span 590mm x 590mm.
- Adjustable levelling feet.
- · Suitable for indoor use only
- · Unit Weight: 8kg



### Metz Table Base - Single and Twin





- Suitable for indoor/outdoor commercial use
- Cast Aluminium table base with a black powder coat finish Single Recommend table top max weight: 12kg 800mmx800mm
- Twin Recommended table top max weight and size: 18kg 1200mmx800mm & 21kg 1400mmx800mm
- Adjustable levelling feet
- + Supplied unassembled comes in 4 easy to assemble segments.
- Unit Weight: 4kg
- Made in China



### Riva Table and Bar Base







- Suitable for indoor and outdoor commercial use
- Made with an aluminium frame (painted) covered with UV stabilised polypropylene
- Made with an aluminium frame (painted) covered with UV stat Table Maximum Suitable Table Top Size: 800x800 15kg Dimensions: 450W x 450D x 710H Unit Weight: 8kg

  Bar Table Maximum Suitable Table Top Size: 700x700 12kg Dimensions: 450W x 450D x 1040H Unit Weight: 11kg

  Supplied unassembled easy to assemble
- · Weather resistant, UV Stabilised
- · Stocked In: Anthracite, Chocolate · Special Order Colours: White
- Replaceable feet · Matching Products: All Resin Rattan Range Products
- Made in Europe



### Rega Table Base





- Suitable for indoor and outdoor commercial use
- Top Plates: 403 grade stainless steel top plate with 8 fastening points
- Pole: 60DIA 304 grade stainless steel pole
- Base: 304 grade stainless steel fixed base with shroud
- · Stock In: Brushed stainless steel finish
- · Bolt down base
- · Supplied unassembled
- Standard height: 720HUnit Weight: 5kg
- Maximum Suitable Table Top Size: 800x800mm square 15kg
- · Made in China





### Roma Table and Bar Base AMERAN





- Suitable for indoor and outdoor commercial use
- Top Plate: Cast aluminium top plate with 8 fastening points
- Pole: 60DIA aluminium pole
- Base: Cast aluminium 4 star base wrapped with 304 grade stainless steel cover
- Stock In: Anodized aluminium finish and shiny stainless steel finish
- 4 x adjustable Feet
- Supplied unassembled easy to assemble
- Replaceable feet
- Base Span: 630mm Diagonal
- Standard height: 720H Unit Weight: 8kg Maximum Suitable Table Top Size: 800x800mm square 15kg
- Bar height: 1090H Unit Weight: 10kg Maximum Suitable Table Top Size: 700x700mm square 12kg
- Made in China





### Roma Twin Table and Bar Base 2 YEAR WARRANN





- Suitable for indoor and outdoor commercial use
- Top Plates: Cast aluminium top plates with 8 fastening points
- Poles: 60DIA aluminium poles
- Bases: Cast aluminium bases wrapped with 304 grade stainless steel covers
- Stock In: Anodized aluminium finish and shiny stainless steel finish
- 4 x adjustable Feet
- Supplied unassembled easy to assemble
- Replaceable feet
- Base Span: 570mm Pole Centre to Pole Centre: 600mm
- Standard height: 720H Unit Weight: 12kg Maximum Suitable Table Top Size: 1400x800mm rectangle 22kg
- Bar height: 1090H Unit Weight: 16kg Maximum Suitable Table Top Size: 1200x800mm rectangle 20kg





## Stirling Mk2 Table Base - Single and Twin WARRANT





- Suitable for indoor and outdoor commercial use
- Top Plate: 304 grade stainless steel top plate with 8 fastening points
- Pole: 60DIA 304 grade stainless steel pole
- Base: 304 grade stainless steel base
- Stock In: Brushed stainless steel finish
- 4 x adjustable feet 1 top adjuster on each base
- Supplied unassembled easy to assemble
- Replaceable feet

- Single Standard Height: 720H Unit Weight: 6kg Maximum Suitable Table Top Size: 800x800mm square 15kg
- Twin Standard Height: 720H
- Unit Weight: 8kg Maximum Suitable Table Top Size: 1400x800mm rectangle 22kg Base Span: 600mm Pole Centre to Pole Centre: 620mm





# Titan Folding Table and Bar Base WARRANT









- Top Plate: Plastic folding top plate with 8 fastening points
- Pole: 60DIA aluminium pole
- Base: Cast aluminium 4 star stacking base
- Stock In: Anodized aluminium finish
- 2 x adjustable Feet
- Supplied unassembled easy to assemble
- Replaceable feet
- Base Span: 650mm Diagonal

Standard height: 720H Unit Weight: 8kg Maximum Suitable Table Top Size: 800x800mm square - 15kg

- Bar height: 1090H Unit Weight: 10kg Maximum Suitable Table Top Size: 700x700mm square 12kg



















### Air Table







- Suitable for indoor and outdoor commercial use\*.
- Available Sizes: 800x800SQ, 1400x800RCT, 1800x900RCT
   Unit Weights: 800x800 18kg, 1400x800 31kg, 1800x900 41kg
- Table height: 725mm
- · Available In: Black and White
- Made of polypropyleneMatching Products: Air chair
- · Replaceable feet
- · Made in Europe



### Ares 80 Table - 800x800











- Suitable for shaded outdoor use\*
  Available in: Black, White, Anthracite, Chocolate, Taupe & Caramel Dimensions: 800L x 800W x 750H

- The Ares Table is produced with a single injection of polypropylene by means of the latest generation of air moulding technology Unit Weight: 14 kg Weather resistant, semi UV Stabilised

### Ares 140 Table - 1400x800











- Suitable for shaded outdoor use\*
  Available in: Black, White, Anthracite, Chocolate, Taupe & Caramel Dimensions: 1400L x 800W x 750H

- Supplied unassembled. The Ares Table is produced with a single injection of polypropylene by means of the latest generation of air moulding technology. Unit Weight: 14 kg. Weather resistant, semi UV Stabilised.

### Bali Table - 940x940







- Suitable for indoor and outdoor commercial use
- Suitable for indoor and outdoor commercial use Top: 5MM dark tempered glass top Frame: Aluminium frame covered with UV stabilised polypropylene Dimensions: 940W x 940D x 750H Unit Weight: 22kg Supplied unassembled easy to assemble Weather resistant, UV Stabilised Stocked In: Anthracite, Chocolate Special Order Colours: White 4x adjustable Feet Replaceable feet

- Replaceable feet
   CATAS Tested
   Matching Products: Tahiti Table, All Resin Rattan Range Products
   Made in Europe

### Ibiza Table







- Suitable for indoor and outdoor commercial use\*. Available Sizes: 800x800SQ, 1400x800RCT, 1800x900RCT Unit Weights: 800x800 18kg, 1400x800 31kg, 1800x900 41kg Table height: 725mm Supplied unassembled easy to assemble

- Weather resistant, UV Stabilised
   Weather resistant, UV Stabilised
   Stocked In: Anthracite, Chocolate Special Order Colours: White
   Made in Europe
   Matching Products: All other products in the Resin Rattan Range
- \* Only white table tops are covered under warranty for use in direct sunlight conditions. Tables with dark coloured tops should only be used









<sup>\*</sup>Warranty will not cover excessive fading if placed in direct sunlight.

<sup>\*</sup>Warranty will not cover excessive fading if placed in direct sunlight.



# Monaco Lounge Table







- Made of durable weather-resistant resin reinforced with glass fibre- will never unravel or rust! UV Protected
  Suitable for indoor and outdoor commercial use
  Dimensions: 930L x 550D x 470H
  Stocked in: Anthracite, Chocolate
  Special order colour: White

- Supplied unassembled
  The Monaco Lounge Table is designed for self assembly.
  See assembly video at www.youtube.com/watch?v=sUikbLgctew
  Made in Europe



### Ocean Side Table









- Suitable for indoor and outdoor
- commercial use Dimensions: 450W x 450D x 460H Unit Weight: 3kg Supplied unassembled easy to

- Weather resistant, UV Stabilised
- Stocked In: Anthracite, Black, Silver Grey,
   Taupe and White
   Made in Europe





### Orlando Table - 800x800







- Suitable for indoor and outdoor commercial use Made with an aluminium frame covered with UV stabilised polypropylene
- Dimensions:  $800W \times 800D \times 750H$
- Unit Weight: 14kg Supplied unassembled easy to assemble
- Weather resistant, UV Stabilised Stocked In: Anthracite, Chocolate Special Order Colours: White 4 x adjustable Feet

- Replaceable feet
- Matching Products: Orlando Table 1400x800, All Resin Rattan Range Products Made in Europe

### Orlando Table - 1400x800







- Suitable for indoor and outdoor commercial use
- Suitable for indoor and outdoor commercial use Made with an aluminium frame covered with UV stabilised polypropylene Dimensions: 1400W x 800D x 750H Unit Weight: 23kg Supplied unassembled easy to assemble Weather resistant, UV Stabilised Stocked In: Anthracite, Chocolate Special Order Colours: White 4 x adjustable Feet Replaceable feet Matching Products: Orlando Table 800 x 800 All Pagin Patton Pages Products

- Matching Products: Orlando Table 800x800, All Resin Rattan Range Products Made in Europe

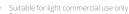












- 5 year structural warranty Dimensions: 1000W x 600D x 400H Made in Europe Stocked in: Black, Anthracite, Red, White, Mango & Taupe

- Stocked in: Black, Anthracitle, Red, White, Mango & Taupe
  Suitable for indoor and outdoor use
  Assembly required
  The Sky Lounge Table is produced with polypropylene reinforced with glass fiber
  obtained by means of the latest generation of air moulding technology
  Unit Weight: 7.3kg
  Weather resistant, UV Stabilised Will not fade under direct sunlight.
  excessive fading in a given period, refer to product warranties









### Sky Side Table - 600x500







- Suitable for light commercial use only 5 year structural warranty Dimensions: 600W x 500D x 400H
- Made in Europe
  Stocked in: Black, Anthracite, Red, White, Mango & Taupe
  Suitable for indoor and outdoor use

- Assembly required
  The Sky Side Table is produced with polypropylene reinforced with glass fiber obtained by means of the latest generation of air moulding technology Unit Weight: 4.5kg
  Weather resistant, UV Stabilised Will not fade under direct sunlight.

- excessive fading in a given period, refer to product warranties

### Sky Table







- Suitable for light commercial use only

- Suitable for light commercial use only 5 year structural warranty
  Available Sizes: 700x700SQ, 800x800SQ
  Unit Weights: 700x700-13.5kg, 800x800 14kg
  Made in Europe
  Stocked in: Black, Anthracite, White & Taupe
  Suitable for indoor and outdoor use
  Assembly required
  Produced with polypropylene reinforced with glass fiber obtained by means of the latest generation of air moulding technology
  Weather resistant, UV Stabilised Will not fade under direct sunlight.
  excessive fading in a given period, refer to product warranties



### Tequila Lounge Side Table - 450x450







- Suitable for indoor and outdoor commercial use Made of UV stabilised polypropylene Dimensions: 450W x 450D x 450H Unit Weight: 2.5kg Supplied unassembled easy to assemble

- Weather resistant, UV Stabilised
  Stocked In: Anthracite, Chocolate
  Special Order Colours: White
  Replaceable feet
  Matching Products: Tequila Lounge Coffee Table, All Resin Rattan Range Products
  Made in Europe



## Tequila Lounge Coffee Table - 920x530







- Suitable for indoor and outdoor commercial use

- Suitable for indoor and outdoor commerci Made of UV stabilised polypropylene Dimensions: 920W x 530D x 450H Unit Weight: 4.6kg Supplied unassembled easy to assemble Weather resistant, UV Stabilised Stocked In: Anthracite, Chocolate Special Order Colours: White Replaceable feet Matching Products: Tequilla Lounge Side Ta-

- Matching Products: Tequila Lounge Side Table, All Resin Rattan Range Products Made in Europe

### Tahiti Table - 1800x940







- Suitable for indoor and outdoo commercial use
- Suitable for indoor and outdoor commercial use Top: 5MM dark tempered glass top Frame: Aluminium frame covered with UV stabilised polypropylene Dimensions: 1800W x 940D x 750H Unit Weight: 32kg Supplied unassembled easy to assemble Weather resistant, UV Stabilised Stocked In: Anthracite, Chocolate Special Order Colours: White 4 x adjustable Feet Replaceable feet

- · Replaceable feet
- REPIACEOIDE REEL CATAS Tested Matching Products: Bali Table, All Resin Rattan Range Products Made in Europe







### Function Chair - Fabric TYPEAR WARRANT





- · Suitable for indoor commercial use only
- · Seat & Back: Cushion made with high resiliency foam. Quality fire retardant fabric
- Heavy duty 25mm square steel tube frame
- Dimensions: 440W x 530D x 930H x 460 Seat Height
- · Unit Weight: 7kg
- SWL: 150kg
- · Supplied assembled
- · Chair trolley available
- Stocked In: Dark Blue Fabric with Gold Fleck or Black Fabric with Gold Fleck
- · Replaceable feet





Black Fabric-Black Frame Blue Fabric-Black Frame



# Function Chair - Vinyl





- · Suitable for indoor commercial use only
- · Seat & Back: Cushion made with high resiliency foam. Quality fire retardant vinyl
- Heavy duty 25mm square steel tube frame
- Dimensions: 440W x 530D x 930H x 460 Seat Height
- · Unit Weight: 7kg
- SWL: 150kg
- · Chair trolley available
- · Stocked In: Black Vinyl with Silver or Black Frame
- · Replaceable feet
- · Made in China



Black Vinyl-Black Frame



## Chair Trolley 2 YEAR WARRANTY





- · Suitable for Duraseat Function Chairs
- Made with a strong durable fully welded steel frame and foam filled tyres
- Unit Weight: 15kg
- · Supplied assembled
- Stocked In: Black hammer tone
- · Replaceable tyres







### Manhattan Banquet Table







- · Suitable for indoor commercial use only
- · Top: High density durable polyethylene blow moulded top
- · Frame: Heavy duty steel frame
- · Dimensions: 1520DIA and 1800DIA x 740H
- · Unit Weight: 1520DIA: 25kg 1800DIA: 32kg
- · Supplied assembled
- · Easy folding leg system
- · Stocked In: White with powder coated grey frame
- Replaceable feet
- · Storage trolley available holds 12 tables
- Made in China



### Manhattan Banquet Table Trolley

- · Suitable for indoor commercial use only
- · Frame: Heavy duty steel frame
- · Unit Weight: 35kg
- · Replaceable castors
- Holds 12 Manhattan Banquet Tables
- · Made in China
- · Assembly at extra cost







### Manhattan Trestle Table







- · Suitable for indoor commercial use only
- · Top: High density durable polyethylene blow moulded top
- · Frame: Heavy duty steel frame
- · Dimensions: 1830x760 and 2420x760 x 740H
- · Unit Weight: 1830x760: 18kg 2420x760: 24kg
- Supplied assembled
- · Easy folding leg system
- · Stocked In: White with powder coated grey frame
- · Replaceable feet
- · Storage trolley available holds 20 tables
- · Made in China



### Manhattan Trestle Table Trolley

- · Suitable for indoor commercial use only
- Frame: Heavy duty steel frame
- · Unit Weight: 30kg
- Supplied unassembled easy to assemble
- · Replaceable castors
- · Holds 20 Manhattan Trestle Tables
- · Made in China
- · Assembly at extra cost











### Teak Collection

Teak Outdoor Furniture	. Page	183
Wicker Outdoor Furniture	. Page	191







LOMBOK Chair with Cushions

Item No. Length Width Height Finish
201 81cm 85cm 80cm Smooth



**LOMBOK Two Seater Sofa with Cushions** 

Item No.LengthWidthHeightFinish202146cm85cm80cmSmooth



LOMBOK

Three Seater Sofa with Cushion

Item No.LengthWidthHeightFinish203211cm85cm80cmSmooth



LOMBOK
Ottoman with Cushions

Item No. Length Width Height Finish 204 65cm 65cm 45cm Smooth



Lounger with Arms & Stool

Item No.DescriptionLengthWidthHeightFinish414Lounger76cm82cm99cmSmoothStool58cm53 cm40cmSmooth







**Lounger**Item No. Length Width Height Addition

 412
 200cm
 65cm
 35cm

 412C
 200cm
 65cm
 45cm
 with Cushions



### Lounge with Cushions

Item No.LengthWidthHeightFinish4121203cm73cm86cmSmooth4121C180cm70cm12cm







DAYBED Lounge with Cushions

 Item No.
 Length
 Width
 Height
 Finish

 4120RWW
 233cm
 90cm
 86cm
 Rustic White Wash

DAYBED Chair with Cushions

 Item No.
 Length
 Width
 Height
 Finish

 4125RWW
 90cm
 74cm
 74cm
 Rustic White Wash





DAYBED Lounge with Cushions

Item No.LengthWidthHeightFinish4120233cm90cm86cmSmooth

DAYBED Chair with Cushions

Item No.LengthWidthHeightFinish412590cm74cm74cmSmooth





#### KINGSTON Bench

Item No.	Length	Width	Height	Seats	Finish
323	120cm	59cm	94cm	2	Smooth
310	150cm	59cm	94cm	3	Smooth
309	180cm	59cm	94cm	4	Smooth



### HERITAGE

#### Bench

Item No.	Length	Width	Height	Seats	Finish
317	120cm	71cm	101cm	2	Smooth
318	150cm	71cm	101cm	3	Smooth
319	180cm	71cm	101cm	4	Smooth



### GRAND CAYMAN

#### Bench

Item No.	Length	Width	Height	Seats	Finish
307	135cm	56cm	45cm	2	Smooth
306	165cm	56cm	45cm	3	Smooth
305	195cm	56cm	45cm	4	Smooth



#### Bench

Item No.	Length	Width	Height	Seats	Finish
314	120cm	71cm	101cm	2	Smooth
315	150cm	71cm	101cm	3	Smooth
316	180cm	71cm	101cm	4	Smooth









#### MONTEGO **Dining Table**

Item No.	Length	Width	Height	Seats
820	80cm	80cm	75cm	4
861	100cm	100cm	75cm	4
847	150cm	150cm	75cm	8



Item No.	Length	Width	Height	Seats
848	150cm	80cm	75cm	6
849	180cm	80cm	75cm	8
843	150cm	100cm	75cm	6
864	180cm	100cm	75cm	8
842	210cm	100cm	75cm	8
874	240cm	100cm	75cm	10



MONTEGO Bar Table

100cm 885 60cm 100cm



KINGSTON Chair

Length Width Height Finish 47cm 59cm 94cm Smooth



KINGSTON Chair with Arms

Width 59cm Height Finish 94cm Smooth



FLINDERS Chair with Arms

Length Width Height Finish 58cm 64cm 87cm Smooth



MONTEGO Bar Stool

877 45cm 45cm 75cm Smooth



MADEIRA Folding Chair Length Width Height Finish 47cm 61cm 93cm Smooth



MADEIRA Folding Chair with Arms Length Width Height Finish 57cm 61cm 93cm Smooth







#### FLINDERS WICKER Chair with Arms

Hand Woven Wicker & Teak

Item No. Length Width

6425 58cm 64cm

Height Finish 87cm Smooth



FLINDERS GREY WICKER Chair with Arms

Item No. Length

Hand Woven Grey Wicker & Teak Hand Wover
Length Width Height Finish Item No. Length
58cm 64cm 87cm Smooth 6425RWW58cm 6 58cm



#### FLINDERS WICKER RWW

Chair with Arms

Hand Woven Wicker & Rustic White wash Teak Height Finish Width . 64cm Rustic White wash 87cm



#### PAMAMA Backless Bench

	_			-	
Item No.	Length	Width	Height	Seats	Finish
301	45cm	41cm	46cm	1	Smooth
320	90cm	41cm	46cm	2	Smooth
304	120cm	41cm	46cm	2	Smooth
303	150cm	41cm	46cm	3	Smooth
302	180cm	41cm	46cm	4	Smooth
300	210cm	41cm	46cm	4	Smooth



Coffee Table

Item No.	Length	Width	Height	Finish
810RWW	90cm	55cm	45cm	Rustic White Wash
809RWW	135cm	65cm	45cm	Rustic White Wash



#### Coffee Table

Item No.	Length	Width	Height	Finish
810	90cm	55cm	45cm	Smooth
809	135cm	65cm	45cm	Smooth



### Folding Coffee Table



### Coffee Table

211	50cm	50cm	45cm	Smooth
Item No.	Length	Width	Height	Finish







ALEXANDER Dining Table

Item No.	Length	Width	Height	Seats	Finish
8241RWW	240cm	110cm	75cm	10	Rustic White Wash
8240RWW	300cm	110cm	75cm	12	Rustic White Wash







6581 Florence Deluxe dining chair



6580 Florence Deluxe dining Arm chair



6425 Casablanca dining Chair



6561 Admiral Dining Chair



2131 Florence 1 Seat lounger



2132 Florence 2 Seat lounger



2133 Florence 3 Seat lounger





8061 Florence table 50x50



8062 Florence table 60x60



8063 Florence Low dining 1350x65x60H



8068 Florence table 80x80







6500 Venice Deluxe Dining chair



2121 Venice 1 seat lounge 76Wx90Hx73D



2122 Venice 2 Seat Lounge 140Wx90Hx73D



2123 Venice 3 Seat Lounge 206Wx90Hx73D



8063 Venice Low dining 1350x65x60h



8061 Venice Coffee 50x50



8068 Venice table 80x80



8062 Venice Coffee 60x60



4025 Venice wicker sun bed



2124 Venice Ottoman 75x75x45H



**6561 Venice Admiral Dining Chair** 



6560 Venice Admiral Bar chair 70H













Accent - Desking



#### PANEL END DESK

Top: Melamine 25mm Thickness
Side/ Square Corners: Melamine 25mm Thickness
Adjustable Feet

CODE	DIMENSION
IFDE1206	1200W x 600D x 725H
IFDE1207	1200W x 750D x 725H
IFDE1507	1500W x 750D x 725H
IFDE1807	1800W x 750D x 725H
IFDE1809	1800W x 900D x 725H
IFDE2109	2100W x 900D x 725H
OPTION	Fully Assembled



#### FIXED PANEL END DESK RETURN

Top: Melamine 25mm Thickness
Side/ Square Corners: Melamine 25mm Thickness
Adjustable Feet
Can be Assembled & Fitted to Left or Right Side

CODE	DIMENSION
IFFR0904	900W x 450D x 725H
IFFR0906	900W x 600D x 725H
OPTION	Fully Assembled



Other Colours Available see page 60



#### BOAT SHAPED BOARD TABLE

Top: Melamine 25mm Thickness
Base: Melamine 25mm Thickness
Adjustable Feet
Double Modesty 'H' Base

CODE	DIMENSION
IFBOTB24	2400W x 1200D x 725H
OPTION	Fully Assembled

#### ROUND TOP TABLE

Top: Melamine 25mm Thickness
Base: Cross Base Melamine 25mm Thickness
Adjustable Feet

CODE	DIMENSION
IFRDTA09	Ø900 x 725H
IFRDTA12	Ø1200 x 725H
OPTION	Fully Assembled

### Accent - Workstation





#### 2 PIECE RADIAL WORKSTATION

Top: Melamine 25mm Thickness
Side/ Square Corners: Melamine 25mm Thickness
600mm Deep Left or Right Side Return
2 Cable Holes & Adjustable Feet

	CODE	DIMENSION
	IFWSLH	1800W x 750D
		1800W x 600D x 725H
	IFWSRH	1800W x 750D
		1800W x 600D x 725H
	OPTION	Fully Assembled

### 3 PIECE SPLAY WORKSTATION

Top: Melamine 25mm Thickness

1 Cable Hole

Side/ Square Corners: Melamine 25mm Thickness
Adjustable Feet

CODE	DIMENSION
IF3PWS1506	1500W x 1500W x 600D x 725H
IF3PWS1806	1800W x 1800W x 600D x 725H
IF3PWS1807	1800W x 1800W x 750D x 725H
OPTION	Fully Assembled





#### 2 SMALL DRAWERS

Fixed Storage Unit No Lock
Fits Under Desk/ Workstation/ 600D Return
\*Partially Assembled in Carton\*

CODE	DIMENSION
IFFPS	404W x 505D x 297H
OPTION	Fully Assembled

### 1 SMALL DRAWER + 1 FILE DRAWER

Fixed File Storage Unit
Fits Under Desk/ Workstation/ 600D Return
Includes Master-Key Lock

CODE	DIMENSION
IFFP2L	404W x 505D x 445H
OPTION	Fully Assembled

#### 3 SMALL DRAWERS

Fixed Storage Unit
Fits Under Desk/ Workstation/ 600D Return
Includes Master-Key Lock
\*Partially Assembled in Carton\*

CODE	DIMENSION
IFFP3L	404W x 505D x 445H
OPTION	Fully Assembled

## Accent - Buffet & Bookcase









#### SLIDING DOOR BUFFET

Solid Back + 25mm Top Includes Master- Key Lock Adjustable Shelves Adjustable Feet

CODE	DIMENSION
IFBUSL12 (2 Doors + 2 Shelves)	1200W x 450D x 725H
IFBUSL15 (2 Doors + 2 Shelves)	1500W x 450D x 725H
IFBUSL18 (2 Doors + 2 Shelves)	1800W x 450D x 725H
OPTION	Fully Assembled

#### HINGED DOOR BUFFET

Solid Back + 25mm Top Includes Master- Key Lock Adjustable Shelves Adjustable Feet

CODE	DIMENSION
IFBUHGL09 (2 Doors + 1 Shelf + 1 Lock)	900W x 450D x 725H
OPTION	Fully Assembled

#### OPEN BOOKCASE

Solid Back + 25mm Top & 18mm Side Adjustable Shelves with Cliphook Support Adjustable Feet

CODE	DIMENSION
IFBC09 (1 Shelf)	900H x 900W x 300D
IFBC12 (2 Shelves)	1200H x 900W x 300D
IFBC15 (3 Shelves)	1500H x 900W x 300D
IFBC18 (4 Shelves)	1800H x 900W x 300D
IFBCSH	Extra Shelf
OPTION	Fully Assembled





#### 2 SMALL DRAWERS + 1 FILE DRAWER

Mobile Storage Unit Includes Master-Key Lock \*Partially Assembled in Carton\*

CODE	DIMENSION
IFMP3L	406W x 510D x 670H
OPTION	Fully Assembled

#### 4 SMALL DRAWERS

Mobile Storage Unit Includes Master-Key Lock \*Partially Assembled in Carton\*

CODE	DIMENSION
IFMP4L	406W x 510D x 670H
OPTION	Fully Assembled

#### CABINET - 4 FILE DRAWERS

25mm Top/ 18mm Side & Drawer Front Full Extension Runners with Adjustable Feet Includes Master-Key Lock \*Partially Assembled in Carton\*

	•
CODE	DIMENSION
IFFC4L	1200H x 465W x 505D
OPTION	Fully Assembled

### Accent - Cupboard & Hutch







#### STATIONERY CUPBOARD

Solid Back + 25mm Top & 18mm Side 2 Full Hinged Doors with Master- Key Lock 4 Adjustable 25mm Shelves Adjustable Feet

CODE	DIMENSION
IFSCL09	1800H x 900W x 450D
OPTION	Fully Assembled

### STORAGE CUPBOARD/ BOOKCASE

Solid Back + 25mm Top & 18mm Side
2 Half Hinged Doors with Master- Key Lock
2 Adjustable 25mm Shelves (Bookcase)
1 Adjustable 25mm Shelf (Cupboard)
Adjustable Feet

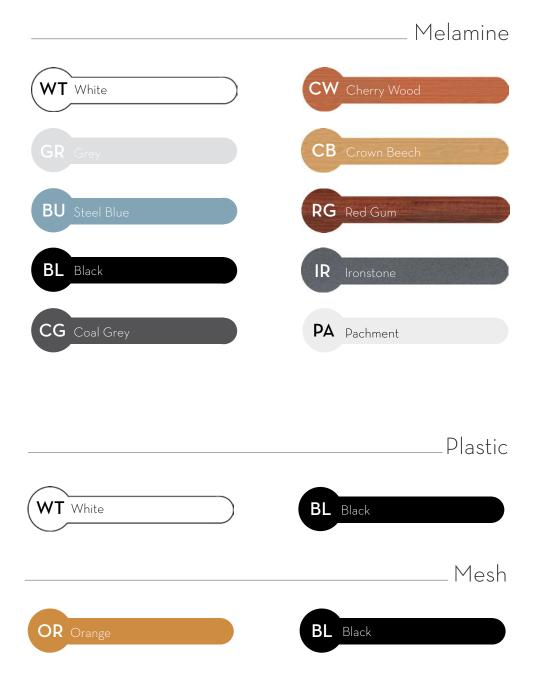
CODE	DIMENSION
IFCPBC	1800H x 800W x 450D
OPTION	Fully Assembled

#### ADJUSTABLE SHELF HUTCH

Solid Back + 25mm Top & 18mm Side Adjustable 25mm Shelves Plastic Corner Connectors

CODE	DIMENSION
IFHU12 (4 Shelves)	1200W x 300D x 1075H
IFHU15 (4 Shelves)	1500W x 300D x 1075H
IFHU18 (4 Shelves)	1800W x 300D x 1075H
OPTION	Fully Assembled

# COLOR SWATCH





### Warranty period for chairs, lounges and tables



Weight rating for individual chairs, lounges and tables\*



Fully imported Chairs, lounges, tables, parts and components.



The Performance criteria adopted for certification by Furntech is based on Australian standards, e.g. Level 6 - Severe commercial and heavy industrial.\*

\*Weight limits are self-rated by Style Ergonomic Australia. AFRDI approved chairs are normally rated to 110kg.



Furntech is an independent not-for-profit technical organisation providing standards, testing product certification and research for buyers and sellers of furniture.



ARFDI rating for multi shift use and 160kg weight limit.



BIFMA is a third-party certification program that provides manufacturers with valuable feedback for evaluating the environmental, human, and social impacts of their furniture products for manufacturing, facility, and organisation.

# **LECTURE** Seating






























































<sup>\*</sup>All measurements are in millimetres For the whole lecture range please refer to our general catalogue

# **LAB** Seating






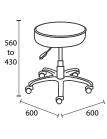




















FOR A MORE COMPREHENSIVE RANGE OF TASK CHAIRS AND DESKS

Visit our website at www.quicksew.com.au

# **EXECUTIVE** Seating


























FOR A MORE COMPREHENSIVE RANGE OF TASK CHAIRS AND DESKS

Visit our website at www.quicksew.com.au









SHOWROOM OPEN: Monday - Friday 8.00am to 5.00pm 16 Bradwardine Road, Bathurst NSW 2795

Freecall 1800 065 068
Email: reception@quicksew.com.au
www.quicksew.com.au