





INTRODUCTION	Page 3
ISO Accreditation	
	Ţ,
CAPABILITY STATEMENT	Page 7
Company Profile - Hospitals /Health	Page 15
The Quicksew eQuote System	_
TRACKING & BEDSCREENS	Page 21
Tracking	Page 22
Bedscreens	Page 25
Fabrics	Page 26
Shower Curtains	Page 32
BLINDS & CURTAINS	Page 33
Roller Blinds	Page 35
Vertical, Venetian & Panel Glide Blinds	
Roman & Pleated Blinds	
Curtains	9
Pelmets	9
ACOUSTIC SOLUTIONS	o contract of the contract of
MEDICAL / BARIATRIC SEATING	
CHAIRS	<u> </u>
Timber Chairs	•
Metal Chairs	<u> </u>
	<u> </u>
Bar Stools	<u> </u>
Beam Seating	
LOUNGES	<u> </u>
Lounges - Arm Chairs	<u> </u>
Lounges	<u> </u>
Benches /Ottomans	9
Banquette Seating	o contract of the contract of
BEDROOM	9
Bedside Tables	_
Over-bed Tables	9
TABLES	Page 89
Tables - Dining	Page 90
Tables - Task / Activity	Page 91
OUTDOOR	Page 92
Chairs & Stools	Page 93
Resin Rattan Seating	Page 108
Sunloungers	Page 113
Mykonos Range	
Table Tops	
Table Bases	9
Tables	
Function Tables & Chairs	_
Teak & Wicker Outdoor Collection	_
OFFICE	
Office Furniture	<u> </u>
	_
Express Range	
Locally Upholstered	rage 1/4



INTRODUCTION

Quicksew established in 1977 is recognized as the market leader in providing furniture and soft furnishing products for hospitals, health and aged care facilities. Quicksew offers a specialized interior service in the selection of appropriate products for your needs at a competitive price to suit your budget. Quicksew uses low maintenance and resilient products that are fully launderable, comply with fire regulations and create a beautiful and practical environment.

The team at Quicksew will work with you on co-ordinating colour schemes, incorporating window furnishings, upholsteries, bedthrows, bedscreens, paint selections and floor coverings.

Major completed projects include:

Royal North Shore Hospital Sydney Orange Hospital ACT Women's & Children's Hospital Canberra Pindara Private Hospital QLD Royal Children's Hospital Melbourne Columbia Aged Care Hakea Grove Aged Care Twilight Aged Care The Whiddon Group Tea Gardens Aged Care

Curtains • Blinds • Tracking • Privacy Screens • Bedspreads • Furniture • Soft Furnishings • Interior Design • Concept Creation











Furniture

ISO Accreditation

Approved NSWBuy Supplier

Quicksew would appreciate the opportunity to be added to your resource library. We are able to provide either a hard or digital copy of our catalogue depending on your requirements.

To view our range or request a copy of our catalogue visit our website or contact our dedicated sales teams, they are always on hand to assist with your current or future requirements

FOR A MORE COMPREHENSIVE PRODUCT RANGE

Visit our website at www.quicksew.com.au

www.quicksew.com.au Page 3 Freecall 1800 065 068





Quicksew Pty Ltd

Best Practice Certification Pty Ltd has assessed the above company as complying with the following management system standard requirements at the address shown.

> Standard: ISO 9001:2015 Quality Management System Requirements

Scope of Certification: Quicksew is a manufacturer and installer of bespoke residential and

commercial window furnishings (i.e. roller blinds, venetian blinds and curtains). Quicksew is a supplier of fit for purpose fixed furniture/fittings and equipment (FFE) including fabrics, curtains, blinds, artwork, bedspreads, shower curtains, privacy curtains and accessories to aged care facilities, hospitals, commercial buildings, schools and higher education facilities, motels, apartments and

residential projects.

Head Office Address: 16, Bradwardine Rd, Bathurst, NSW 2795, Australia

Initial Certification Date: 09/10/2019

> Issue Date: **Expiry Date: Certificate Number:** 11/10/2019 09/10/2022* 63087618639Q



CERTIFICATION APPROVED:

Kobi Simmat **Managing Director Best Practice Certification Pty Ltd**

Suite 2. Level 2. Building B 122-126 Old Pittwater Road Brookvale NSW 2100

1300 402 602







* Subject to regular surveillance audits





Quicksew Pty Ltd

Best Practice Certification Pty Ltd has assessed the above company as complying with the following management system standard requirements at the address shown.

Standard: ISO 14001:2015 Environmental Management System Requirements

Scope of Certification: Quicksew is a manufacturer and installer of bespoke residential and

commercial window furnishings (i.e. roller blinds, venetian blinds and curtains). Quicksew is a supplier of fit for purpose fixed furniture/fittings and equipment (FFE) including fabrics, curtains, blinds, artwork, bedspreads, shower curtains, privacy curtains and accessories to aged care facilities, hospitals, commercial buildings, schools and higher education facilities, motels, apartments and

residential projects.

Head Office Address: 16, Bradwardine Rd, Bathurst, NSW 2795, Australia

Initial Certification Date: 09/10/2019

 Issue Date:
 Expiry Date:
 Certificate Number:

 11/10/2019
 09/10/2022*
 63087618639E



CERTIFICATION APPROVED:

Kobi Simmat

Managing Director Best Practice Certification Pty Ltd



p» 1300 402 602

w» https://bestpracticecertification.com.au











Quicksew Pty Ltd

Best Practice Certification Pty Ltd has assessed the above company as complying with the following management system standard requirements at the address shown.

Standard: AS/NZS 4801:2001 OH&S Management System Requirements

Scope of Certification: Quicksew is a manufacturer and installer of bespoke residential and

commercial window furnishings (i.e. roller blinds, venetian blinds and curtains). Quicksew is a supplier of fit for purpose fixed furniture/fittings and equipment (FFE) including fabrics, curtains, blinds, artwork, bedspreads, shower curtains, privacy curtains and accessories to aged care facilities, hospitals, commercial buildings, schools and higher education facilities, motels, apartments and

residential projects.

Head Office Address: 16, Bradwardine Rd, Bathurst, NSW 2795, Australia

Initial Certification Date: 09/10/2019

 Issue Date:
 Expiry Date:
 Certificate Number:

 11/10/2019
 09/10/2022*
 63087618639S



CERTIFICATION APPROVED:

Kobi Simmat Managing Director Best Practice Certification Pty Ltd

JAS-ANZ

AS/NZS4801

MANAGEMENT SYSTEM

122-126 Old Pittwater Road Brookvale NSW 2100

Suite 2. Level 2. Building B

p» 1300 402 602

w» https://bestpracticecertification.com.au

* Subject to regular surveillance audits



Company Profile

From concept, through to design and completion, Quicksew provides high quality, beautiful, functional furniture and soft furnishings for your project, on time and within budget.

About Quicksew

Quicksew was established in 1977 by the White family as a soft furnishings manufacturer and has since developed into a nationwide concept, design and installation specialist of furniture and soft furnishings for a range of industry sectors including:

- Health and Aged Care:
- Commercial and Building:
- Educational; and
- Hospitality sectors.

In the 40 years of trading, we have gained industry knowledge and experience that we share with key decision makers and industry stakeholders through personal consultations, trade shows and exhibitions.

Our dedicated Sales & Marketing Team and Operations Team offer professional and informative concepts, design solutions, manufacture, and delivery from single item products to complete design and fit-out of furniture, window treatments, fittings and soft furnishings for new builds, renovations and refurbishments. We work within the customer's time and budget constraints to deliver products and service of the highest quality and excellence.

Our focus on providing excellent service is driven by our commitment to working with new and existing customers to help them create beautiful and functional spaces to enhance the experience of the individuals who use them.

Location and Service Area.

With the Quicksew head office and factory located in Bathurst in the Central West of NSW, our service provision extends to Queensland, NSW, ACT, Victoria and beyond. Our Sales Team will travel anywhere in Australia to introduce our business and work with customers. We arrange personal visits to ensure that we gain the best possible background knowledge to create a design concept that is unique. We do not just supply, deliver and install products, we help our customers make appropriate and practical choices. Our service is customised to meet individual needs and requirements using the latest design trends, textiles and products to create beautiful functional environments that are safe, aesthetically pleasing and financially viable.



Capability Statement

Mission Statement

"To maintain our position as a leading manufacturer of curtains, blinds and soft furnishings, concept creator and supplier by continually enhancing and updating our product range and level of service to provide customers with unique and functional spaces."

To help us achieve our mission statement, we aim to:

- Provide the latest product information and technology
- Create schemes that are aesthetically pleasing yet functional that work within the customer's budget
- Manufacture curtains, blinds and soft furnishings of exceptional quality and finish
- Support Australian made furniture manufacturers as a priority
- Source and supply only the finest quality furniture that is durable, stylish and comfortable using resilient fabrics of the latest design
- Work within an Integrated Management System framework as a commitment to the International Standards for Quality Management ISO 9001:2015; Environmental Management ISO 14001:2015; and AS/NZS 4801:2001 Australian/New Zealand Occupational Health & Safety.

Continual research to find new suppliers and the latest advancements in products ensures that Quicksew is a leading supplier of furniture and soft furnishings. Constant contact with suppliers keeps us up to date with any advancements in product technology, performance and manufacturing.

Consultation, Supply and Installation Process

Quicksew is committed to building great relationships and offering personal attention to new and existing customers. The following procedure outlines the Quicksew process from initial customer contact to delivery and installation of product.

Step 1. Initial contact

Customers can contact Quicksew in person by visiting our Head Office Showroom in Bathurst or by telephone, email or via our website - www.quicksew.com.au. Our sales and marketing team actively seek out new and existing customers through email, telephone and personal contact.

Step 2. Introduction to Quicksew services and site consultation

A Quicksew representative arranges an appointment to meet with the prospective client to introduce our products and services utilising our catalogue, product samples and website. They will engage in discussion about site specifications, budget and any initial customer design ideas. We listen to the customer's requirements and needs so that we may supply the best product options that are fit for purpose.

Step 3. Sharing of information - Site plans, schedules and timeframe

Information is shared in person, online, via telephone, video conferencing and through emails. The customer will be asked for all available information about the site including plans/drawings, schedules/design brief or specifications and the timeframe for works completion.

Step 4. Estimating & quoting - quantifying & preliminary pricing

Based on the design brief, our estimating staff quantify products and fabrics and work out a preliminary quote that best reflects the customer's needs within budget. This is taken back to the customer for discussion and approval.

Step 5. Design concept & colour boards

Our design team put together colour and design concepts that reflect the look & feel that the customer is trying to achieve. Fabrics and products are showcased on colour boards as a visual representation of the initial quote. During the presentation, we seek feedback from the customer and offer alternatives and solutions before a decision is made.

www.quicksew.com.au Page 8 Freecall 1800 065 068



Step 6. Final quote & customer commitment - Letter of Intent/Purchase Order

Once the final colour, fabric and product selections have been made, the final quote is sent to the customer for approval and supply timeframes discussed again. The customer then accepts the quote and commits to the sale.

Step 7. Handover to production

Upon receipt of either a letter of intent or purchase order, the quote is handed over to the Operations Department where it is entered as a sale and a deposit invoice raised and sent to the customer. The Operations Manager will contact the customer to arrange a final check measure. The project timeframe, site access and currency of plans will be discussed with the customer at this point.

Step 8. Ordering & manufacturing

Once the deposit has been received, the quoted products are ordered and manufactured. The customer will be notified if there are any supply issues regarding fabrics or product and if necessary, an alternative product offered. During the manufacturing and receival of goods, all products are inspected for quality assurance to make sure they meet specifications. Furniture is stored at Quicksew's freight facility until all items on the quote are complete and ready for delivery.

Step 9. Delivery & installation

The Operations Manager will contact the site to arrange a suitable and convenient time for installation of window treatments and the delivery of furniture. Please note that the extent of furniture placement is dependent upon the initial agreement during consultation and acceptance of the quote terms and conditions.

Company Details

Company/trading name:	Parklane Interiors Australia Pty trading as Quicksew
ABN:	63 087 618 639
Date of company formation:	1977
Number of employees:	16 full-time staff and 4 casuals
Address:	16 Bradwardine Rd Bathurst NSW 2795
Contact details	Jonathan White Managing Director 16 Bradwardine Rd Bathurst NSW 2795 Phone: 02 6332 2144 Email: jwhite@quicksew.com.au
Liability status:	Proprietary Company
Details of owner:	Jonathan & Margaret White
Accountancy representation:	Pigot Miller Wilson Accountants and Advisors

www.quicksew.com.au Page 9 Freecall 1800 065 068



Core Competencies & Organisational Achievements

To ensure ongoing quality of service and products, Quicksew implements an Integrated Management System and has achieved Best Practice certification for compliance with the three major International Standards for quality, safety and the environment.

ISO 9001:2015 - Quality Management System

ISO 4801:2001 – OH&S Management System

ISO 14001:2015 - Environmental Management System



Statements of Certification for each Standard included herein.

ISO Standards

The International Organisation for Standardisation (ISO) is an international standard-setting body composed of representatives from various national standards organisation. ISO International Standards ensure that products and services are safe, reliable and of good quality. For business, they are strategic tools that reduce cost by minimising waste and errors and increasing productivity.

By doing this, we have made a commitment that our company adheres to the requirements of the standards and takes into account

- the Quality Assurance and Management of business operations;
- the Environmental Aspects of the business to ensure we minimise or eliminate potential environmental impacts whilst maximising improvement and efficiency in the workplace; and
- the WHS hazards of the business to ensure we minimise or eliminate potential workplace injury and illness whilst maximising improvement and efficiency in the workplace.

NSW Government Accredited Supplier

Quicksew is an approved supplier for NSW Government institutions and facilities through their NSWBuy Portal.





Personnel Profile

rersonner Frome	
Jonathan White Managing Director Margaret White Executive Secretary	Present owner and operator, Jonathan White has been Managing Director since 2000 when he bought the business from his brother. He and his wife Margaret, have built the business from a small manufacturer for the domestic and commercial market, to a leading manufacturer and supplier of curtains, blinds, furniture and accessories for hospitals, aged care facilities, schools, large scale commercial projects and hotel/motels. It is Jonathan's understanding of, and expertise in the industry that has driven the growth of the business.
Gaylene Anderson Operations Manager	Gaylene joined the Quicksew team in February 2015. Her experience in project management and site knowledge ensures high levels of management and involvement in all operational aspects of the business.
Reception	Inward correspondence whether by telephone or email is directed through reception. Enquiries and business is directed to the relevant staff member for action or follow up.
Sales, Marketing & Estimating Team 8 staff members Residential Commercial Health and Ageing	The Quicksew Sales Team continuously engage all stakeholders in meaningful consultation and communication about the latest technology and developments in products, design solutions and manufacturing. They work with the customer to provide information about single item products or the complete design and fit-out of furniture, window treatments, fittings and soft furnishings for new builds, renovations and refurbishments. Our sales team work within the customer's specifications, time and budget constraints to supply products and service of the highest quality and excellence. Their focus is to build and maintain relationships with key people including Head Office contacts, Architects, Facility Managers and Procurement Officers. Utilising their knowledge of product and fabrics, the Estimating Team correlates the information gathered through consultation with the customer and Sales Team to work out the costs of supply and installation. All prospective customers receive a detailed quote which is emailed, posted or hand delivered depending on the customer's expectations and requirements.
Operations and Production 9 staff members	Operations and Production Staff are responsible for the purchasing, ordering of raw materials, manufacturing, delivery and installation of customer orders. Working within Quicksew's Quality Management System ensures that products are manufactured, supplied and delivered to specification and of the finest quality and standard. Customer liaison is key to successful completion of projects and all communication is directed through the Operations Manager.
Installation Team	Supervised by the Operations Manager, products are installed by experienced and capable technicians and tested on site. Upon completion of

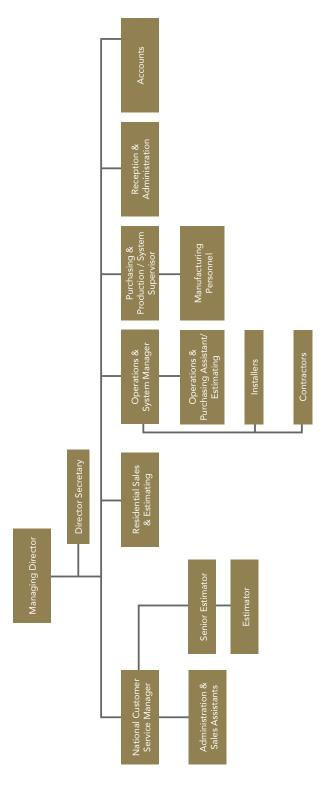
www.quicksew.com.au Page 11 Freecall 1800 065 068

rienced and capable technicians and tested on site. Upon completion of

installation, products are signed for by the customer.



Quicksew Organisation Chart





Products & Services

Quicksew has a proven reputation for the provision of versatile window furnishings, soft furnishings and furniture for hospitals, health and aged care facilities, commercial premises, educational facilities, hotel/motels, serviced apartments and resorts.

Quicksew Manufactured Products

Quicksew manufactures products of the highest quality using an extensive variety of innovative and stylish fabrics to suit any budget or application, and includes the following range of products:

Curtains – curtains, stage curtains, pelmets, swags and tails, bedscreens and shower curtains Blinds – chain drive or motorised roller blinds, Roman blinds and hand drawn vertical blinds Soft furnishings – bedthrows, bed runners, valances, indoor and outdoor cushions

Our great rapport with fabric manufacturers and suppliers ensures that we have access to the latest technological developments available, such as:

- acoustic management,
- thermal performance,
- infection control; and
- digital printing technology

Outsourced Products

We also offer an extensive range of window treatments and soft furnishings through sourcing and supplying products from other leading industry manufacturers and wholesale suppliers, which include

- Curtain tracks including standard window track, S Wave systems, stage tracks and motorised tracks
- Hospital tracks including quick release and anti-ligature systems, IV tracks and shower tracks
- Venetian blinds both timber and PVC
- Panel glides
- Shutters & awnings
- Bed Linen and manchester including bedspreads either quilted or non-quilted, quilt inserts, sheets, pillows, pillowcases, blankets, mattress protectors and shower curtains
- Accessories such as lamps and lighting, mirrors, artworks and ornaments

Quicksew is a preferred supplier for the following manufacturers of window covering systems:

- Verosol roller binds, roman blinds, venetian blinds, and pleated blinds
- Vertilux roller blinds
- Helioscreen roller blinds and outdoor awnings

Furniture

We source exceptional quality indoor and outdoor furniture and work closely with Australian manufacturers to provide furniture that is fit-for-purpose, stylish and comfortable. We can adapt existing designs to meet special needs. Our range includes -

- Medical & bariatric products
- Bedroom sets including matching head & footrest, bedside tables, chest of drawers and mattresses
- Beds standard or specialist beds and accessories
- Lounges, chairs, ottomans, dining settings, occasional tables and furniture
- Office furniture, task chairs & beam seating
- Outdoor chairs and tables



Capability Statement

Services Offered

Our services include:

- Consultation with customers and industry stakeholders regarding the choice of colour palette and design concept presentation of design concepts to stakeholders and key personnel.
- Assistance with fabric and furniture selection that is fit for purpose, resilient, low maintenance, easy to clean, complicit with fire, health and safety regulations and environmentally conscious.
- Manufacturing of curtains, blinds and soft furnishings; purchasing of specialist indoor and outdoor furniture and products; and coordination of product delivery, project installation and fit-out.

View the entire Quicksew range or download our catalogue on our website www.quicksew.com.au.

Contact Details

Please see our contact details below:

Head Office:

16 Bradwardine Rd Bathurst NSW 2795 Phone: 02 6332 2144

Reception	reception@quicksew.com.au
Jonathan White	jwhite@quicksew.com.au
Aaron White	awhite@quicksew.com.au
Janine Cox	jcox@quicksew.com.au
Gaylene Anderson	ganderson@quicksew.com.au
Samantha Mossman-Rilev	srilev@auicksew.com.au



Quicksew secured the contract for the supply of all blinds, tracking and bedscreens for the project as a result of not only a competitive tender, but also a most thorough and professional attention to detail and presentation of their tender package.

..... Quicksew's advice and willingness to assist the Project Interior Designers regarding fabric selection and design of the bedscreens including development of numerous prototypes was invaluable."

> Carinne Watson Health Facility Planner, THIESS PTY LTD



COMPANY PROFILE - Hospitals / Health

Quicksew has a proven reputation for the provision of soft furnishings and furniture for hospitals and health care facilities including complete fit outs and refurbishments, supplying resilient, low maintenance products that are fit for purpose, fully launderable, comply with fire regulations and create an attractive, tranquil and practical environment for staff and patient care.

Quicksew would like to be placed on your register for future projects or refurbishments. With our industry knowledge we would be most happy to price any requirements you have for your project.

• Blinds • Bedscreens • Furniture • Tracking • Curtains • Sofas and Chairs



Project: Royal North Shore Hospital

Client: Thiess



Project: Royal North Shore Hospital

Client: Thiess



Project: Prince of Wales Neurosciences Randwick Client: Richard Crookes Constructions



Project: Medica Centre Client: Hansen Yuncken



Project: Royal Prince Alfred Client: Richard Crookes Constructions



Project: Royal Childrens Hospital

Client: Lend Lease

www.quicksew.com.au Page 16 Freecall 1800 065 068



COMPANY PROFILE - Hospitals / Health

Our Projects

Royal North Shore Hospital

ACT Health Supply

ACT Womens and Childrens Hospital

Albury Wodonga Private Hospital

Allcare Medical Centre Annerley Skin Clinic Armidale Hospital

Armidale Private Hospital

Balranald Hospital Baringa Private Hospital

Bathurst Ambulance Station

Bathurst Base Hospital Bawrunga GP Super Clinic

Belconnen Health Centre Belmont Hospital

Berkley Vale Private Bicentennial Eye Hospital

Blacktown Hospital Blacktown MRC

Bloomfield Hospital, Orange Bloomfield Pine Lodge

Boorowa Hospital **Bowral Hospital** Braidwood Hospital Braidwood MPS Bulahdelah Hospital

Bulli Hospital & Aged Care Centre of

Excellence

Cairns Private Hospital Calvary Health Kogarah Calvary Private Hospital Campbelltown Hospital

Campbelltown Private Hospital

Canberra Hospital

Castlecrag Private Hospital

Concord Hospital Coolah Hospital Cooma Hospital Coonamble Hospital Cowra Hospital Cowra Medical Centre Dubbo Hospital Dubbo Mental Health Dubbo Private Hospital

Dudley Private

Dunedoo Health Service Eugowra Hospital

Fight Cancer Foundation Albury Garvan Institute of Medical Research

Genesis Cancer Care QLD Gilgandra Medical Gosford Hospital Gosford Private Hospital

Greater Southern Area Health Service

Greater Western Area Health Service

Greenslopes Private Hospital

Griffith Base Hospital Harden District Hospital

Harden Multi Purpose Service

Health One Blayney

Healthscope

Hillcrest Rockhampton Private Hospital

Hills Private hospital Hirondelle Private Hospital Hornsby Ku-ring-gai Hospital Hunter Aust Skin Cancer Clinic Hunter New England Area Health Hunter New England Health Hurstville Private Hospital

IPN Darwin IPN Gungahlin IPN Ipswich, QLD IPN Kingborough, TAS IPN Kingswood

IPN Mermaid Beach, QLD

IPN Neutral Bay IPN Nerang QLD IPN Noble Park VIC **IPN** Prospect

IPN Recliffe Super Clinic James Fletcher Hospital John Hunter Hospital Kempsey Hospital Kinghorne Cancer Centre Lady Davidson Private Hospital Lawrence Hargrave Private Lingard Private Hospital Lismore Private Hospital

Lithgow Community Private Hospital

Lorne Community Hospital Mackay Private Hospital Macksville Hospital Macquarie Hospital Maitland Hospital Maitland Private Hospital Maitland Skin Cancer Clinic

Mater Hospital

Maynooth Neurology, Orange

Mclean Hospital

Missendon Medical Centre Mosman Private Hospital Muswellbrook Hospital Mt Wilga Private Hospital Mudgee Hospital

Naranderra Health Service

Narrabri Hospital

National Capital Private Hospital

Nepean Hospital

Nepean Private Hospital Northern Beaches Hospital Northpark Private Hospital Norwest Private Hospital Nowra Oral Health Clinic

Nyngan Family and Community Centre

Oberon Hospital

Orange Aboriginal Medical Centre

Orange Hospital Orange Medical Centre Parkes Hospital Peak Hill MPS

Pindara Gold Coast Private Hospital

Port Macquarie Hospital President Private Hospital Prince of Wales Hospital

Prince of Wales Medical Research

Queanbeyan Hospital

Ramsay Health

Redfern Community Health Centre Regent Street Physiotherapy Reliance GP Super Clinic RNS Clinical and Acute Services Royal Childrens Hospital Melbourne

Royal Prince Alfred Ryde Hospital Rylstone Hospital Sale Street Surgery Shellharbour Hospital Somerset Private Hospital

Sonic Health Care

Southern Highlands Private Springwood Hospital St George Hospital St Vincents Private

St Vincents Private Bathurst

St Vincents Sydney Sutherland Hospital Sydney Childrens Hospital Sydney Southwest Private

The Hills Clinic

The Valley Private Hospital

Tomaree Hospital Tottenham Health Service

University of Canberra Public Hospital

University of Sydney CODCD Victorian Rehab Centre Wagga Wagga Hospital

Walgett Aboriginal Medical Centre Walgett Multi Purpose Service Warren Medical Centre

Warringal Private Hospital Wauchope Hospital Westmead Private Hospital

Wyong Hospital Young Hospital





Tracking & Cubicle Screens

































Approved NSWBuy Supplier

HOW IT WORKS...

Streamline your quote requests with Quicksew



Go to our website www.quicksew.com.au, select "Commercial" and browse our extensive range of products from the dropdown menu.



Make your selection, choose a quantity and select "Add to quote" You can then add other products to your quote as required.



Simply select the "View eQuotes" button at the top of the page, fill in your details along with any other relevant information and click "Send Your Request" It is that simple!

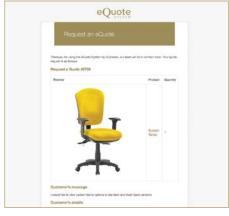
You will receive a confirmation email with the quote details and our team will be in touch to discuss options and pricing.

Need to know more?
Call our experienced team on 1800 065 068





eQuote - Easy Online Quoting Tool



Example eQuote email

TRACKING & BEDSCREENS













Tracking

Quicksew supply and install quality Tracking for commercial applications. Our range features options to suit for both style and practicality.









Quicksew Series 50

The track is slim and compact yet strong and reliable. Now with the Easy Clip brackets and covers.

Usage: Suitable for both S-Fold and conventional Hand Drawn light to medium weight curtains in both domestic and commercial applications.

Dimensions: 16mm x 15mm

Bending: Can be bent at 100mm radius or continuous curve

Control: Hand operation

Colour: available in White, Platinum and Black.



Quicksew Series 70 Recess Track - Standard or S-Wave

Recess Track is designed for top fixing directly into the Gyprock ceiling lining, with the edge of the Gyprock sitting on the flange of the track, so the curtain appears to fall directly out of the ceiling.

Features:

- Pre-drilled every 150mm for ease of fixing through the track.
- Small overall dimension so not visible within the room, but strong enough to handle medium to heavy curtains.
- Suitable for both conventional and S-Wave curtains.
- Bent to a tight radius of 150mm.
- Track length 6m can be butted together for longer installations.
- Suitable for Clear Wave Tape only.

Bending: Can be bent at 150mm radius



Quicksew Series 97 Fixed & Moving Rail Hospital Track

Series 97 hospital tracking is available as either a fixed or moveable rail system. Curtain loading cartridges and an intravenous drip carrier system makes the Series 97 hospital tracking system a very versatile system ideal for public and private hospitals, nursing homes, clinics, and doctors surgeries.

Made from aluminium extrusion. Thick walled construction, complemented with solid bracketing and fixing attachments makes Series 97 hospital tracking a strong system which will give years of trouble free service.

Dimensions: 20 x 36mm

Colour: Available in clear anodized and white powdercoated finishes.



Quicksew Series 98 Mini Hospital Tracking

Dimensions: 20mm x 25mm

Colour: Available in clear anodized and white powdercoated

finishes.





HOSPITAL TRACKING ACCESSORIES

IV Tracking

Our versatile IV Tracking allows IV units to be moved quickly and safely on existing tracking or on our fixed IV track. Units are available fixed or with telescopic adjustment.







IV Tree Carrier



Five point IV tree - adjustable



CRP Curtain Release point

EZR Curtain Changing System



EZR Insert kit Complete white joiner Bar



EZR Change Arm Kit



EZR Drilling Jig

Other: Suspension Kit CRP Curtain Release Point

Available in a range of sizes and fully customised to your individual requirements.









BEDSCREENS

Quicksew supplies Bed Screens Australia wide. We have a comprehensive range of colours and size options, complementing stylish patterns to suit any fitout.



Fire Retardant



Machine Washable



Suitable for Hospitals

AVAILABLE SIZES:

 $2.5 \, \text{m}$, $3.0 \, \text{m}$, $3.5 \, \text{m}$, $4.0 \, \text{m}$, $4.5 \, \text{m}$, $5.0 \, \text{m}$ - other sizes available on request.

antimicrobial finish and ideal for health care applications.

Our fabrics are fire retardant, easy to launder, wide width, available with an













THE HOSPITAL COLLECTION

Furnishing textiles in hospital applications need to look beautiful but also function in tough environments. We have curated our collection in colour groups for easy specification.

HIGH-SPEC CUBICLE SCREENS

- Antimicrobial
- Flame Retardant
- Washable in commercial laundries
- Reversible
- Wide Width
- Custom colours available

WATERPROOF + FAUX LEATHER UPHOLSTERY

- Antimicrobial
- Cleanable
- Flame Retardant
- High abrasion





Bento Stone



Waffle Natural



Canasta White



Waffle Ice



Trellis Ash



Stream Gull



Untangled Pearl



Canasta Stone



Zed Galvanised



Interchange* Steel



Bento Pewter



Stream Pluto





Zed Graphite



Trellis Cloudburst

^{*} Gradient pattern. Please note: Designs are shown railroaded & are not to scale





Stream Candle

Canasta



Circulon Buff



Interchange* Stone



Zoot Neutral



Zed Stone



Canasta Dune



Trellis Almond



Untangled* Mocha



Circulon Quarry



Untangled* Pebble



Bento Natural



Trellis Nut



Bento Pumpernickel

^{*} Gradient pattern. Please note: Designs are shown railroaded & are not to scale

BEDSCREENS - Fabrics



Stream Poise



Circulon Ocean

Canasta



Stream Bluegrass



Stream Pool

Bento

Coastal



Interchange* Breakwater



Stream Sea Flicker



Circulon Emerald





Zoot Turquoise



Interchange* Glass

^{*} Gradient pattern. Please note: Designs are shown railroaded & are not to scale





Bento Frost



Zoot Surf



* Gradient pattern.

Please note: Designs are shown railroaded & are not to scale

Bento Foam



Canasta Undersea



Interchange* Avalon



Stream Glaze





Stream Mint



Bento Lime Twist



Bento Olive



Canasta Monaco



Stream Khaki



Untangled* Touch Of Lime







Bento Stone



Waffle Natural



Canasta White



Waffle Ice



Trellis Ash



Stream Gull



Untangled Pearl



Canasta Stone



Zed Galvanised



Interchange* Steel



Bento Pewter



Stream Pluto





Zed Graphite



Trellis Cloudburst

^{*} Gradient pattern. Please note: Designs are shown railroaded & are not to scale

SHOWER CURTAINS


Showerguard

Showerguard is a fabric designed for shower curtains and is sold by the metre enabling the manufacture of custom sizes. Available in 2 neutral colours together with a Teflon finish, Showerguard will suit any bathroom setting.

Specifications

Fabric Width: 183cm

Composition: 100% Polyester Flammability: AS/NZS 1530 pt 2




Taffeta Shower Curtains

Available in 6 stylish colours.







Boxstripe Shower Curtains

- Water resistant.
- Anti-bacterial.
- Available with both weighted or unweighted hems.
- Able to be custom made.
- Available in a large range of colours.



Custom Prints also available, please inquire.

LINDS & CURTAINS

























Roller Blinds

With an extensive range of fabric and colour choices, roller blinds offer you a versatile solution for your window furnishing requirements.

Available in blockout, light filtering, sunscreen or a combination of both – one for day, one for night. With chain drive, linked, twin, spring assist and motorisation, roller blinds offer an affordable, practical and versatile window covering solution.



Options:



Twin Systems



Chain Drive



Motorised



Remote control



Easy Link System



Automate Blind



Blackout System




Parts & Accessories



Vertical Blinds

With an affordable price tag, privacy and light are easily controlled. The slats stack neatly open allowing maximum viewing capacity. Vertical Blinds are available in a range of slat sizes and come with the option of centre open or side bunch.



Venetian Blinds

Venetian Blinds are available in cedar, basswood, timber look or aluminium with a range of slat sizes and colours.

Offering practical light regulation and privacy control they can be fully raised or the blade angle adjusted to suit.







Panel Glides

Designed as a modern alternative to vertical blinds, panels move through multiple tracking channels with the use of a smooth operating wand that eliminates the need for chains and safety devices and enhances the sleek elegance of this simplistic blind. They can be opened to the left, right or centre making them the ideal covering for sliding doors and large windows. When open the panels stack neatly back behind each other. Fabric can be matched with roller or roman blinds to create a consistent decor throughout.



www.quicksew.com.au Page 36 Freecall 1800 065 068



Roman Blinds

Roman Blinds combine the simplicity of blinds with the warmth of soft furnishing fabrics. A perfect stand alone blind, or together with curtains in the same or contrasting fabric.

Roman Blinds have a classic and timeless look and are available in both blind fabrics and curtain fabrics.







Pleated Blinds

Pleated Blinds combine the soft appeal of a curtain with the versatility and simplicity of a blind. Pleated Blinds almost disappear when raised and minimal light gaps help to reduce glare. Available as a twin blind they are practical for day and night use. Select a sheer fabric to enjoy the view as well as a blockout fabric for privacy at night. Available in many colours, pleated blinds can become a striking feature lifting the mood and character of any room.

Pleated Blinds present the most versatile solution for unusual shaped windows from triangles to circles, skylights and conservatories no situation is too challenging.











FOR A MORE COMPREHENSIVE PRODUCT RANGE





















Double Pinch Pleat



Triple Pinch Pleat



Inverted Pleat



S Wave




Pencil Pleat



Goblet Pleat



Eyelet



Knife Pleat



Trimmings



Swags &Tails




Banana Tiebacks




Tassel Tiebacks



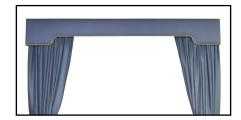
Add that creative finishing touch to any room with a custom Pelmet from Quicksew. Available in padded or bonded our range will enhance and compliment the style of any room











Shapes

Order Code P2 Shape 6

Order Code P2 Shape 1

Order Code P2 Shape 7

Order Code P2 Shape 2

Order Code P2 Shape 8

Order Code P2 Shape 3

Order Code P2 Shape 9

Order Code P2 Shape 4

Order Code P2 Shape 10











Bonded pelmet.

P1 standard piped top and base.

P2 shape 1 no piping.

P2 shape 1 approximately 60mm inset from base piping.

P2 shape 6.











ACOUSTIC SOLUTIONS

Natural light, oversized windows, high ceilings, glass boxes, open plan spaces are all aesthetically pleasing design choices loved by modern architects and interior designers. However, these beautiful spaces often present acoustic challenges, as noise reverberates, echoes and amplifies off these hard surfaces.

Noise can be unwanted sound and we are besieged with accidental and unpleasant sounds on a daily basis. Considering this, sound that is not managed, is interfering with complex task performance, speech intelligibility, behaviour, and is a potential stress inducer. This is therefore contradicting the experiences we want people to have, whether it be in the work place, relaxing in a hotel, recovering in hospital or enjoying your later years in an aged care facility.

With the aim to tackle the reflected sound within these commercial space, Quicksew offer a variety of solutions, for a harmonious balance of acoustics and aesthetics. Our Acoustic Art & Pin plus our transparent, opaque and light reduction draperies all have impressive NRC (noise reduction coefficient) ratings and are flame retardant to Australian/New Zealand standards. Our transparent range of Hush Acoustics Sheer Drapery are suitable for any space where the sound of the room, as well as lighting design are the focus.



Our Light Reduction / Opaque Acoustic Drapery Fabric is available as a plain option or printed with the iconic Quicksew print range on offer. The designs and colour choices are endless and would suit any interior space.

Quicksew Acoustic Art and Pin are additional innovative noise reduction systems that are complemented by the Quicksew print range, plus an extensive Image Library to choose from. Our Acoustic Art and Pin withstands the test of ISO/AS standards and the acoustic fill medium made from recycled PET plastic.

www.quicksew.com.au Page 42 Freecall 1800 065 068



Sheer Drapery Fabric

You'll hardly believe the difference a lightweight acoustic sheer will make to the reverberation and echo within office areas, conference rooms, restaurants, hotel lobbies and multi-functional halls.

Our Hush Sheer Drapery Fabric; Soundcheck, Wavelength and Frequency absorb sound and improve understandability. They are semi-transparent, flame retardant (Trevira CS), wide width, durable and have noise reduction coefficient results between 0.58 and 0.62 – a combination previously unavailable for modern architecture.

Soundcheck, Wavelength and Frequency are woven with a ribbon shaped Trevira CS yarn. This modified polyester yarn filament is the key to their sound absorption, managing the flow of sound waves passing through at a particular rate. As sound passes through the fabric repeatedly, it bounces off a reflective surface changing the tone, becoming muffled.

This results in the sound losing some of its energy and therefore reduces sound levels. Soundcheck comes in five colourways – White, Sand, Pumice, Stone and Charcoal.

Frequency and Wavelength come in two colourways each – White and Pumice.





HUSH ACOUSTICS

Name	Soundcheck	Frequency	Wavelength
Usage	Acoustic Sheer Drapery	Acoustic Sheer Drapery	Acoustic Sheer Drapery
Width	330cm approx.	330cm approx.	330cm approx.
Pattern Repeat	n/a	v – 18cm approx., h – n/a	v – 64.5cm, h – 15cm approx.
Composition	Trevira CS / Polyester	Trevira CS / Polyester	Trevira CS / Polyester
Flammability	AS/NZS 1530 pt 2	AS/NZS 1530 pt 2	AS/NZS 1530 pt 2
NRC Rating	0.59	0.58	0.60
Colours Available	5	2	2
Link	materialised.com /products/soundcheck	materialised.com /products/frequency	materialised.com /products/wavelength
Installation Instructions	·	c benefit, we recommend the curtain wall, with a minimum 2:1 fullness rati	1
Fabric Care		NOT TUMBLE DRY. Drip dry in shade. I nkage 3%. Important: Do not wash o	

Acoustic Results – Sound Absorption Rates

To quantify our fabrics as commercial acoustic solutions, each is tested and awarded an NRC (Noise Reduction Coefficient) rating. The NRC relates to the absorption effectiveness of the material, and is calculated by averaging how absorptive a material is at 4 different frequencies: 250hz, 500hz, 1000hz and 2000hz. Taking this average number, it is then applied it to the NRC scale of 0 to 1. A perfectly sound absorptive material achieves a 1, whereas a 0 indicates no absorption.

With the fabric positioned approximately 15 to 20cm from the window or wall, researchers found that it could absorb up to five times as much sound as a typical lightweight fabric. At low frequencies, around 200hz, it absorbed no more than about a fifth of the incidental sound energy. However, at frequencies of about 500hz (human ears have a maximum sensitivity between about 3000-4000hz), the fabric absorbed about three quarters of the incidental sound energy.

Frequency Hz	Soundcheck	Frequency	Wavelength
250	0.23	0.25	0.30
500	0.75	0.72	0.79
1000	0.75	0.69	0.60
2000	0.62	0.64	0.66
Mean Result	0.59 NRC	0.58 NRC	0.60 NRC

www.quicksew.com.au Page 44 Freecall 1800 065 068



Light Reduction / Opaque Drapery Fabric

Our range of Light Reduction / Opaque Drapery Fabric offers an array of print designs and plain colour options to satisfy the most exacting demands in aesthetics and functionality.

These fabrics offer the look and feel of soft drape, whilst their technology offers functionality as both light reduction and acoustic control, delivering an outstanding Noise Reduction Coefficient between 0.58 and 0.71.

These fabrics are printable in any of our iconic print collections or can be used as stand alone additions, adding neutral, discreet undertones to your interior space.





HUSH ACOUSTICS

Name	Cameron	In The Dark Black	White Knight	Nightline	Shimmer	Midnight
Usage	Wide Width Light Reduction Drapery	Acoustic Drapery	Light Reduction Drapery, Acoustic Properties	Light Reduction Drapery, Acoustic Properties	Light Reduction Drapery, Acoustic Properties	Light Reduction Drapery, Acoustic Properties
Width	280cm approx.	150cm approx.	152cm approx.	148cm approx.	150cm approx.	147cm approx.
Pattern Repeat	n/a	n/a	Depends on print	Depends on print	Depends on print	Depends on print
Composi- tion	Polyester	FR Polyester	Polyester	Polyester	Polyester	Polyester
Flamma- bility	AS/NZS 1530 pt 2	AS/NZS 1530 pt 2 & 3	AS/NZS 1530 pt 2 & 3	AS/NZS 1530 pt 2 & 3	AS/NZS 1530 pt 2 & 3	AS/NZS 1530 pt 2 & 3
NRC Rating	0.71	0.62	0.59	0.68	0.71	0.58
Colours Available	3	1	1	1	1	1
Link	materialised.com/ products/cameron	materialised.com/ products/in-the- dark	materialised.com/ products/white- knight	materialised. com/products/ nightline	materialised. com/products/ shimmer	materialised. com/products/ midnight
Print Compatible	No	No	Yes	Yes	Yes	Yes
Fabric Care		Warm Wash. Tumble of the Warm Wash. Tumble of the Wash. Possible sh				

Acoustic Results – Sound Absorption Rates

To quantify our fabrics as commercial acoustic solutions, each is tested and awarded an NRC (Noise Reduction Coefficient) rating. The NRC relates to the absorption effectiveness of the material, and is calculated by averaging how absorptive a material is at 4 different frequencies: 250hz, 500hz, 1000hz and 2000hz. Taking this average number, it is then applied it to the NRC scale of 0 to 1. A perfectly sound absorptive material achieves a 1, whereas a 0 indicates no absorption.

With the fabric positioned approximately 15 to 20cm from the window or wall, researchers found that it could absorb up to five times as much sound as a typical lightweight fabric. At low frequencies, around 200hz, it absorbed no more than about a fifth of the incidental sound energy. However, at frequencies of about 500hz (human ears have a maximum sensitivity between about 3000-4000hz), the fabric absorbed about three quarters of the incidental sound energy.

Frequency Hz	Cameron	Shimmer	Nightline	White Knight	Midnight	In The Dark
250	0.52	0.48	0.43	0.49	0.42	0.40
500	0.95	0.96	0.93	0.82	0.82	0.89
1000	0.74	0.75	0.71	0.53	0.56	0.63
2000	0.64	0.65	0.63	0.52	0.54	0.58
Mean Result	0.71 NRC	0.71 NRC	0.68 NRC	0.59 NRC	0.58 NRC	0.62 NRC

www.quicksew.com.au Page 46 Freecall 1800 065 068

ACOUSTIC ART & PIN

Artworks

Quicksew Acoustic Art delivers an effective, affordable and adjustable acoustic solution – perfect for any area where noise negatively effects the soundscape - while adding a visual dimension to the space.

Acoustic Pin offers the same acoustic and aesthetic benefits as Acoustic Art, with the added benefit of a slimmer profile – perfect for work space pin boards.


Both Acoustic Art and Acoustic Pin are supplied, fully assembled and ready to hang – just like normal art/pin boards. We understand that every space is unique, therefore our custom design options allow for an almost unlimited choice of design and colour, or you may choose to use your own images.

What are the benefits of Acoustic Art and Pin?

All Acoustic Art and Acoustic Pin systems are designed to securely hold fabric without the use of adhesives, nails, tacks or tape. This allows you to recycle the framework while changing the fabric 'skin' if it is damaged or a change of decoration is required. The system allows for the precise matching of both patterns and repeat at all seam locations if using multiple panels.

How does it work?

Each panel is constructed with a robust PVC tracking system that contains an acoustic polyester infill, which is the sound absorber. The sound waves pass through the outer skin of fabric, through to the infill where the sound energy is absorbed. Each of our panels are faced with Corfu, a flame retardant fabric that has a modified weave, allowing air to freely pass through it. This fabric passes the acoustic 'blow test' successfully whilst maintaining printed colour beautifully.





ACOUSTIC ART & PIN

Product	Acoustic Art Infill	Acoustic Pin Infill
Infill	100% recyclable polyester fibre and thermally bonded. See special note below.	100% recyclable polyester fibre and thermally bonded. See special note below.
Infill Thickness	24mm	12mm
Infill Weight	2300gsm	2400gsm
NRC Rating	0.85	0.45
Track Profile	Extruded Polyester. 50mm square panel cap end.	Extruded Polyester. 25mm square panel cap end.
Textile	Corfu – Polyester base cloth, printable with Materialised Image library or custom designs	Corfu – Polyester base cloth, printable with Materialised Image library or custom designs
Flammability	AS/NZ 1530 pt 3	AS/NZ 1530 pt 3
Sizes Available	Available in a range of standard sizes or can be customised. All Acoustic Art is made to order.	Available in a range of standard sizes or can be customised. All Acoustic Pin is made to order.
Care Instructions	Gently vacuum regularly with appropriate attachme be blotted up immediately. Keep blotting until spilla shampoo can be used for any marks or stains. Pre-te clean water and blot dry to finish. If in any doubt, co	nge is removed. Warm soapy water or upholstery stall solutions of a hidden area. Always rinse with

Special note regarding Polyester Acoustic Infill

- Non toxic, non allergenic and non irritant.
- No chemicals or resin binders are used in manufacture.
- It's odourless and contains no harmful volatile organic compounds (VOC).
- No waste is generated in manufacture.
- No water or ozone-depleting gases are used in manufacture.
- No chlorides are present in the product.
- Suitable for use in Green Star™ projects.

Fire Testing

- NCC Specification C1 .10-4 Fire Hazard Properties.
- ISO 9705 Fire Test Full scale room test for surface products.
- Group Number: Group 1
- Smoke Growth rate: Less than 100
- NCC Classification: Group 1

Acoustic Results – Sound Absorption Rates

Similar to our Hush Acoustics range, the acoustic fabric and acoustic infill are awarded an NRC (Noise Reduction Coefficient) rating. The NRC relates to the absorption effectiveness of the material, and is calculated by averaging how absorptive a material is at different frequencies. The average is applied to the NRC scale of 0 to 1. A number 1 result is perfectly absorptive material, whereas a 0 indicates no absorption.

Frequency Hz	Acoustic Art Polyester Infill – 24mm	SAcoustic Pin Polyester Infill – 12mm
125	0.05	0.05
250	0.20	0.10
500	0.55	0.30
1000	0.85	0.65
2000	0.95	0.90
4000	0.95	0.45
Mean Result	0.85 NRC	0.62 NRC

BARIATRIC MEDICAL













Epping Lift Chair

1020mm 520mm
Available in recliner only or lift recliner



Ainsley Power Lifter

1110mm H 940mm

520mm 1000mm





Baltimore

1080mm Chair 910mm
540mm 560mm
Also Available 2 & 3 Seater lounge



Bathurst

1060mm Chair 830mm
500mm 550mm

Also Available 2 Seater lounge



Lift Recliner

h 1110mm H chair 940mm
h 520mm



Easy Recliner

1110mm H 750mm
560mm H 930mm



Bannister Recliner

1110mm H 750mm
460mm 930mm





Euro Chair H 490mm h 430-580mm h 490-550mm





Alfred U-Frame

☐ 360mm ☐ 540mm
☐ 430-580mm ☐ 515mm





Vincent Medium Back
H 540mm
h 420-595mm H 515mm

Adjustable legs, with or without castors, any fabric, high, medium or low back



Vincent High Back

1 730mm 540mm

420-595mm 515mm

Adjustable legs, with or without castors, any fabric, high, medium or low back

FOR A MORE COMPREHENSIVE PRODUCT RANGE





Genesis Armchair



Turin Maxi Armchair



Rotary 700

h 800mm H 630mm (seat) h 480mm h 480mm



Podium Armchair

h 800mm H 750mm h 500mm h 560mm



Statesman Armchair



Rotary 600

800mm H 500mm (seat) 480mm H 480mm



Barry Armchair



Clarence Recliner Chair



Kara 720 Chair

Other options include: 600mm wide, adjustable legs



Hunter Chair - Wide

470-610mm 500-650mm







Amanda

h 860mm H 580mm 430mm 455mm



Daisy Arm Chair

520mm 7 490mm





Manuela Fully Uph Arm Chair

h 860mm H 560mm

450mm 1 480mm



Manuela Slat Back Arm Chair

h 860mm H 560mm

450mm 480mm



Cinquanta 3/4 Back Arm Chair

h 960mm H 615mm

500mm 480mm

Daisy Side Chair

h 800mm H 580mm (chair) h 520mm H 490mm



Cinquanta 3/4 Back Side Chair

h 960mm H 520mm

480mm 500mm



Gamma Arm Chair

h 825mm H 560mm

h 500mm h 550mm



Manuela Stackable Arm Chair

h 860mm H 560mm

450mm 480mm



Manuela Full Back Arm Chair

h 860mm H 560mm

450mm 480mm

Maxima Tub Chair

h 785mm H 635mm

450mm 7 490mm



Mastello Tub Chair

h 730mm H 650mm

460mm 1 460mm





Marta 3/4 Uph Back Arm Chair



Valeria Arm Chair



Woodtech with Arms

h 840mm H 530mm 450mm H 490mm



Martina 3/4 Uph Back Arm Chair



Rimini Full Arm Chair

☐ 935mm ☐ 470mm ☐ 485mm ☐ 430mm



Woodtech No Arms



Baltimore Arm Chair

h 880mm H 600mm h 470mm h 570mm Also available side chair & barstool



Jack Arm Chair

h 990mm H 535mm h 685mm Only available in antique oak stain



Woodtech Stackable

h 840mm H 530mm 450mm h 490mm



Tania Stackable Arm Chair

☐ 930mm ☐ 550mm ☐ 500mm ☐ 460mm



Marina Arm Chair





Alisya Arm Chair
1060mm H 460mm
460mm H 480mm



Health Arm Chair

1060mm 460mm
480mm
Removable seat



Rosetta Arm Chair

h 860mm H 545mm
h 480mm



Jaguar Chair

900mm H 440mm
470mm H 450mm
Upholstered seat



Horonto Compact Armchair

h 860mm H 590mm
h 480mm h 430mm



Horonto Armchair

h 860mm H 640mm
h 480mm H 430mm





Victoria Upholstered Arm Chair

h 860mm H 560mm

510mm 7 550mm



Victoria Exposed Arm Chair

h 860mm H 560mm
h 510mm h 550mm



Chloe

☐ 1120mm ☐ 645mm
☐ 490mm ☐ 550mm









Napoleon→ 900mm → 550mm

→ N/A → 650mm





Tati A1050mm H 570mm
490mm H 495mm



542 Ch 990mm H 640mm
h 480mm h 530mm



Chippendale Ah 980mm H 600mm
h 530mm h 480mm





0492 Ah 950mm H 550mm
h 500mm h 560mm



0492 Sh 950mm H 500mm
h 500mm h 560mm





9275 P1 960mm 690mm

3 590mm 700mm



9303 Ph 940mm H 840mm
h 460mm h 750mm



9196 P

1030mm 700mm
500mm 800mm







Barbie

850mm 740mm 460mm
Seat width 440-540mm
Arm height 680mm



French Arm Chair
1010mm H 590mm
500mm



Lily Upholstered Back Arm Chair

990mm 620mm
520mm
Also available as side chair & with
Rattan Back



Platinum Comfort 2 Armchair

h 905mm H 580mm

520mm H 600mm

FOR A MORE COMPREHENSIVE PRODUCT RANGE





Beverly Arm Chair

h 840mm H 550mm

470mm h 500mm





h 800mm H 510mm h 470mm h 530mm Also Available with adjustable legs





Panama Chair

h 830mm H 460mm

h 460mm h 570mm

Also available with arms



Joshua H-601 FA
h 860mm H 510mm
h 500mm h 480mm



Ziggy With Arm Pads

1 800mm 520mm

2 470mm 530mm

Also Available with adjustable legs



Target Chair With Arms

h 850mm H 470mm
h 480mm h 470mm





Joshua H-601 F Single
h 860mm H 510mm
h 500mm h 480mm



Ambassador
H 555mm
h 500mm h 483mm







Dyno/Rocket Arch Back

Also available without arms in Chrome or Powdercoated frame



Dyno/Rocket Sled Base

Also available in arch back in Chrome or Powdercoated frame with or without arms



Martin with Arms

1 840mm 1 440mm



Laser Square Back

Also available without arms in Chrome or Powdercoated frame



Laser Arch Back

Also available without arms in Chrome or Powdercoated frame



Laser Sled Base

Also available in arch back in Chrome or Powdercoated frame with or without arms



h 805mm h 480mm 470mm H 580mm Also available in wide width



Kara (Adjustable Leg)

480mm 470mm 580mm Also available in wide width



Sienna

580mm 1 440mm Stackable, optional castors



Pod Chair

810mm 1 460mm 410mm H 420mm A range of base options available



Smoke

h 800mm h 410mm 400mm H 520mm A range of base options available



■ 855-975mm ■ 495-615mm

450mm 520mm

A range of base options available





Air Chair

1 820mm Chair 500mm

1 450mm 600mm

Suitable for indoor & outdoor use



Air XL Armchair

1 815mm Chair 570mm

1 450mm 600mm

Suitable for indoor & outdoor use



RotaryHeavy duty frame
Optional 600 or 700 mm wide



Dolce Chair

800mm H Chair 555mm

450mm T 570mm

Suitable for indoor & outdoor use



Madrid Aluminium Chair
720mm H Chair 565mm
435mm 630mm
Suitable for indoor & outdoor use





REA Mesh Chair

h 890mm H 630mm

h 480mm H 480mm

Stackable, optional castors



Aliwood Stackable

1 840mm 530mm

2 450mm 490mm

Timber-look metal frame



Chair Trolleys





Rimini SP Uph Back Bar Stool

1070mm H 470mm 750mm H 400mm



Cinquanta 3/4 Uph Back Bar Stool

1055mm H 500mm 760mm H 455mm



Victoria Uph Back Bar Stool

h 1070mm H 440mm h 770mm h 390mm



Kara Stool1010mm H 560mm
680mm



Bistro Bar Stool 4 Leg with Back

1070mm 380mm 670mm 400mm



Air Bar Stool 65

1050mm 440mm
650mm 540mm
Suitable for indoor & outdoor use



Air Bar Stool 75

1050mm 440mm 750mm 540mm Suitable for indoor & outdoor use

FOR A MORE COMPREHENSIVE PRODUCT RANGE





Joshua Beam Seat

h 835mm H Seat 510mm

Available in:

2 Seater with All Arms - Length: 1235mm 3 Seater with All Arms - Length: 1820mm 4 Seater with All Arms - Length: 2405mm

2 Seater with No Arms - Length: 1035mm 3 Seater with No Arms - Length: 1580mm 4 Seater with No Arms - Length: 2125mm

2 Seater with End Arms - Length: 1147mm 3 Seater with End Arms - Length: 1692mm 4 Seater with End Arms - Length: 2237mm









h 830mm H Seat 430mm Available in:

2 Seater with No Arms - Length: 1035mm 3 Seater with No Arms - Length: 1580mm 4 Seater with No Arms - Length: 2125mm

FOR A MORE COMPREHENSIVE PRODUCT RANGE











い 山









Flip Flop Sofa Bed
h 985mm H 885mm
h 450mm h 500mm



Euro Armchairh 780mm H 820mm

h 430mm h 550mm



Annette Armchair

h 900mm H 770mm

500mm h 460mm





Bidazon Armchair↑ 1025mm

↑ 760mm

↑ 480mm

↑ 540mm





Martinique Timber Arms

h 820mm H 530mm

h 460mm h 460mm



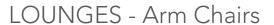
Blake Armchair

☐ 1020mm ☐ 800mm
☐ 450mm ☐ 530mm





Omega Tub Chair
720mm H 490mm
490mm



















Eggh 1050mm H 860mm

h 790mm



Loft Chair





Shelley

1010mm H 795mm
500mm 500mm



Avah 880mm H 680mm
h 770mm



Mia☐ 1030mm ☐ 660mm
☐ 660mm





Parklane Wing Chair
1050mm H 750mm
800mm



Coral Chair



Sheffield☐ 1020mm ☐ 870mm
☐ 850mm



Londilisa Chair

1002mm H 650mm
690mm



Louis Wing Chair

1 910mm 1 735mm

650mm

Also available in 2 & 3 Seater



Grandfather Wing Chair
1040mm H 690mm
680mm



Gatsby Wing Chair
1090mm H 650mm
900mm

FOR A MORE COMPREHENSIVE PRODUCT RANGE







 Atari

 Dimensions
 ↑ 730mm
 ↑ 450mm
 ↑ 530mm

 1 Seater
 ↑ 780mm
 2 Seater
 ↑ 1376mm

 2.5 Seater
 ↑ 1770mm
 3 Seater
 ↑ 1985mm









Chartwell
Dimensions 1030mm 520mm
1 Seater H 870mm 2 Seater H 1610mm





















Bremen Highback 1 Seater | 540mm **2 Seater** | 1300mm



Bremen Dimensions | 890mm | 450mm | 530mm **1 Seater** H 750mm **2 Seater** H 1300mm **3 Seater** H 1840mm









Loftus **1 Seater** | 980mm **2 Seater** | 1520mm **2.5 Seater** 1940mm **3 Seater** 2040mm



















Sienna

Dimensions 750mm 450mm 530mm

1 Seater 820mm 2 Seater 1400mm

3 Seater 2010mm




 Venetian

 Dimensions
 ↑ 800mm
 ↑ 450mm
 ↑ 540mm


 1 Seater
 ↑ 820mm
 2 Seater
 ↑ 1340mm

 2.5 Seater
 ↑ 1600mm
 3 Seater
 ↑ 1900mm





















Carlton

		1 1	
	900mm		
	900mm		
	900mm		
3 Seater	900mm	2100mm	900mm
3.5 Seater	900mm	2400mm	900mm











Genesis

Dimensions	730mm 450mm 530mm
1 Seater	H 820mm 2 Seater H 1395mm
2.5 Seater	H 1770mm 3 Seater H 1985mm

Katrina

1 Seater	☐ 900mm ☐ 920mm ☐ 920mm
2 Seater	H 900mm H 1520mm H 920mm
	H 900mm H 1860mm H 920mm
3 Seater	H 900mm H 2120mm H 920mm
3.5 Seater	900mm H 2420mm H 920mm





Millennium

1 Seater	830mm H 940mm H 910mm
	830mm H 1540mm
	h 830mm H 1880mm
	830mm
3.5 Seater	830mm 2440mm 910mm













Penthouse

1 Seater	750mm	810mm	850mm
2 Seater	750mm	1410mm	850mm
2.5 Seater	750mm	1750mm	850mm
3 Seater	750mm	2010mm	850mm
3.5 Seater	750mm	2310mm	850mm

Retro

1 Seater	780mm	810mm	820mm
	780mm		
	780mm		
	780mm		
3.5 Seater	780mm	2310mm	820mm









Trinity

	880mm 780mm 800mm
2 Seater	h 880mm H 1380mm h 800mm
2.5 Seater	h 880mm H 1720mm h 800mm
3 Seater	880mm H 1980mm
3.5 Seater	880mm H 2280mm 800mm

Hampton

1 Seater	920mm 950mm 860mm
2 Seater	☐ 920mm ☐ 1380mm ☐ 860mm
2.5 Seater	☐ 920mm ☐ 1720mm ☐ 860mm
3 Seater	☐ 920mm ☐ 1980mm ☐ 860mm
3.5 Seater	☐ 920mm ☐ 2280mm ☐ 860mm

All furniture can be upholstered to your specified requirements











Lexington







Conrad

1 Seater	980mm	890mm 1000mm
		1550mm 1000mn
		1800mm 1000mn
3 Seater	980mm	2050mm 1000mn

Burlington



FOR A MORE COMPREHENSIVE PRODUCT RANGE

Visit our website at www.quicksew.com.au

All furniture can be upholstered to your specified requirements





Eastern



Oscar II



Milan

	_		
1 Seater	800mm	1000mm	960mm
	820mm		
	7 820mm		
	7 820mm		
3.5 Seater	820mm	2500mm	920mm

Also available in Modular



Galaxy

	I 11 1
1 Seater	850mm H 900mm → 900mm
	850mm H 1500mm H 900mm
	850mm H 1840mm
3 Seater	850mm H 2100mm 900mm
3.5 Seater	850mm H 2400mm H 900mm



New Lexington

	I 11 1
1 Seater	850mm 960mm 950mm
2 Seater	850mm H 1560mm
2.5 Seater	H 850mm H 1900mm H 950mm
3 Seater	H 850mm H 2160mm H 950mm
3.5 Seater	H 850mm H 2460mm H 950mm



Miami

Custom size available



Also available in Modular

Western



Villa



Billy



Roma

h 950mm H 2050mm

Custom size available



Malibu

H 850mm H 1650mm H 780mm

Custom size available



Chaise Lounge





Camilla

1 Seater	h 990mm	1000mm	970mm
Seater	h 990mm	1600mm	970mm
2.5 Seater	h 990mm	1950mm	970mm
3 Seater	h 990mm	2200mm	970mm
3.5 Seater	h 990mm	2500mm	970mm



Cascade

1 Seater	930mm	1000mm	1040mm
	930mm		
	930mm		
3 Seater	930mm	2200mm	1040mm
3.5 Seater	930mm	2500mm	1040mm



Mayfair

1 Seater	h 900mm H 1080mm h 920mm
	900mm H 1680mm 920mm
	900mm H 2020mm 920mm
	h 900mm H 2280mm h 920mm
3.5 Seater	900mm H 2580mm H 920mm



Florence II

1 Seater	900mm H 1150mm	n 🕇 950mm
2 Seater	900mm H 1750mn	n
2.5 Seater	900mm H 2100mm	n
3 Seater	900mm H 2350mm	n



Cassandra

	_	
1 Seater	900mm H 1200mm	950mm
2 Seater	900mm H 1800mm	950mm
2.5 Seater	900mm H 2150mm	950mm
3 Seater	900mm H 2400mm	950mm
3 5 Seater	h 900mm H 2700mm	950mm



Belvedere

	7 970mm		
	h 970mm		
3 Seater	970mm	2100mm	970mm



Tudor

1 Seater	H 880mm H 960mm H 940mm
	h 880mm
	880mm 1900mm 940mm
	H 880mm H 2160mm
3.5 Seater	H 880mm H 2460mm H 940mm



Echo

	I L	J	ᆫ
2 Seater	780mm	1600mm	□ 1030mm
	780mm		
	780mm		
Chaise	780mm	1030mm	1410mm



Alaska

			1000mm
			1000mm
3 Seat 1 Arm	830mm	2150mm	1000mm



Swirl





Rome

Corner	h 660mm	H 980mm	800mm
2 Seater	h 660mm	H 1800mm	800mm



Jazz

	780mm		
	780mm		
	780mm		
3 Seater	780mm	2010mm	810mm



Venus

2 Seater	660mm H 1380mm H 1020mm
2.5 Seater	660mm H 1720mm H 1020mm
3 Seater	660mm H 1980mm H 1020mm
Chaise	660mm H 620mm 1800mm



Civic

2 Seater	920mm H 2250mm H 800mm
2.5 Seater	H 920mm H 2590mm H 800mm
3 Seater	920mm 2850mm 800mm



Club

	7 900mm		
	7 900mm		
	7 900mm		
	7 900mm		
Lge Chaise	7 900mm	2400mm	1000mm



Timberland

2.5 Seater	h 820mm	H 2750mm	940mm
3 Seater	h 820mm	H 3180mm	h 940mm



Belle

	660mm		
	660mm		
	660mm		
3 Seater	660mm	1980mm	950mm



Cuba

2 Seater	780mm	1600mm	950mm
2.5 Seater	780mm	1950mm	950mm
	780mm		
Chaise	780mm	1100mm	1410mm



Hayman

2.5 Seater	820mm H 3440mm	h 960mm
3 Seater	H 820mm H 3700mm	960mm

LOUNGES - Benches / Ottomans



Café RoundAvailable in:
Height 450mm Seat Ø 450mm
Height 500mm Seat Ø 500mm



Café Square
Available in:
Height 450mm Depth 450mm
Height 500mm Depth 500mm



Café Rectangular
Height 450mm length 980mm
Depth 450mm
(Also available in 1480mm length)



1000 Ø Ottoman



1/4 Arch Ottoman



FOR A MORE COMPREHENSIVE PRODUCT RANGE

Visit our website at www.quicksew.com.au







TwistAvailable in Black PU and local upholstery Linkable



1/4 Arch Concave Ottoman



Low Back Corner Unit




2s Low Back Single Sided



2s Hi Back Double Sided



LOUNGES - Benches / Ottomans



630mm





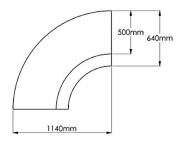


1/4 Arch Convex Unit

1/4 Arch Concave Unit

Seat Height 445 Seat Depth 500 Overall Height 760





FOR A MORE COMPREHENSIVE PRODUCT RANGE

Visit our website at www.quicksew.com.au



LOUNGES - Benches / Ottomans



Modena Ottoman Square Height 420mm length 650mm Depth 650mm



Modena Ottoman Rectangular
Height 420mm length 1100mm
Depth 650mm
(Also available in 1600 & 2100mm lengths)



Marco Ottoman

Height 450mm Depth 480mm

Available in Square & in Lengths 960mm

& 1500mm



Podium Ottoman

Height 410mm Depth 650mm

Available in Square & in
Lengths 1600mm & 2100mm



Stein OttomanHeight 430mm Sides 330mm



Round Nesting Ottomans



Hat Height 420mm Seat ∅ 600mm



Leaf Break Out SeatingOptional low or high backs
Available in all local materials



Island 2400 x 1400 Height 850mm Width 2400mm Depth 1400mm



Konnect 1s Height 760mm Width 660mm Depth 660mm



Oval OttomanHeight 440mm length 1800mm
Depth 600mm

LOUNGES - Benches / Ottomans



Half Moon OttomanHeight 455mm length 1000mm
Depth 500mm



Leaf OttomanHeight 455mm length 1000mm
Depth 500mm



CubaHeight 380mm length 1000mm
Depth 1000mm



GalaxyHeight 420mm length 1600mm
Depth 500mm



Eco DaybedØ 1200mm
Height 720mm



Pod OttomanØ 1200mm
Height 320mm



MilanHeight 420mm length 1100mm
Depth 700mm



Shadow OttomanHeight 320mm length 1400mm
Depth 650mm



Sofabed Ottoman

Height 420mm Depth 760mm
 Available in

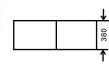
Single: 1380mm width
Double: 1800mm width

FOR A MORE COMPREHENSIVE PRODUCT RANGE

Visit our website at www.quicksew.com.au







1000



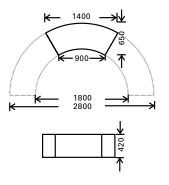
Jigsaw Ottoman



Madrid Daybed Height 420mm length 2000mm Depth 1000mm



RafflesHeight 480mm length 720mm
Depth 520mm



Band Ottoman



Paddington
Height 420mm
Available in Square 900x900mm
& Rectangle 1100 x 700mm



Essex
Height 400mm length 1050mm
Depth 740mm
Also available in large



MatrixHeight 420mm
Available in Square 900x900mm



NovaHeight 650mm Depth 450mm
Available in Double: 1150mm
Queen: 1250mm King: 1400mm



Belle Ottoman Height 420mm length 1600mm Depth 600mm









Custom Banquette Seating



Circular Banquette

Ø 1800mm Height 900mm Seat Height 420mm



Blitz Modular

All furniture can be upholstered to your specified requirements





Podium End Table ottoman



Podium Lounge with Kick Panel



Jade 2 Seater Quiet Lounge

1280mm H 1540mm (overall)

450mm 550mm



Podium Quiet Lounge



Freedom Quiet Lounge

1110mm H 820mm (overall)


490mm H 510mm

All furniture can be upholstered to your specified requirements

www.quicksew.com.au Page 86 Freecall 1800 065 068











Laminate Range



Slimmed Elegance 3 Drawer

H: 685 D: 460 W: 480



Slimmed Hutch 3 Drawer

H: 950 D: 450 W: 460



Flow 3 Drawer

H: 730 D: 450 W: 460



Edge 4 Drawer

H: 815 D: 450 W: 460



Aperture 2 Drawer

H: 755 D: 450 W: 460



Edge 3 Drawer

H: 755 D: 450 W: 460

All furniture can be manufactured to your specified requirements

Over Bed Tables

Lightweight mobile table with adjustable height Suitable to use over the bed or chair. Ideal to use while eating and for other household activities.

- Spring loaded mechanism is quick and easy to operate, making it ideal for multiple clients, and multiple activity use
- Soft raised lip edge helps prevent items from slipping off table top
- Wide base for greater stability
- U shape base enables the table to be positioned closer to the chair and the user
- Fitted with four swivel castors, two of which are locking
- Disassembles for storage and transportation
- Powder coated steel frame



い 山







Clover Leaf Table

Depth: 1200mm Width: 1200mm



Tapered Leg Dining Table

Available in square or round: 750 x 750, 900 x 900, 1000 x 1000 & 1200 x 1200 (mm) With or without wheelchair cutout



Empire Dining Table

Available in square or round: 750 x 750, 900 x 900, 1000 x 1000 & 1200 x 1200 (mm) With or without wheelchair cutout



Astra Dining Table

Available in a variety of sizes Laminate top/metal legs Colours from standard range



Sapphire Dining Table

Available in square or round: 750 x 750, 900 x 900, 1000 x 1000 & 1200 x 1200 (mm) With or without wheelchair cutout



Kensington Dining Table

Available in square or round: 750 x 750, 900 x 900, 1000 x 1000 & 1200 x 1200 (mm) With or without wheelchair cutout



Rectangular Cabriole Leg Dining Table

Height: 760mm Width: 2000mm Depth: 1000mm Also Available in width 1800mm



Cabriole Leg Round Dining Table

Height: 760mm Top \varnothing : 1000mm Available in plain & carved legs



Pedestal Dining Table

Available in 1000mm, 1200mm & 1500mm Round

Tables can be custom-made to any size requirement and stained to match.

FOR A MORE COMPREHENSIVE PRODUCT RANGE - Visit our website at www.quicksew.com.au





25 Dia topLaminate top/metal legs
Colours from standard range



Modular TableLaminate top/metal legs
Colours from standard range



5 Star 1200D Activity TableLaminate top/metal legs
Colours from standard range



MoOD 75 x 75 Corner
Laminate top/metal legs
Colours from standard range



MOD 15 75 HC
Laminate top/metal legs
Colours from standard range



Trapezium TableLaminate top/metal legs
Colours from standard range



Deluxe Folding TableLaminate top/metal legs
Colours from standard range



ALL 15 DFLaminate top/metal legs
Colours from standard range



FLI 15 DF TableLaminate top/metal legs
Colours from standard range



FLI 18 8025



Mag Trolley



Table Trolleys

FOR A MORE COMPREHENSIVE PRODUCT RANGE

Visit our website at www.quicksew.com.au









Air Chair











- Stackable up to 4 high Suitable for indoor and outdoor commercial use Made of UV stabilised polypropylene reinforced with glass fibre Dimensions: 500W x 600D x 820H x 450 Seat Height

- Unit Weight: 3.7kg SWL: 150kg Supplied assembled
- Supplied assembled
 Weather resistant, UV Stabilised, Glass fibre reinforced
 Stocked In: Anthracite, Black, White, Red, Orange, Green, Taupe, Mango
 Replaceable feet
 CATAS Tested
 Matching Products: Air XL Armchair, Air Barstool
 Made in Europe

Air XL Armchair











- Stackable up to 4 high
 Suitable for indoor and outdoor commercial use
 Made of UV stabilised polypropylene reinforced with glass fibre
 Dimensions: 570W x 600D x 815H x 450 Seat Height
 Arm Height: 680H
 Unit Weight: 3.8kg, SWL: 150kg
 Supplied assembled
 Weather resistant, UV Stabilised, Glass fibre reinforced
 Stocked In: Anthracite, Black, White, Red, Orange, Green, Taupe, Mango
 Replaceable feet
 CATAS Tested
 Matchine Products: Air Chair. Air Barstool

- Matching Products: Air Chair, Air Barstool Made in Europe

Ares Chair









- Stackable Suitable for indoor and outdoor commercial use
- Journal of the Indoor and Outdoor Commercial use Made of UV stabilised polypropylene reinforced with glass fibre Dimensions: 475W x 580D x 830H x 450 Seat Height Unit Weight: 4.5kg, SWL: 150kg Supplied assembled Weather resistant, UV Stabilised, Glass fibre reinforced Stocked In: Anthracite, Black, White, Chocolate, Taupe Replaceable feet

- Matching Products: Artemis Armchair, Ares Barstool Made in Europe

Artemis Armchair











- Suitable for indoor and outdoor commercial use
- Suitable for indoor and outdoor commercial use Made of UV stabilised polypropylene reinforced with glass fibre Dimensions: 565W x 580D x 830H x 450 Seat Height Arm Height: 675H Unit Weight: 5Kg, SWL: 150kg Supplied assembled Weather resistant, UV Stabilised, Glass fibre reinforced Stocked In: Anthracite, Black, White, Chocolate, Taupe Replaceable feet CATAS Tested Matching Products: Ares Chair Ares Barstool

- Matching Products: Ares Chair, Ares Barstool Made in Europe

Artemis XL Armchair











- Suitable for indoor and outdoor commercial use

- Suitable for indoor and outdoor commercial use Made of UV stabilised polypropylene reinforced with glass fibre Dimensions: 710W x 760D x 890H x 380 Seat Height Unit Weight: 10kg, SWL: 150kg Supplied assembled Supplied assembled Weather resistant, UV Stabilised, Glass fibre reinforced Stocked In: Anthracite, Black, White, Sliver Grey, Taupe Optional cushions available in Beige, Grey & White only 50mm thick cushion covered with polyster fabric & finished with piping CATAS Tested Matchine Products: Ares Chair, Ares Barstool
- Matching Products: Ares Chair, Ares Barstool Made in Europe





Avoca Chair









- Stackable
 Suitable for indoor commercial use only
 Seat: 10mm Basswood veneer bentwood shell with lacquer finish
 Frame: Heavy duty DIA22.2 x 1.8mm tube chrome legs
 Dimensions: 515W x 550D x 860H x 450 Seat Height

- Dimensions: 515W x 550D x 860H x 450 Se Unit Weight: 4kg SWL: 120kg Supplied unassembled easy to assemble Stocked In: Black, White, Beech Replaceable feet Matching Products: Avoca Barstool Made in China

Avoca PVC Chair







- Stackable
- Suitable for indoor commercial use only Seat: 10MM Basswood veneer bentwood shell, foam lined with PVC finish Seat: 10MM Basswood veneer bentwood shell, foam lin and stitched edge Frame: Heavy duty DIA22.2 x 1.8MM tube chrome legs Dimensions: 515W x 550D x 860H x 450 Seat Height Unit Weight: 4kg SWL: 120kg Supplied unassembled - easy to assemble Stocked In: Black Replaceable feet Matching Products: Avoca PVC Barstool Made in China

Corio Mk2 Chair







- Stackable
- Suitable for indoor commercial use only Seat: Quality PU vinyl

- Seat: Quality PU viny!
 Frame: Heavy duty welded tubes chrome legs
 Dimensions: 430W x 600D x 930H x 500 Seat Height
 Unit Weight: 5kg
 SWE: 120kg
 Supplied unassembled easy to assemble
 Stocked In: Black, Chocolate
 Replaceable feet
 Matching Products: Corio Mk2 Barstool
 Made in China

Cross Chair









- Stackable
 Suitable for indoor or outdoor use
 Made of UV stabilised polypropylene reinforced with glass fibre
 Dimensions: W510 x D510 x H870 Seat Height 440
 Unit Weight: 3.6kg
 SWL: 150Kg
 Supplied assembled
 Stocked In: Anthracite Black White Taune & Olive Green

- Suppried assembled
 Stocked In: Anthracite, Black, White, Taupe & Olive Green
 Weather resistant, UV Stabilised, Glass fibre reinforced
 Made in Europe

Diva Chair













- Stackable Suitable for indoor and outdoor commercial use
- Suitable for indoor and outdoor commercial use
 Made of UV stabilised polypropylene reinforced with glass fibre
 Dimensions: 575W x 520D x 850H x 470 Seat Height
 Arm Height: 650H
 Unit Weight: 5kg, SWL: 150kg
 Supplied assembled
 Weather resistant, UV Stabilised, Glass fibre reinforced
 Stocked In: Anthracite, Black, Green, Silver Grey, Red, White
 Special Order Colours: Light Blue
 Replaceable feet, Drainage hole available at an extra cost
 CATAS Tested
 Made in Europe





Dolce Chair









- Suitable for indoor and outdoor commercial use
- Seat: Made of UV stabilised polypropylene Legs: Strong DIA25MM anodized aluminium legs Will not rust Dimensions: 555W x 570D x 800H x 450 Seat Height
- Arm Height: 655H

- Arm Height: 655H
 Unit Weight: 4kg, SWL: 150kg
 Supplied assembled, Weather resistant, UV Stabilised
 Stocked In: Anthracite, Black, Green, Orange, Red, White
 Special Order Colours: Beige
 Replaceable feet, Drainage hole available at an extra cost
 Matching Products: Vita Chair, Gio Barstool
 Made in Europe

Dream Folding Chair











- Stackable
 Suitable for indoor or outdoor use
 Designed by Frederic Boonen
 Folds flat for stacking and ease of storage
 Made of UV stabilised polypropylene reinforced with glass fibre
- Dimensions:
 Open: W480 x D520 x H820 Seat Height 450
 Flat: W480 x D110 x H940
 Unit Weight: 5.5kg
 SWL: 150kg
 Supplied assembled
 Weather resistant
 Made in Europe

Felix Chair - Ply Seat







- Suitable for indoor commercial use only
- Seat: moulded ply seat
 Frame: powder coated steel stocked in black or white. Many other colours available

- to order.
 Legs: Solid Timber
 Dimensions: \$25W x 510D x 810H
 Seat Height: 460mm
 Chair comes flat packed (Chair can be supplied assembled at extra cost)
 Stocked In: White Frame / Natural, Black Frame / Lancaster Oak
 Matching Products: Felix Chair Vinyl Seat, Felix Barstool Ply Seat, Felix Barstool Vinyl Seat
- Made in Europe

Felix Chair - Vinyl Seat







- Suitable for indoor commercial use only Seat: moulded ply with foam and black vinyl. Other colours available import to order Frame: powder coated steel stocked in black or white. Many other colours available

- Frame: powder coated steel stocked in black or white. Many other colours available import to order.

 Legs: Solid Timber

 Dimensions: \$25W x \$10D x 810H

 Seat Height: 490mm

 Chair comes flat packed (Chair can be supplied assembled at extra cost)

 Stocked In: Black Frame / Chocolate, Black Frame / Lancaster Oak

 Matching Products: Felix Chair Ply Seat, Felix Barstool Ply Seat, Felix Barstool Vinyl Seat
- Seat
 Made in Europe

Florence Chair - Timber Seat







- Suitable for indoor commercial use only

- Suitable for indoor commercial use only
 Seat: Stain finish solid European beech
 Frame: Quality stain finish solid European beech
 Dimensions: 440W x 440D x 850H x 460 Seat Height
 Unit Weight: 8kg
 SWL: 120kg
 Chair frame comes assembled seat is to be installed with screws supplied (Chair can be supplied assembled at extra cost)
 Stocked In: Chocolate, Natural
 Matching Products: Florence Barstool Timber Seat
 Made in China & Europe

 $Note: Specifications\ based\ on\ Chinese\ product.\ Slight\ differences\ will\ be\ found\ with\ the\ European\ Version\ product.$





Florence Chair - Vinyl Seat







- Suitable for indoor commercial use only Seat: Quality foam and vinyl (Chocolate and Black) Frame: Quality stain finish solid European beech Dimensions: 440W x 440D x 850H x 480 Seat Height

- Unit Weight: 8kg SWL: 120kg Chair frame comes assembled seat is to be installed with screws supplied

- (Chair can be supplied assembled at extra cost)

 Stocked In: Chocolate, Natural

 Matching Products: Florence Barstool Vinyl Seat

 Made in China & Europe

Note: Specifications based on Chinese product. Slight differences will be found with the European Version

Genoa Chair - Timber Seat







- Suitable for indoor commercial use only
 Seat: Stain finish solid European beech wood
 Frame: Quality stain finish solid European beech wood with Steel bracing
 Dimensions: 425W x 425D x 810H x 450 Seat Height

- Dimensions: 425W x 425D x 810H x 450 Seat Height
 Unit Weight: 9kg
 SWL: 120 kg
 SWL: 120 kg
 Supplied unassembled easy to assemble
 (Chair can be supplied assembled at extra cost)
 Stocked In: Antique Walnut
 Matching Products: Genoa Stool Timber Seat, Genoa Barstool Timber Seat
 Made in China

Genoa Chair - Vinyl Seat







- Suitable for indoor commercial use only
- Suitable for indoor commercial use only
 Seat: Viryl Seat
 Frame: Quality stain finish solid European beech wood with Steel bracing
 Dimensions: 425W x 425D x 810H x 480 Seat Height
 Unit Weight: 8kg
 SWL: 120 kg
 Supplied unassembled easy to assemble
 (Chair can be supplied assembled at extra cost)
 Stocked In: Antique Walnut Stain & Dark Tan Viryl
 Matching Products: Genoa Stool Viryl Seat, Genoa Barstool Viryl Seat
 Made in China

Lisa Armchair









- Stackable
 Suitable for indoor and outdoor commercial use
 Made of UV stabilised polypropylene reinforced with glass fibre
 Dimensions: 540W x 530D x 820H x 450 Seat Height
 Unit Weight: 3.8kg, SWL: 150kg
 Supplied assembled
 Weather resistant, UV Stabilised, Glass fibre reinforced
 Stocked In: Anthracite, Black, White, Taupe
 Special Order Colours: Red & Olive Green
 CATAS Tested
 Made in Europe

Loft Armchair









- Stackable
- Stackable
 Suitable for indoor and outdoor commercial use
 Made of UV stabilised polypropylene reinforced with glass fibre
 Dimensions: 540W x 530D x 820H x 450 Seat Height
 Unit Weight: 3.7kg, SWL: 150kg
 Supplied assembled
 Weather resistant, UV Stabilised, Glass fibre reinforced
 Stocked In: Anthracite, Black, White, Taupe
 Special Order Colours: Olive Green
 CATAS Tested
 Made in Europe





Lucy Chair







- Stackable
 Suitable for indoor and outdoor commercial use
 Made of UV stabilised polypropylene reinforced with glass fibre
 Dimensions: 450W x 530D x 820H x 450 Seat Height
 Unit Weight: 3.3kg, SWL: 150kg
 Supplied assembled
 Weather resistant, UV Stabilised, Glass fibre reinforced
 Stroked for Anthracite, Black, White, Taupe

- Stocked In: Anthracite, Black, White, Taupe Special Order Colours: Olive Green CATAS Tested

Marcel Chair









- Stackable
 Suitable for indoor or outdoor use
 Made of UV stabilised polypropylene reinforced with glass fibre
 Dimensions: W450 x D520 x H850 Seat Height 440
 Unit Weight: 3.5kg
 SWL: 150Kg
 Supplied assembled
 Stocked In: Anthracite, Black, White, Taupe & Olive Green
 Weather resistant, UV Stabilised, Glass fibre reinforced
 Made in Europe

Marcel XL Armchair









- Suitable for indoor or outdoor use
- Suitable for indoor or outdoor use Made of UV stabilised polypropylene reinforced with glass fibre Dimensions: W570 x D520 x H850 Seat Height 440 Unit Weight: 3.9kg SWL: 150kg SWL: 150kg Supplied assembled Stocked In: Anthracite, Black, White, Taupe & Olive Green Weather resistant, UV Stabilised, Glass fibre reinforced Made in Europe

- · Made in Europe

Maya Chair











- Suitable for indoor and outdoor commercial use
- Suitable for Indoor and outdoor commercial use Made of UV stabilised polypropylene reinforced with glass fibre Dimensions: 460W x 535D x 815H x 450 Seat Height Unit Weight: 4kg SWL: 150kg Supplied assembled Weather resistant, UV Stabilised, Glass fibre reinforced Stocked In: Anthracite, Black, Orange, Silver Grey, White, Green Replaceable feet

- Replaceable feet CATAS Tested Matching Products: Maya Barstool Made in Europe

Memphis Chair







- Suitable for indoor commercial use only Dimensions: 440W x 495D x 865H Seat: Quality foam and vinyl (Black) Frame: Quality stain finish solid European Beech Stocked in Natural or Wenge Frame with Black Vinyl Seat 30 Frame colours and 26 Fabric Options available for custom orders Made in Europe





Monna Chair









- Stackable
 Suitable for indoor and outdoor commercial use
 Made of UV stabilised polypropylene reinforced with glass fibre
 Dimensions: 450W x 530D x 820H x 450 Seat Height
 Unit Weight: 3.8kg, SWL: 150kg
 Supplied assembled
 Weather resistant, UV Stabilised, Glass fibre reinforced
 Stocked In: Anthracite, Black, White, Taupe
 Special Order Colours: Red & Olive Green
 CATAS Tested
 Made in Europe

Ottoman











- Suitable for indoor commercial use only
 Seat: Quality vinyl
 Frame: Strong timber frame
 Dimensions Cube: 430W x 430D x 450 Seat Height
 Dimensions Rectangle: 1200W x 430D x 450 Seat Height
 Cube Unit Weight: 6kg
 Rectangle Unit Weight: 13kg
 SWL: 120kg
 Cube Stocked In: Black, Chocolate, Red, Orange & Green
 Rectangle Stocked In: Black, Chocolate, Red
 Replaceable feet
 Made in China

Palm Armchair







- WARRANIY

 Stackable up to 6 high
 Suitable for indoor and outdoor commercial use
 Seat & Back: Flat wire reinforced UV stabilized PE Wicker
 Frame: Fully welded heavy duty aluminium legs
 Dimensions: 560W x 550D x 880H x 450 Seat Height
 Arm Height: 665
 Unit Weight: 5kg
 SWL: 120kg
 Supplied assembled
 Stocked In: Chocolate
 Replaceable feet
 Matching Products: Palm Chair, Palm Barstool
 Made in China

Palm Chair







- Stackable up to 6 high

 Suitable for indoor and outdoor commercial use

 Seat & Back: Flat wire reinforced UV stabilized PE Wicker
 Frame: Fully welded heavy duty aluminium legs

 Dimensions: 460W x 570D x 900H x 460 Seat Height

 Unit Weight: Skg

 SWL: 120kg

 Supplied assembled

- Stocked In: Chocolate Replaceable feet Matching Products: Palm Armchair, Palm Barstool Made in China

Sky Chair













- Suitable for indoor and outdoor commercial use Made of UV stabilised polypropylene reinforced with glass fibre Dimensions: 540W x 600D x 810H x 450 Seat Height

- minerisions: 340W x 600D x 810H x 450 Seat Height
 Unit Weight: 5kg
 SWL: 150kg
 Supplied unassembled Assembly required
 Weather resistant, UV Stabilised, Glass fibre reinforced
 Stocked In: Black, Anthracite, Red, White, Mango & Taupe
 CATAS Tested
 Madule Fusers





Sky Lounge











- MARKANII

 Suitable for indoor and polypropylene reinforced with glass fibre Dimensions: 600W x 710D x 830H x 380 Seat Height Unit Weight: 5.2kg SWL: 150kg Supplied unassembled Assembly required Weather resistant, UV Stabilised, Glass fibre reinforced Stocked In: Black, Anthracite, Red, White, Mango & Taupe CATAS Tested Made in Europe

Snow Chair











- Stackable
 Suitable for indoor or outdoor use
 Made of UV stabilised polypropylene reinforced with glass fibre
 Dimensions: W20x D560 x H830 Seat Height 470
 Unit Weight: 4.4kg
 SWL: 150Kg
 Supplied assembled
 Weather resistant, UV Stabilised, Glass fibre reinforced
 Level 4 AFRDI Approved Black
 Stocked in: Black, Red, Anthracite, Taupe, Mango, White
 Made in Europe

- · Made in Europe

Vettro Chair







- Stackable
 Suitable for indoor commercial use only
 Seat: Quality vinyl
 Frame: Strong durable fully welded aluminium frame with timber look legs
 Dimensions: 470W x 570D x 940H x 480 Seat Height
 Unit Weight: 6kg
 SWL: 120kg
 Supplied assembled
 Stocked In: Black Vinyl Brown Legs, Chocolate Vinyl Brown Legs
 Made in China

Victor Chair









- Suitable for indoor or outdoor use
- Suitable for indoor or outdoor use Made of UV stabilised polypropylene reinforced with glass fibre Dimensions: W450 x D520 x H850 Seat Height 440 Unit Weight: 3.6kg SWL:150kg Supplied assembled Stocked In: Anthracite, Black, White, Taupe & Olive Green Weather resistant, UV Stabilised, Glass fibre reinforced Made in Furone

- Made in Europe

Victor XL Armchair











- Suitable for indoor or outdoor use Made of UV stabilised polypropylene reinforced with glass fibre Dimensions: W570 x D520 x H850 Seat Height 440 Unit Weight: 4kg SWL: 150kg SWL: 150kg Supplied assembled Stocked In: Anthracite, Black, White, Taupe & Olive Green Weather resistant, UV Stabilised, Glass fibre reinforced Made in Furgee

- · Made in Europe























Vienna Chair - Timber Seat







- Suitable for indoor commercial use only
 Seat: Stain finish solid European Beech
 Frame: Quality stain finish solid European beech wood
 Dimensions: 390W x 420D x 780H x 460 Seat Height
 Unit Weight: 6kg
 SWI: 120kg
 Chair frame comes assembled seat is to be installed with screws supplied (Chair can be supplied assembled at extra cost)
 Stocked In: Chocolate, Natural
 Matching Products: Vienna Barstool Timber Seat
 Made in China & Europe
 Note: Specifications based on Chippea product.

 $Note: Specifications\ based\ on\ Chinese\ product.\ Slight\ differences\ will\ be\ found\ with\ the\ European\ Version\ product.$

Vita Chair









- WARRANIY

 Stackable up to 6 high

 Suitable for indoor and outdoor commercial use

 Seat: Made of UV stabilised polypropylene
 Legs: Strong DIAZ5MM anodized aluminium legs Will not rust
 Dimensions: 485W x 570 x 800H x 450 Seat Height
 Unit Weight: 3kg, SWL: 150kg, Supplied assembled
 Weather resistant, UV Stabilised
 Stocked In: Anthracite, Black, Green, Orange, Red, White
 Special Order Colours: Beige
 Replaceable feet, Drainage hole available at an extra cost
 Level 4 AFRDI Approved Black
 Matching Products: Dolce Armchair, Gio Barstool
 Made in Europe

Zeb Chair







- Stackable Suitable for indoor commercial use only

- Suitable for indoor commercial use only Seat: Quality vinyl Frame: Strong durable fully welded steel frame Dimensions: 460W x 570D x 960H x 460 Seat Height Unit Weight: 7kg SWL: 120kg Supplied assembled Stocked In: Black Vinyl Black Legs Made in China









- Suitable for Vita, Dolce, Diva, Maya, Ares, Artemis, Verona, Capri, Florida & Ibiza Chairs.
 Made with a strong durable fully welded steel frame and foam filled tyres
 Unit Weight: 30kg
 Supplied assembled
 Stocked In: Black hammer tone
 Replaceable tyres and stacking crates





























www.quicksew.com.au Page 101 Freecall 1800 065 068



Air Barstool 65/75











- Suitable for indoor and outdoor commercial use
- Made of UV stabilised polypropylene reinforced with glass fibre
- Dimensions: 65: 440W x 540D x 950H x 650 Seat Height 75: 440W x 540D x 1050H x 750 Seat Height
- Unit Weight: 5kg
- SWL: 135kg
- Supplied unassembled easy to assemble
- Weather resistant, UV Stabilised, Glass fibre reinforced
- · Stocked In: Anthracite, Black, White, Red, Orange, Green, Taupe
- · Replaceable feet
- · Matching Products: Air Chair, Air XL Armchair
- · Made in Europe

Ares Barstool











- · Suitable for indoor and outdoor commercial use
- Made of UV stabilised polypropylene reinforced with glass fibre
- Dimensions: 480W x 580D x 820H x 750 Seat Height
- · Unit Weight: 6.2kg
- SWL: 135kg
- Weather resistant, UV Stabilised Will not fade under direct sunlight
- Stocked in: Anthracite, Black, White, Chocolate, Taupe

Block Stool







- · Suitable for indoor commercial use only
- Seat: Quality vinyl
- Frame: Fully welded heavy duty 25x25x1.5MM 304 grade stainless steel frame
- · Dimensions: 390W x 390D x 820 Seat Height
- · Unit Weight: 5kg
- SWL: 120kg
- Stocked In: Black Vinyl Brushed Stainless Steel Frame
- · Replaceable feet
- · Made in China

Corio Mk2 Barstool







- · Stackable
- · Suitable for indoor commercial use only
- · Seat: Quality vinyl
- \cdot $\;$ Frame: Fully welded heavy duty tube chrome leg frame
- Dimensions: 470W x 510D x 1025H x 765 Seat Height
- · Unit Weight: 6kg
- SWL: 120kg
- · Supplied unassembled easy to assemble
- Stocked In: Black, Chocolate
- · Replaceable feet
- · Matching Products: Corio Mk2 Chair
- · Made in China



















Cross Bar Stool 65/75









- · Suitable for indoor and outdoor commercial use
- · Made of UV stabilised polypropylene reinforced with glass fibre
- 65: 450W x 500D x 960H x 650 Seat Height 75: 450W x 520D x 1060H x 750 Seat Height
- · Unit Weight: 5kg
- SWL: 135kg
- Supplied unassembled easy to assemble
- · Weather resistant, UV Stabilised, Glass fibre reinforced
- Stocked In: Anthracite, Black, White, Olive Green, Taupe
- Replaceable feet
- · Matching Products: Cross Chair
- · Made in Europe











- · Suitable for indoor and outdoor commercial use
- Supplied Frame Only: Fully Welded Heavy Duty Brushed 304 Grade Stainless Steel
- Optional Featured Seat: Werzalit by Gentas Stool Top DIA340 See page 24
- Dimensions: 380W x 380D x 760 Seat Height
- · Unit Weight: 8kg
- SWL: 120kg
- · Frame supplied assembled (seat can be attached at extra cost)
- · Replaceable feet
- · Seat made in Europe

Felix Barstool - Ply Seat







- Suitable for indoor commercial use only
- Seat: moulded ply seat
 Frame: powder coated steel stocked in black or white. Many other colours available
 to order.
 Legs: Solid Timber:

- Legs: Solid Timber
 Dimensions: \$500W x 595D x 1085H
 Seat Height: 740mm
 Chair comes flat packed (Chair can be supplied assembled at extra cost)
 Stocked In: White Frame / Natural, Black Frame / Lancaster Oak
 Matching Products: Felix Barstool Vinyl Seat, Felix Chair Ply Seat, Felix Chair Vinyl
 Seat
- Made in Europe











- Suitable for indoor commercial use only Seat: moulded ply with foam and black vinyl. Other colours available import to order Frame: powder coated steel stocked in black or white. Many other colours available

- Frame: powder coated steel stocked in black or white. Many other colours available import to order.
 Legs: Solid Timber
 Dimensions: 580W x 595D x 1085H
 Seat Height: 760mm
 Stool comes flat packed (Chair can be supplied assembled at extra cost)
 Stocked In: Black Frame / Chocolate, Black Frame / Lancaster Oak
 Matching Products: Felix Barstool Ply Seat, Felix Chair Ply Seat, Felix Chair Vinyl
 Seat
- Seat
 Made in Europe





Florence Stool - Timber Seat







- · Suitable for indoor commercial use only
- · Seat: Stain finish solid European beech
- · Frame: Quality stain finish solid European beech
- · Dimensions: 440W x 440D x 1100H x 750 Seat Height
- · Unit Weight: 10kg
- SWL: 120kg
- Chair frame comes assembled seat is to be installed with screws supplied (Chair can be supplied assembled at extra cost)
- Stocked In: Chocolate, Natural
- · Matching Products: Florence Chair Timber Seat
- · Made in China & Europe





Florence Stool - Vinyl Seat







- · Suitable for indoor commercial use only
- · Seat: Quality foam and vinyl (Chocolate and Black)
- · Frame: Quality stain finish solid European Beech
- · Dimensions: 440W x 440D x 1100H x 780 Seat Height
- Unit Weight: 10kg
- SWL: 120kg
- Chair frame comes assembled seat is to be installed with screws supplied (Chair can be supplied assembled at extra cost)
- Stocked In: Chocolate, Natural
- · Matching Products: Florence Chair Vinyl Seat
- · Made in China & Europe

Note: Specifications based on Chinese product. Slight differences will be found with the European Versio





Genoa Stool & Barstool - Timber Seat







- · Suitable for indoor commercial use only
- · Seat: Stain finish solid European beech wood
- · Frame: Quality stain finish solid European beech wood with St
- Barstool Dimensions: 65: 425W x 425D x 1010H x 650 Seat Height 75: 425W x 425D x 1090H x 730 Seat Height Stool Dimensions:
- 45: 425W x 425D x 450 Seat Height 65: 425W x 425D x 650 Seat Height 75: 425W x 425D x 730 Seat Height
- Barstool Unit Weight: 10kg
- Stool Unit Weight: 8kg
- SWL: 120 kg
- · Supplied unassembled easy to assemble
- Stocked In: Antique Walnut
- Made in South East Asia



Genoa Stool & Barstool - Vinyl Seat







- · Suitable for indoor commercial use only
- · Seat: Vinvl Seat
- · Frame: Quality stain finish solid European beech wood with St
- Barstool Dimensions:
 65: 425W x 425D x 1010H x 680 Seat Height
 75: 425W x 425D x 1090H x 760 Seat Height Stool Dimensions:
- 45: 425W x 425D x 480 Seat Height 65: 425W x 425D x 680 Seat Height 75: 425W x 425D x 760 Seat Height
- Barstool Unit Weight: 9kg Stool Unit Weight: 7kg
- SWL: 120 kg
- · Supplied unassembled easy to assemble
- Stocked In: Antique Walnut
- · Made in South East Asia





Gio Stool







- Suitable for indoor and outdoor commercial use
- Seat: Made of UV stabilised polypropylene
- Legs: Strong 25x25MM anodized aluminium legs Will not rust
- · Dimensions: 470W x 490D x 955H x 765 Seat Height
- · Unit Weight: 4kg
- SWL: 135kg
- · Weather resistant, UV Stabilised
- · Stocked In: Black, Green, Red, Orange, White
- Special Order Colours: Beige
- · Replaceable feet
- · Matching Products: Vita Chair, Dolce Armchair
- · Made in Europe

Marcel Bar Stool 65/75









- · Suitable for indoor and outdoor commercial use
- $\cdot \quad \mathsf{Made} \ \mathsf{of} \ \mathsf{UV} \ \mathsf{stabilised} \ \mathsf{polypropylene} \ \mathsf{reinforced} \ \mathsf{with} \ \mathsf{glass} \ \mathsf{fibre}$
- Dimensions: 65: 440W x 500D x 960H x 650 Seat Height 75: 450W x 520D x 1060H x 750 Seat Height
- · Unit Weight: 5kg
- SWL: 135kg
- Supplied unassembled easy to assembleWeather resistant, UV Stabilised, Glass fibre reinforced
- · Stocked In: Anthracite, Black, White, Olive Green, Taupe
- · Replaceable feet
- Matching Products: Marcel Chair & Marcel XL Armchair

Maya Barstool 65/75









- Suitable for indoor and outdoor commercial use
- $\cdot \quad \mathsf{Made} \, \mathsf{of} \, \mathsf{UV} \, \mathsf{stabilised} \, \mathsf{polypropylene} \, \mathsf{reinforced} \, \mathsf{with} \, \mathsf{glass} \, \mathsf{fibre}$
- Dimensions: 440W x 500D x 980H x 650 Seat Height
- · Unit Weight: 5kg
- SWL: 135 kg
- · Supplied assembled
- · Weather resistant, UV Stabilised
- · Stocked in: Black, Anthracite, Taupe, White
- Matching product to the Maya Chair
- · Made in Europe

Palm Stool







- · Suitable for indoor and outdoor commercial use
- · Seat & Back: Flat wire reinforced UV stabilized PE Wicker
- · Frame: Fully welded heavy duty aluminium legs
- · Dimensions: 470W x 530D x 1100H x 780 Seat Height
- · Unit Weight: 5kg
- SWL: 120kg
- Stocked In: Chocolate
- · Replaceable feet
- Matching Products: Palm Chair, Palm Armchair
- · Made in China



















Victor Bar Stool 65/75









- Suitable for indoor and outdoor commercial use
- · Made of UV stabilised polypropylene reinforced with glass fibre
- - 65: 440W x 500D x 960H x 650 Seat Height 75: 450W x 520D x 1060H x 750 Seat Height
- · Unit Weight: 5kg
- SWL: 135kg
- · Supplied unassembled easy to assemble
- · Weather resistant, UV Stabilised, Glass fibre reinforced
- Stocked In: Anthracite, Black, White, Olive Green, Taupe
- · Matching Products: Victor Chair & Victor XL Armchair
- Made in Europe





Vienna Stool - Timber Seat







- Suitable for indoor commercial use only
 Seat: Stain finish solid European beech
 Frame: Quality stain finish solid European beech
 Dimensions: 390W x 420D x 1070H x 760 Seat Height
 Unit Weight: 6kg
 SWL: 120kg
 Chair frame comes assembled seat is to be installed with screws supplied (Chair can be supplied assembled at extra cost)
 Stocked in: Chocolate, Natural
 Matching Products: Vienna chair Timber Seat
 Made in China & Europe

 Note: Specifications based on Chinese product. Slight differences will be found with the Europe

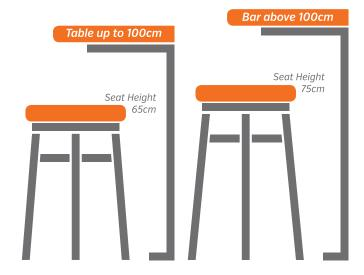
Note: Specifications based on Chinese product. Slight differences will be found with the European Version





HOW TO CHOOSE

THE RIGHT STOOL **HEIGHT**

















Aruba Armchair







- Stackable
 Suitable for indoor and outdoor commercial use
 Made of UV stabilised polypropylene reinforced with glass fibre
 Seat: Beige cushion available at an extra cost 50mm thick cushion covered with
 polyester fabric & finished with piping, washable & suitable for outdoor use
 Dimensions: 740W x 750D x 800H x 440 Seat Height
 Arm Height: 650 up to 750 H
 Unit Weight: 7.5kg, SWL: 150kg, Supplied assembled
 Weather resistant, UV Stabilised, Glass fibre reinforced
 Stocked In: Anthracite, Chocolate Special Order Colours: White
 Replaceable feet, CATA T ested
 Matching Products: All Resin Rattan Range Products
 Made in Europe
 3 Month warranty on cushions

California Tub Chair







- Suitable for indoor and outdoor commercial use
 Made of UV stabilised polypropylene reinforced with glass fibre
 Seat: Beige cushion available at an extra cost 50mm thick cushion covered with polyester
 fabric & finished with pijning, washable & suitable for outdoor use
 Dimensions: 5900V x 630D x 900H x 420 Seat Height

- Arm Height: 650H

 Unit Weight: 10kg, SWL: 150kg, Supplied unassembled easy to assemble Weather resistant, UV Stabilised, Glass fibre reinforced

 Stocked In: Anthracite, Chocolate Special Order Colours: White

- Replaceable feet
 CATAS Tested
 Matching Products: All Resin Rattan Range Products
 Made in Europe

Capri Chair







- Suitable for indoor and outdoor commercial use
 Made of UV stabilised polypropylene reinforced with glass fibre
 Dimensions: 560W x 600D x 840H x 450 Seat Height

- Arm Height: 660H Unit Weight: 4kg, SWL: 150kg, Supplied assembled Weather resistant, UV Stabilised, Glass fibre reinforced Stocked In: Anthracite, Chocolate Special Order Colours: White
- Replaceable feet CATAS Tested
- Matching Products: Verona Chair, All Resin Rattan Range Products Made in Europe

Daytona Chair









- Stackable
 Suitable for indoor and outdoor commercial use
 Made of UV stabilised polypropylene reinforced with glass fibre
 Dimensions: 550W x 610D x 810H x 450 Seat Height
 Unit Weight: 3.5kg, SWL: 150kg
 Supplied assembled
 Weather resistant, UV Stabilised, Glass fibre reinforced
 Stocked In: Anthracite, Chocolate
 Special Order Colours: White
 Replaceable feet
 CATAS Tested
 Matching Products: Panama Armchair, All Resin Rattan Range Pn

- Matching Products: Panama Armchair, All Resin Rattan Range Products Made in Europe

Florida Chair







- Stackable
- Stackable
 Suitable for indoor and outdoor commercial use
 Made of UV stabilised polypropylene reinforced with glass fibre
 Dimensions: 450W x 550D x 880H x 460 Seat Height
 Unit Weight: 4kg, SWL: 150kg
 Supplied assembled
 Weather resistant, UV Stabilised, Glass fibre reinforced
 Stocked In: Anthracite, Chocolate

- Special Order Colours: White Replaceable feet CATAS Tested

- Matching Products: Ibiza Armchair, Jamaica Barstool, All Resin Rattan Range Products
 Made in Europe





Ibiza Armchair







- Stackable
 Suitable for indoor and outdoor commercial use
 Made of UV stabilised polypropylene reinforced with glass fibre
 Dimensions: 570W x 550D x 880H x 460 Seat Height
 Arm Height: 650H
 Unit Weight: 5.5kg, SWL: 150kg, Supplied assembled
 Weather resistant, UV Stabilised, Glass fibre reinforced
 Stocked In: Anthracite Chocolate

- Stocked In: Anthracite, Chocolate Special Order Colours: White Replaceable feet CATAS Tested

- Matching Products: Florida Chair, Jamaica Barstool, All Resin Rattan Range Products Made in Europe

Jamaica Barstool







- WARRANIT

 Stackable

 Suitable for indoor and outdoor commercial use

 Made of UV stabilised polypropylene reinforced with glass fibre

 Dimensions: 430W x 490D x 110H x 750 Seat Height

 Unit Weight: 5kg, SWL: 135kg

 Supplied assembled

 Weather resistant, UV Stabilised, Glass fibre reinforced

 Stocked In: Anthracite, Chocolate

 Special Order Colours: White

 Replaceable feet

 CATAS Tested

 Matching Products: Florida Chair, Ibiza Armchair, All Resin Rattar Matching Products: Florida Chair, Ibiza Armchair, All Resin Rattan Range Products Made in Europe

Panama Armchair







- WARRANIY
 Stackable
 Suitable for indoor and outdoor commercial use
 Made of UV stabilised polypropylene reinforced with glass fibre
 Dimensions: 5800 x 640D x 800H x 450 Seat Height
 Arm Height: 680 780H
 Unit Weight: 5kg, SWL: 150kg, Supplied assembled
 Weather resistant, UV Stabilised, Glass fibre reinforced
 Stocked In: Anthracite, Chocolate
 Special Order Colours: White
 Replaceable feet
 CATAS Tested
 Matching Products: Daytona Chair, All Resin Rattan Range Products
 Made in Europe

Verona Chair







- Stackable
- Suitable for indoor and outdoor commercial use
- Suitable for indoor and outdoor commercial use Made of UV stabilised polypropylene reinforced with glass fibre Dimensions: 470W x 600D x 840H x 455 Seat Height Unit Weight: 3.6kg, SWL: 150kg, Supplied assembled Weather resistant, UV Stabilised, Glass fibre reinforced Stocked In: Anthracite, Chocolate Special Order Colours: White Replaceable feet CATAS Tested

- Matching Products: Capri Armchair, All Resin Rattan Range Products Made in Europe

Ares 80 Table - 800x800









- Suitable for indoor use
 Suitable for shaded outdoor use*
 Available in: Black, White, Anthracite, Chocolate, Taupe & Caramel
 Dimensions: 800L x 800W x 750H
 Supplied unassembled
 The Ares Table is produced with a single injection of polypropylene by means of the
 latest generation of air moulding technology
 Unit Weight: 14 kg
 Weather resistant, semi UV Stabilised

*Warranty will not cover excessive fading if placed in direct sunlight.





Ares 140 Table - 1400x800











- Suitable for indoor use
 Suitable for shaded outdoor use*
 Available in: Black, White, Anthracite, Chocolate, Taupe & Caramel
 Dimensions: 1400L x 800W x 750H

- Dimensions: 140UL x 80UW x 750H Supplied unassembled The Ares Table is produced with a single injection of polypropylene by means of the latest generation of air moulding technology Unit Weight: 14 kg Weather resistant, semi UV Stabilised

- *Warranty will not cover excessive fading if placed in direct sunlight.

Bali Table - 940x940







- WARRANIY
 Suitable for indoor and outdoor commercial use
 Top: SMM dark tempered glass top
 Frame: Aluminium frame covered with UV stabilised polypropylene
 Dimensions: 940W x 940D x 750H
 Unit Weight: 22kg
 Supplied unassembled easy to assemble
 Weather resistant, UV Stabilised
 Stocked In: Anthracite, Chocolate Special Order Colours: White
 4 x adjustable Feet
 Replaceable feet

- Replaceable feet CATAS Tested Matching Products: Tahiti Table, All Resin Rattan Range Products Made in Europe

Ibiza Table







- Suitable for indoor and outdoor commercial use*. Available Sizes: 800x800SQ, 1400x800RCT, 1800x900RCT Unit Weights: 800x800 18kg, 1400x800 31kg, 1800x900 41kg Supplied unassembled easy to assemble Weather resistant, UV Stabilised
- Stocked In: Anthracite, Chocolate Special Order Colours: White Made in Europe
- Matching Products: All other products in the Resin Rattan Range

* Only white table tops are covered under warranty for use in direct sunlight conditions. Tables with dark coloured tops should only be used in shaded outdoor areas.

Orlando Table - 800x800







- Suitable for indoor and outdoor commercial use
- Made with an aluminium frame covered with UV stabilised polypropylene Dimensions: 800W x 800D x 750H Unit Weight: 14kg Supplied unassembled easy to assemble

- Supplied unasserinided easy to a Weather resistant, UV Stabilised Stocked In: Anthracite, Chocolate Special Order Colours: White 4 x adjustable Feet Replaceable feet

- Matching Products: Orlando Table 1400x800, All Resin Rattan Range Products Made in Europe

Orlando Table - 1400x800







- Suitable for indoor and outdoor commercial use
 Made with an aluminium frame covered with UV stabilised polypropylene
 Dimensions: 1400W x 800D x 750H
 Unit Weight: 23kg
 Supplied unassembled easy to assemble

- Supplied unlassembled easy to assemble
 Weather resistant, UV Stabilised
 Stocked In: Anthracite, Chocolate Special Order Colours: White
 4 x adjustable Feet
 Replaceable feet
 Matching Products: Orlando Table 800x800, All Resin Rattan Range Products
 Made in Europe













Riva Table & Bar Bases







- Suitable for indoor and outdoor commercial use
- Made with an aluminium frame (painted) covered with UV stabilised polypropylene
- Table Maximum Suitable Table Top Size: 800x800 15kg Dimensions: 450W x 450D x 710H Unit Weight: 8kg

Bar Table - Maximum Suitable Table Top Size: 700x700 - 12kg Dimensions: 450W x 450D x 1040H Unit Weight: 11kg

- · Supplied unassembled easy to assemble
- Weather resistant, UV Stabilised
 Stocked In: Anthracite, Chocolate
- Special Order Colours: White
- Matching Products: All Resin Rattan Range Products



Tahiti Table - 1800x940







- Suitable for indoor and outdoor commercial use Top: SMM dark tempered glass top Frame: Aluminium frame covered with UV stabilised polypropylene Dimensions: 1800W x 940D x 750H

- Unit Weight: 32kg Supplied unassembled easy to assemble Weather resistant, UV Stabilised Stocked In: Anthracite, Chocolate Special Order Colours: White

- Replaceable feet
 CATAS Tested
 Matching Products: Bali Table, All Resin Rattan Range Products
 Made in Europe

Monaco Lounge Table







- Made of durable weather-resistant resin reinforced with glass fibre will never unravel or rust!
 UV Protected
- UV Protected
 Suitable for indoor and outdoor commercial use
 Dimensions: 930L x 550D x 470H
 Stocked in: Anthracite, Chocolate
 Special order colour: White
 Supplied unassembled

- The Monaco Lounge Table is designed for self assembly.

 See assembly video at www.youtube.com/watch?v=sUikbLgctew

 Made in Europe



Tequila Lounge Side Table - 450x450







- Suitable for indoor and outdoor commercial use Made of UV stabilised polypropylene Dimensions: 450W x 450D x 450H Unit Weight: 2.5kg Supplied unassembled easy to assemble

- Weather resistant, UV Stabilised Stocked In: Anthracite, Chocolate Special Order Colours: White Replaceable feet

- neprocessore । eet. Matching Products: Tequila Lounge Coffee Table, All Resin Rattan Range Products Made in Europe









- Suitable for indoor and outdo

- Suitable for indoor and outdoor commerci. Made of UV stabilised polypropylene Dimensions: 920W x 530D x 450H Unit Weight: 4.6kg Supplied unassembled easy to assemble Weather resistant, UV Stabilised Stocked In: Anthracite, Chocolate Special Order Colours: White Bentscapile for

- Replaceable feet
 Matching Products: Tequila Lounge Side Table, All Resin Rattan Range Products
 Made in Europe





Monaco Lounge Armchair







- WARRANTY

 Made of durable weather-resistant resin reinforced with glass fibre-will never unravel or rust!

 UN Protected

 Suitable for indoor and outdoor commercial use
 Dimensions: 820W x 790D x 790H x 350 Seat Height
 Optional cushions available (seat & back) in Beige only 7 cm thick cushion covered with
 polyester fabric and finished with piping

 3 Month warranty on cushions
 Stocked in: Anthracite, Chocolate
 Special order colour: White
 Supplied unassembled
 The Monaco Lounge Armchair is designed for self assembly.
 See assembly video at www.youtube.com/watch?v=4QDFO6rt6Bk
 Made in Europe

Monaco Lounge Extension







- Fits with Monaco Lounges Made of durable weather-resistant resin reinforced with glass fibre- will never unravel or rust! UV Protected
- Suitable for indoor and outdoor commercial use Stocked in: Anthracite, Chocolate Special order colour: White

- Made in Europe





Monaco Lounge Set







2 x Monaco Lounge Armchairs (cushions optional) 1 x Monaco Lounge Sofa (cushions optional) 1 x Monaco Lounge Coffee Table

- Made of durable weather-resistant resin reinforced with glass fibre- will never unravel or rust!
 UV Protected
- Suitable for indoor and outdoor commercial use
- Optional cushions available (seat & back) in Beige only 7 cm thick cushion covered with polyester fabric and finished with piping 3 Month warranty on cushions Stocked in: Anthracite, Chocolate



Monaco Lounge Set XL







Includes:

2 x Monaco Lounge Armchairs (cushions optional) 1 x Monaco Lounge Sofa XL (cushions optional) 1 x Monaco Lounge Coffee Table

- Made of durable weather-resistant resin reinforced with glass fibre- will never unravel or rust!
 UV Protected

- OV Protected
 Stitable for indoor and outdoor commercial use
 Optional cushions available (seat & back) in
 Beige only 7 cm thick cushion covered with polyester
 fabric and finished with piping 3 Month warranty on cushions
 Stocked in: Anthracite, Chocolate



Tequila Lounge Set







- $2 \times Tequila$ Lounge Armchairs (cushions optional)
- $1 \times Tequila\ Lounge\ Sofa\ (cushions\ optional)$
- 1 x Tequila Lounge Coffee Table
- 2 x Tequila Side Coffee Tables
- · Stocked In: Anthracite, Chocolate





Tequila Lounge Armchair







- Stackable up to 3 high Suitable for indoor and outdoor commercial use
- Made of UV stabilised polypropylene reinforced with glass fibre
 Seat: Beige cushion available at an extra cost 50mm thick cushion covered with
 polyester fabric & finished with piping, washable & suitable for outdoor use
 Dimensions: 720W x 760D x 890H x 380 Seat Height
 Arm Height: 670H

- Arm Height: 6/0H
 Unit Weight: 9.3kg, SWL: 150kg, Supplied assembled
 Weather resistant, UV Stabilised, Glass fibre reinforced
 Stocked In: Anthracite, Chocolate Special Order Colours: White
 Replaceable feet, CATAS Tested
 Matching Products: Tequila Lounge Sofa, All Resin Rattan Range Products
 Made in Europe
 3 Month warranty on cushions

Tequila Lounge Sofa







- Stackable up to 3 high

- Stackable up to 3 high Suitable for indoor and outdoor commercial use Made of UV stabilised polypropylene reinforced with glass fibre Seat: Beige cushion available at an extra cost 50mm thick cushion covered with polyster fabric & finished with piping, washable & suitable for outdoor use Dimensions: 1280W x 770D x 890H x 380 Seat Height Arm Height 670H

- Arm Height: 12.5kg, SWL: 150kg, Supplied assembled
 Weather resistant, UV Stabilised, Glass fibre reinforced
 Stocked In: Anthracite, Chocolate Special Order Colours: White
 Replaceable feet, CATAS Tested
- Matching Products: Tequila Lounge Armchair, All Resin Rattan Range Products Made in Europe
- 3 Month warranty on cushions







Aqua Sunlounger







- Stackable
 Suitable for indoor and outdoor light commercial use
 Dimensions: 500W x 1870D x 300H
 Unit Weight: 108g, SWL: 135kg
 Weather resistant, UV Stabilised
 Supplied assembled
 Stocked In: White
 Made in Europe



Fiji Sunlounger







- WARRANIY

 Stackable

 Suitable for indoor and outdoor commercial use

 Made of UV stabilised polypropylene reinforced with glass fibre

 Seat: Beige cushion available at an extra cost 50mm think cushion covered with
 polyester fabric & finished with piping, washable & suitable for outdoor use
 Optional high quality fabric cushion also available in chocolate & anthracite.

 Dimensions: 730W x 1870D x 440H

 Unit Weight: 14kg, SWL: 150kg, Supplied assembled

 Weather resistant, UV Stabilised, Glass fibre reinforced

 Stocked In: Anthracite, Chocolate, White

 Replaceable feet

 CATAS Tested

 Matching Products: All Resin Rattan Range Products

- Matching Products: All Resin Rattan Range Products
 Made in Europe
 3 Month warranty on cushions



Havana Sunlounger







- Stackable
 Suitable for indoor and outdoor light commercial use
 Dimensions: \$40W x 1870D x 300H
 Unit Weight: 1285, SWL: 135Kg
 Weather resistant, UV Stabilised
 Supplied assembled
 Stocked In: White
 Made in Europe



Pacific Sunlounger











- Weather resistant, UV Stabilised, Glass fibre reinforced

- Weather resistant, UV Stabilised, Glass fibre reinforced
 Suitable for indoor and outdoor commercial use
 Frame: Made of UV stabilised polypropylene reinforced with glass fibre
 Seat: Made of breathable synthetic fabric
 Dimensions: 680W x 1930D x 350H
 Unit Weight: 16.5kg, SWL: 150 kg
 Supplied assembled
 Stocked In: White / White, White / Taupe, White / Turquoise, White / Blue, Dark Grey / Black, Black / Black
 Replaceable feet and fabric
 Made in Europe
 Matches with Ocean Side Table on page 33











www.quicksew.com.au Page 115 Freecall 1800 065 068



Mykonos Lounge Armchair







- 5 year structural warranty
 Suitable for indoor and outdoor use
 Dimensions: 730W x 720D x 750H x 330 Seat Height
 Unit Weight: 14kg
 SWL: 150 kg
 Supplied unassembled Easy assembly
 Weather resistant, UV Stabilised Will not fade under direct sunlight
 Stocked in: White, Silver Grey & Taupe
 Optional cushions available in Beige, Anthracite, Light Brown & White only 100mm thick
 cushion covered with Eisilk polyster fabric and finished with piping, Cushions are specially
 designed for Mykonos Lounge Set. Water resistant with UV for indoor/outdoor use.
 CATAS Tested
 Made in Europe
- Made in Europe



Mykonos Extension Part







- 5 year structural warranty Suitable for indoor and outdoor use Dimensions: 680W x 720D x 750H x 330 Seat Height

- Dimensions: 680W x 720D x 750H x 330 Seat Height
 Unit Weight: 10kg
 SWI: 150 kg
 Supplied unassembled Easy assembly
 Weather resistant, UV Stabilised Will not fade under direct sunlight
 Stocked in: White, Silver Grey & Taupe
 Optional cushions available in Beige, Anthracite, Light Brown & White only 100mm thick
 cushion covered with Etisilk polyster fabric and finished with piping. Cushions are specially
 designed for Mykonos Lounge Set. Water resistant with UV for indoor/outdoor use.
 CATAS Tested



Mykonos Lounge Table







- 5 year structural warranty Suitable for indoor and outdoor use Dimensions: 650W x 650D x 330H

- Dimensions: 650W x 650D x 330H
 Unit Weight: 7kg
 Supplied unassembled Easy assembly
 Weather resistant, UV Stabilised Will not fade under direct sunlight
 Stocked in: White, Silver Grey & Taupe
 Optional cushions available in Beige, Anthracite, Light Brown & White only 100mm thick
 cushion covered with Etisilk polyster fabric and finished with piping, Cushions are specially
 designed for Mykonos Lounge Set. Water resistant with UV for indoor/outdoor use.
 CATAS Tested
 Made in Europe





Mykonos Lounge Table XL







- Syear structural warranty
 Suitable for indoor and outdoor use
 Dimensions: 1300W x 650D x 330H
 Unit Weight: 14kg
 Supplied unassembled Easy assembly
 Weather resistant, UV Stabilised Will not fade under direct sunlight
 Stocked in: White, Silver Grey & Taupe
 Optional cushions available in Beige, Anthracite, Light Brown & White only 100mm thick cushion covered with Etisilk polyster fabric and finished with piping. Cushions are specially designed for Mykonos Lounge Set. Water resistant with UV for indoor/outdoor use.
 CATAS Tested
 Made in Europe











www.quicksew.com.au Page 117 Freecall 1800 065 068



SM France's "laminate-molded" table tops for the hospitality

and catering industry, are made of wood, glues and papers. The technique of molding and lamination by hot pressing gives the product qualities unmatched to date, especially in terms of weather resistance.

Recognised for its design and creation, SM France is considered the "leader of the table top". You will find SM France products in a large number of restaurant and café terraces around the

Available in a select range of sizes and finishes, these tops are durable, weatherproof, inexpensive and attractive.

FEATURES

- · Brand: SM France
- · 5 year structural warranty
- · Stocked in 8 finishes (as shown): Black, White, Arizona, Boston, Marble, Rustic Kansas, Stratos & Wenge
- Available Sizes (mm): 600R, 700R, 800R, 600x600SQ, 700x700SQ, 800x800SQ, 1200x800RCT
- · Edge Profile and Thickness: 25mm
- · Made in France
- · Moulded table top with a jointless, high impact and wear resistant surface also resistant to heat & burns from cigarettes. Hygienic & easy to clean
- · Suitable for indoor & outdoor commercial use

Sizes and Shapes available

Top Size mm		600 Dia	700 Dia	800 Dia
Weight (Kg)		4.3	5.7	6.9
Edge Profile (mm)		25	25	25
Core (mm)		17	17	16
Top Size (mm)	600x600	700×700	800x800	1200x800
Weight (Kg)	5.7	8.4	11	15.5
Edge Profile (mm)	35	35	35	35
Core (mm)	17	19	19	19

Note: It is advisable to select light finishes for use in direct sunlight conditions. Dark colours used in direct sunlight can heat up, become hot and fade over time. The core material can expand and result in warping at the edges. The manufacturer does not accept this as a warranty claim.

SM France Table Tops werzalit. Black White Stratos Marble Concrete Boston Rustic Kansas Maracaibo Arizona Wenge

Bistro Table Tops

- · 5 year structural warranty
- · Stocked in Marble & Sienna with Brass Edge
- · Available Sizes (mm): 600R & 700R
- · Edge Profile and Thickness: 25mm
- · Made in France
- · Moulded table top with a jointless, high impact and wear resistant surface also resistant to heat & burns from cigarettes. Hygienic & easy to clean
- · Suitable for indoor & outdoor commercial use





Gentas Table Tops GENTAS

These table tops are manufactured in Turkey by Gentas, using the renowned resin moulding process. Available in a select range of sizes and finishes, these tops are durable, weatherproof, inexpensive and attractive.

The foundation of each Gentas table top is a mix of quality hardwoods and softwoods, kiln-dried and blended with synthetic resins as well as anti-rot and anti-moisture agents. This mixture is compressed at 140°C under high pressure before the hardwearing and decorative layers are applied and inseparably moulded together.

This method produces high quality table tops which are seamless, hygienic, functional and suitable for indoor or outdoor use.

FEATURES

- · Suitable for indoor and outdoor commercial use
- · 2 year indoor structural warranty
- · 1 year outdoor structural warranty
- Surface: High impact joint less laminate surface resistant to wear, heat & burns from cigarettes. Hygienic & easy to clean
- Foundation: Mix of quality hardwoods and softwoods, kilndried and blended with synthetic resins as well as anti-rot and anti-moisture agents
- Available Sizes: 340R, 600R, 700R, 800R, 600x600SQ, 700x700SQ, 800x800SQ, 1400x800RCT
- · Indent size: 1200x800RCT
- Edge Profile and Thickness: (refer to website)
- · Unit Weights: (refer to website)
- Supplied unassembled Flat pack form
- Stocked In: Anthracite, Black, Chocolate, Light Beech, Marble, Nova Pine, Rustic Block Wood, Rustic Dark Oak, Shesman, Stratos, Travertine, Walnut, Wenge, White

Sizes and Shapes available

Top Size mm	340 Dia	600 Dia	700 Dia	800 Dia
Weight (Kg)	2	4	5	7
Edge Profile (mm)	25	25	25	25
Core (mm)	18	18	18	18
Top Size (mm)	600x600	700x700	800x800	1400x800
Weight (Kg)	7	10	12	21
Edge Profile (mm)	35	35	35	29
Core (mm)	20.5	20.5	20.5	21

Note: It is advisable to select light finishes for use in direct sunlight conditions. Dark colours used in direct sunlight can heat up, become hot and fade over time. The core material can expand and result in warping at the edges. The manufacturer does not accept this as a warranty claim.





Compact Laminate Duratop 2 YEAR

Born out of innovation, excellent materials and cutting-edge technology, the Compact Laminate Duratop offers great value for commercial venues. Its durable construction and sleek 12mm profile makes it a perfect table top for both indoor and outdoor applications.

Offered in Black, Rustic Block Wood, Shesman, Wenge and White, the Compact Laminate Duratop is constructed with layers of Kraft paper, dipped in resin and dried. These layers are then sandwiched between laminated top and bottom sheets, compressed and baked. A process called polymerisation melds them all together creating a solid-core panel that is an extra tough durable laminate.

Each colour is available in a range of different sizes in square, rectangle and round. The underside of each top has grooves that have been routed to be used as predrilling holes. This makes installation of Compact Laminate Duratops with most table bases simple and easy.

Stocked in:

- Black
- · Rustic Block Wood
- · Shesman
- · Wenge
- · White
- · Afyon Marble
- · Copperfield


Available Sizes: 600R, 690R, 800R, 600SQ, 690SQ, 800SQ, 600x800RCT & 1390x800RCT

Sizes and Shapes available

Top Size mm	600 Dia	690 Dia	800 Dia
Weight (Kg)	4.7	6.5	9
Edge Profile / Core (mm)	12	12	12
Top Size (mm)	600x600	690x690	800x800
Weight (Kg)	6.5	8.5	11
Edge Profile / Core (mm)	12	12	12
Top Size (mm)		600x800	1390x800
Weight (Kg)		8	19
Edge Profile / Core (mm)		12	12

Note: It is advisable to select light finishes for use in direct sunlight conditions. Dark colours used in direct sunlight can heat up, become hot and fade over time. The core material can expand and result in warping at the edges. The manufacturer does not accept this as a warranty claim.





Routed grooves to be used as predrilling holes



Air Table Top





- Suitable for indoor/outdoor useMade from Compact Laminate
- Available Sizes: 1800x900RCT, 1400x800RCT, 800x800SQ
- Edge Profile and Thickness: 12MM
- · Unit Weights: 800x800 12 kg, 1400x800 21kg, 1800x900 30kg
- Stocked In: Black and White
- Matching Products: Only suits Air Legs
- · Made in Europe



Tuscany Timber Table Top





- Suitable for indoor commercial use onlyAvailable in Chocolate and Natural finish
- · Made from Solid European Beech
- Available Sizes: 700mmx700mm (13kg), 800mmx800mm (16kg)
- Edge Profile and Thickness: 32MM
- · Unit Weights: 10 13kg
- · Supplied unassembled Flat pack form
- · Metal support strats underneath for added strength
- · Made in South East Asia



Genoa Table Tops





- · Made in South East Asia
- · Made from 38mm thick solid European Beech
- Available sizes 600mmx600mm (10kg), 700mmx700mm (14kg), 800mmx800mm (20kg)
- · Quality stained finish in Antique Walnut
- · Suitable for indoor use only
- · 2 year structural warranty
- Metal support struts on underneath for added strength











www.quicksew.com.au Page 122 Freecall 1800 065 068



Air Legs 5 YEAR WARRANTY







- Suitable for indoor and outdoor commercial use
- Available In: Black and White
- Made of polypropylene
- Matching Products: Air Tables, Air chair

Dimensions: Small 725H x 530W x 580D Medium 725H x 1120W x 580D Large 725H x 1530W x 580D

- Replaceable feet
- Supplied upassembled
- Unit Weight: 8.3 kg
- Made in Europe



Alexi Table and Bar Base **ZYEAR**



- Top Plate: Pressed steel top plate with 8 x fastening points
- Pole: 75DIA 304 grade stainless steel pole
- Base: 304 grade stainless steel wrapped over a cast iron disc base
- Brushed stainless steel finish
- 5 x adjustable Feet
- Supplied unassembled easy to assemble
- Replaceable feet

Replaceative rees: Standard Height: 450Dia base at 720H Unit Weight: 22kg Maximum Suitable Table Top Size: 800x800mm square - 15kg

- Bar Height: 450Dia base at 1070H
- Unit Weight: 24kg Maximum Suitable Table Top Size: 800mm round 15kg
- Standard Height: 600Dia base at 720H Unit Weight: 30kg Maximum Suitable Table Top Size: 1100mm round 18kg



Astoria Aluminium Table and Bar Base



- Suitable for indoor and outdoor commercial use
- Top Plate: Cast aluminium top plate with 8 fastening points
- Pole: 60DIA aluminium pole
- Base: Cast aluminium 4 star base
- Stock In: Anodized aluminium finish, Black powder coat finish
- 4 x adjustable Feet
- Supplied unassembled easy to assemble
- Base Span: 650mm Diagonal
- Standard height: 720H Unit Weight: Anodized Base 3kg Black Base 6kg Maximum Suitable Table Top Size: 800x800mm square 15kg
- Bar height: 1090H Unit Weight: Anodized Base 4kg Black Base 7kg Maximum Suitable Table Top Size: 700mm square 12kg
- Notes: Anodized aluminium base does not have lead weights, Replaceable feet
- · Made in China (Black & Anodized Aluminium) & Europe (Black & White)

Note: Specifications based on Chinese product. Slight differences will be found with the European Version



Astoria Aluminium Twin Bar Table and Table Base







- Suitable for indoor and outdoor commercial use
- Top Plates: Cast aluminium top plates with 8 fastening points
- Poles: 60DIA aluminium poles
- Bases: Cast aluminium bases
- Stock In: Anodized aluminium finish, Black powder coat finish
- 4 x adjustable Feet
- Supplied unassembled easy to assemble
- Base Span: 600mm Pole Centre to Pole Centre: 600mm

Standard height: 720H Unit Weight: Anodized Base 5kg - Black Base 9kg Maximum Suitable Table Top Size: 1400x800mm rectangle - 22kg

- Bar height: 1090H Unit Weight: Anodized Base 6kg Black Base 10kg Maximum Suitable Table Top Size: 1200x800mm rectangle 20kg
- Notes: Anodized aluminium base does not have lead weights, Replaceable feet · Made in China (Black & Anodized Aluminium) & Europe (Black & White)

Note: Specifications based on Chinese product. Slight differences will be found with the European Version





Avila Table and Bar Base Average WARRANT





- Suitable for indoor and outdoor commercial use
- Top Plate: Cast aluminium top plate with 8 fastening points
- Pole: 60DIA aluminium pole
- · Base: Cast aluminium 4 star base
- Stock In: Anodized aluminium finish
- 4 x adjustable Feet
- · Supplied unassembled easy to assemble
- Replaceable feet
- Base Span: 650mm Diagonal
- Standard height: 720H Unit Weight: 8kg Maximum Suitable Table Top Size: 800x800mm square 15kg
- Bar height: 1090H Unit Weight: 1096 Maximum Suitable Table Top Size: 700 x 700mm square 12kg
- · Made in China





Avila Twin Table and Bar Base 2YEAR





- Suitable for indoor and outdoor commercial use
- Top Plates: Cast aluminium top plates with 8 fastening points
- Poles: 60DIA aluminium poles
- · Bases: Cast aluminium bases
- · Stock In: Anodized aluminium finish
- · 4 x adjustable Feet
- · Supplied unassembled easy to assemble
- Replaceable feet
- Base Span: 600mm Pole Centre to Pole Centre: 600mm
- Standard height: 720H Unit Weight: 11kg Maximum Suitable Table Top Size: 1400x800mm rectangle 22kg
- Maximum Suitable Table Top Size: 1200x800mm rectangle 20kg
- Made in China





Bistro Table and Bar Base WARRANT





- · Suitable for indoor commercial use only
- Top Plates: Cast iron top plates with 8 fastening points
- Poles: 60DIA Iron poles
- · Bases: Cast Iron bases
- Stock In: Black finish
- 4 x adjustable Feet · Supplied unassembled - easy to assemble
- Replaceable feet
- Standard height: 720H Unit Weight: 11kg Maximum Suitable Table Top Size: 800x800mm square 15kg Bar height: 1090H
- Unit Weight: 15kg Maximum Suitable Table Top Size: 700x700mm square 12kg
- Made in China and Europe

Note: Specifications based on Chinese product. Slight differences will be found with the European Version.





Blitz Folding Table and Bar Base ZYEAR WARRANTY







- Top Plate: Powder coated steel folding top plate with 8 fastening points
- · Pole: 60DIA aluminium pole
- Base: Cast aluminium 4 star stacking base
- Stock In: Anodized aluminium finish
- · 2 x adjustable Feet
- Replaceable feet
- Base Span: 650mm Diagonal

Standard height: 720H Unit Weight: 6kg Maximum Suitable Table Top Size: 800x800mm square - 15kg

- Bar height: 1090H
 Unit Weight: 8kg
 Maximum Suitable Table Top Size: 700x700mm square 12kg







Coral Round Table and Bar Base TOYEAR STREETHER STREETHE



- Suitable for indoor and sheltered outdoor commercial use only
- Top Plate: Heavy duty steel top plate with 8 fastening points
- Pole: Heavy duty steel pole Base: Heavy duty steel disc base
- Stock In: Anthracite, Black, White, Chocolate, Orange, Red, Green, Blue, Silver
- 5 x adjustable Feet
- Supplied unassembled easy to assemble
- Replaceable feet
- · Base Span: 600DIA
- Standard height: 720H, Unit Weight: 22kg
 Maximum Suitable Table Top Size: 800x800mm square 15kg
 Bar height: 1090H, Unit Weight: 24kg
 Maximum Suitable Table Top Size: 700x700mm square 12kg
- Twin bolt locking the top and base to prevent pole rotation





Coral Star Table and Bar Base TOYEAR SWARETHING



- Suitable for indoor and sheltered outdoor commercial use only
- Top Plate: Heavy duty steel top plate with 8 fastening points
- Pole: Heavy duty steel pole Base: Heavy duty steel 4 star base
- Stock In: Anthracite, Black, White, Chocolate, Orange, Red, Green, Blue, Silver
- Supplied unassembled easy to assemble
- Replaceable feet
- Base Span: 650mm Diagonal
- Standard height: 720H, Unit Weight: 12kg Maximum Suitable Table Top Size: 800x800mm square 15kg
- Bar height: 1090H, Unit Weight: 14kg
 Maximum Suitable Table Top Size: 700x700mm square 12kg
- Twin bolt locking the top and base to prevent pole rotation
- · Can be supplied in raw









- Description: Stylish cast iron table base. Aluminium pole. Cast iron top plate. Table base suitable for Gentas table tops up to 800mm square/800mm round. Black powder coat with stipple finish Made in China
- Recommend table top max weight and size: 12kg, 800mmx800mm
- Specifications: Total height 720mm, Pole Dia. 75mm, Top plate is cast iron 450mm wide including 8 x fastening points. Base span 590mm diameter.
- Stock In: Black & White
- · Adjustable levelling feet x 5.
- · Suitable for indoor commercial use only
- · Unit Weight: 20kg



Genoa Table and Bar Base ZYEARY





- · Made in South East Asia
- · Made from solid European Beech
- Standard height: 705mm, Unit Weight: 17kg · Bar height: 1020mm, Unit Weight: 18kg
- Quality stained finish in Antique Walnut
- · Metal Base
- · Suitable for indoor use only
- · Metal Base: 460 x 460mm
- · 4 x Adjustable feet





Marlo Table Base - Single and Twin





- Description: Stylish cast iron table base. Aluminium pole. Cast iron top plate. Table base suitable for Gentas table tops up to 800mm square/800mm round. Black powder coat with stipple finish Made in China
- Recommend table top max weight and size: 12kg, 800mmx800mm Specifications: Total height 720mm, Pole Dia. 75mm, Top plate is cast iron 450mm wide including 8 x fastening points. Base span 590mm x 590mm.
- Adjustable levelling feet.
- · Suitable for indoor use only
- · Unit Weight: 8kg



Metz Table Base - Single and Twin





- Suitable for indoor/outdoor commercial use
- Cast Aluminium table base with a black powder coat finish Single Recommend table top max weight: 12kg 800mmx800mm
- Twin Recommended table top max weight and size: 18kg 1200mmx800mm & 21kg 1400mmx800mm
- Adjustable levelling feet
- + Supplied unassembled comes in 4 easy to assemble segments.
- Unit Weight: 4kg
- Made in China



Riva Table and Bar Base







- Suitable for indoor and outdoor commercial use
- Made with an aluminium frame (painted) covered with UV stabilised polypropylene
- Made with an aluminium frame (painted) covered with UV stat Table Maximum Suitable Table Top Size: 800x800 15kg Dimensions: 450W x 450D x 710H Unit Weight: 8kg

 Bar Table Maximum Suitable Table Top Size: 700x700 12kg Dimensions: 450W x 450D x 1040H Unit Weight: 11kg

 Supplied unassembled easy to assemble
- · Weather resistant, UV Stabilised
- · Stocked In: Anthracite, Chocolate
- · Special Order Colours: White
- Replaceable feet
- · Matching Products: All Resin Rattan Range Products
- Made in Europe



Rega Table Base





- Suitable for indoor and outdoor commercial use
- Top Plates: 403 grade stainless steel top plate with 8 fastening points
- Pole: 60DIA 304 grade stainless steel pole
- Base: 304 grade stainless steel fixed base with shroud
- · Stock In: Brushed stainless steel finish
- · Bolt down base
- · Supplied unassembled
- Standard height: 720HUnit Weight: 5kg
- Maximum Suitable Table Top Size: 800x800mm square 15kg
- · Made in China





Roma Table and Bar Base AMERAN





- Suitable for indoor and outdoor commercial use
- Top Plate: Cast aluminium top plate with 8 fastening points
- Pole: 60DIA aluminium pole
- Base: Cast aluminium 4 star base wrapped with 304 grade stainless steel cover
- Stock In: Anodized aluminium finish and shiny stainless steel finish
- 4 x adjustable Feet
- Supplied unassembled easy to assemble
- Replaceable feet
- Base Span: 630mm Diagonal
- Standard height: 720H Unit Weight: 8kg Maximum Suitable Table Top Size: 800x800mm square 15kg
- Bar height: 1090H Unit Weight: 10kg Maximum Suitable Table Top Size: 700x700mm square 12kg
- Made in China





Roma Twin Table and Bar Base 2 YEAR WARRANN





- Suitable for indoor and outdoor commercial use
- Top Plates: Cast aluminium top plates with 8 fastening points
- Poles: 60DIA aluminium poles
- Bases: Cast aluminium bases wrapped with 304 grade stainless steel covers
- Stock In: Anodized aluminium finish and shiny stainless steel finish
- 4 x adjustable Feet
- Supplied unassembled easy to assemble
- Replaceable feet
- Base Span: 570mm Pole Centre to Pole Centre: 600mm
- Standard height: 720H Unit Weight: 12kg Maximum Suitable Table Top Size: 1400x800mm rectangle 22kg
- Bar height: 1090H Unit Weight: 16kg Maximum Suitable Table Top Size: 1200x800mm rectangle 20kg





Stirling Mk2 Table Base - Single and Twin WARRANT





- Suitable for indoor and outdoor commercial use
- Top Plate: 304 grade stainless steel top plate with 8 fastening points
- Pole: 60DIA 304 grade stainless steel pole
- Base: 304 grade stainless steel base
- Stock In: Brushed stainless steel finish
- 4 x adjustable feet 1 top adjuster on each base
- Supplied unassembled easy to assemble
- Replaceable feet

- Single Standard Height: 720H Unit Weight: 6kg Maximum Suitable Table Top Size: 800x800mm square 15kg
- Twin Standard Height: 720H
- Unit Weight: 8kg Maximum Suitable Table Top Size: 1400x800mm rectangle 22kg Base Span: 600mm Pole Centre to Pole Centre: 620mm





Titan Folding Table and Bar Base WARRANT



- Top Plate: Plastic folding top plate with 8 fastening points
- Pole: 60DIA aluminium pole Base: Cast aluminium 4 star stacking base
- Stock In: Anodized aluminium finish
- 2 x adjustable Feet
- Supplied unassembled easy to assemble
- Replaceable feet
- Base Span: 650mm Diagonal

Standard height: 720H Unit Weight: 8kg Maximum Suitable Table Top Size: 800x800mm square - 15kg

- Bar height: 1090H Unit Weight: 10kg Maximum Suitable Table Top Size: 700x700mm square 12kg







TABLE FRAMES





Preston Steel Table Frames







- · Suitable for indoor commercial use
- · Supplied unassembled
- 1.5mm steel tube
- Finishing: Powder Coating in White, Black or Metallic Silver
- Adjustable Feet included
- Made in China
- · Castor wheels available black or grey with red brake pedal



Available Sizes

- 740 x 740 x 720h
- 1140 x 740 x 720h
- 1340 x 740 x 720h 1790 x 790 x 720h
- · 1140 x 740 x 1040h
- 1340 x 740 x 1050h
- · 1490 x 790 x 1050h
- 1790 x 790 x 1050h
- · 1490 x 590 x 1050h
- 1790 x 590 x 1050h

Preston Aluminium Table Frames








- Suitable for indoor and outdoor commercial use
- Supplied unassembled
- 1.5mm aluminium tube
- Finishing: Powder Coating in White, Black or Metallic Silver
- Adjustable Feet included
- · Made in China
- · Castor wheels available black or grey with red brake pedal



Available Sizes

- 740 x 740 x 720h
- 1140 x 740 x 720h
- 1340 x 740 x 720h1790 x 790 x 720h
- 1140 x 740 x 1040h
- 1340 x 740 x 1050h
- 1490 x 790 x 1050h
- 1790 x 790 x 1050h
- 1490 x 590 x 1050h
- · 1790 x 590 x 1050h











Air Table







- Suitable for indoor and outdoor commercial use*.
- Available Sizes: 800x800SQ, 1400x800RCT, 1800x900RCT
 Unit Weights: 800x800 18kg, 1400x800 31kg, 1800x900 41kg
- Table height: 725mm
- · Available In: Black and White
- Made of polypropyleneMatching Products: Air chair
- · Replaceable feet
- · Made in Europe



Ares 80 Table - 800x800











- Suitable for shaded outdoor use*
 Available in: Black, White, Anthracite, Chocolate, Taupe & Caramel Dimensions: 800L x 800W x 750H

- The Ares Table is produced with a single injection of polypropylene by means of the latest generation of air moulding technology Unit Weight: 14 kg Weather resistant, semi UV Stabilised

Ares 140 Table - 1400x800











- Suitable for shaded outdoor use*
 Available in: Black, White, Anthracite, Chocolate, Taupe & Caramel Dimensions: 1400L x 800W x 750H

- Supplied unassembled. The Ares Table is produced with a single injection of polypropylene by means of the latest generation of air moulding technology. Unit Weight: 14 kg. Weather resistant, semi UV Stabilised.

Bali Table - 940x940







- Suitable for indoor and outdoor commercial use
- Suitable for indoor and outdoor commercial use Top: 5MM dark tempered glass top Frame: Aluminium frame covered with UV stabilised polypropylene Dimensions: 940W x 940D x 750H Unit Weight: 22kg Supplied unassembled easy to assemble Weather resistant, UV Stabilised Stocked In: Anthracite, Chocolate Special Order Colours: White 4x adjustable Feet Replaceable feet

- Replaceable feet
 CATAS Tested
 Matching Products: Tahiti Table, All Resin Rattan Range Products
 Made in Europe

Ibiza Table







- Suitable for indoor and outdoor commercial use*. Available Sizes: 800x800SQ, 1400x800RCT, 1800x900RCT Unit Weights: 800x800 18kg, 1400x800 31kg, 1800x900 41kg Table height: 725mm Supplied unassembled easy to assemble

- Weather resistant, UV Stabilised
 Weather resistant, UV Stabilised
 Stocked In: Anthracite, Chocolate Special Order Colours: White
 Made in Europe
 Matching Products: All other products in the Resin Rattan Range
- * Only white table tops are covered under warranty for use in direct sunlight conditions. Tables with dark coloured tops should only be used









^{*}Warranty will not cover excessive fading if placed in direct sunlight.

^{*}Warranty will not cover excessive fading if placed in direct sunlight.



Monaco Lounge Table







- Made of durable weather-resistant resin reinforced with glass fibre- will never unravel or rust! UV Protected
 Suitable for indoor and outdoor commercial use
 Dimensions: 930L x 550D x 470H
 Stocked in: Anthracite, Chocolate
 Special order colour: White

- Supplied unassembled
 The Monaco Lounge Table is designed for self assembly.
 See assembly video at www.youtube.com/watch?v=sUikbLgctew
 Made in Europe



Ocean Side Table









- Suitable for indoor and outdoor

- commercial use Dimensions: 450W x 450D x 460H Unit Weight: 3kg Supplied unassembled easy to
- Weather resistant, UV Stabilised
- Stocked In: Anthracite, Black, Silver Grey,
 Taupe and White
 Made in Europe



Orlando Table - 800x800







- Suitable for indoor and outdoor commercial use Made with an aluminium frame covered with UV stabilised polypropylene
- Dimensions: $800W \times 800D \times 750H$
- Unit Weight: 14kg Supplied unassembled easy to assemble
- Weather resistant, UV Stabilised Stocked In: Anthracite, Chocolate Special Order Colours: White 4 x adjustable Feet

- Replaceable feet
- Matching Products: Orlando Table 1400x800, All Resin Rattan Range Products Made in Europe

Orlando Table - 1400x800







- Suitable for indoor and outdoor commercial use
- Suitable for indoor and outdoor commercial use Made with an aluminium frame covered with UV stabilised polypropylene Dimensions: 1400W x 800D x 750H Unit Weight: 23kg Supplied unassembled easy to assemble Weather resistant, UV Stabilised Stocked In: Anthracite, Chocolate Special Order Colours: White 4 x adjustable Feet Replaceable feet Matching Products: Orlando Table 800 x 800 All Pagin Patton Pages Products

- Matching Products: Orlando Table 800x800, All Resin Rattan Range Products Made in Europe

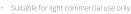












- 5 year structural warranty Dimensions: 1000W x 600D x 400H Made in Europe Stocked in: Black, Anthracite, Red, White, Mango & Taupe

- Stocked in: Black, Anthracitle, Red, White, Mango & Taupe
 Suitable for indoor and outdoor use
 Assembly required
 The Sky Lounge Table is produced with polypropylene reinforced with glass fiber
 obtained by means of the latest generation of air moulding technology
 Unit Weight: 7.3kg
 Weather resistant, UV Stabilised Will not fade under direct sunlight.
 excessive fading in a given period, refer to product warranties









Sky Side Table - 600x500







- Suitable for light commercial use only 5 year structural warranty Dimensions: 600W x 500D x 400H
- Made in Europe
 Stocked in: Black, Anthracite, Red, White, Mango & Taupe
 Suitable for indoor and outdoor use

- Assembly required
 The Sky Side Table is produced with polypropylene reinforced with glass fiber obtained by means of the latest generation of air moulding technology Unit Weight: 4.5kg
 Weather resistant, UV Stabilised Will not fade under direct sunlight.

- excessive fading in a given period, refer to product warranties

Sky Table







- Suitable for light commercial use only

- Suitable for light commercial use only 5 year structural warranty
 Available Sizes: 700x700SQ, 800x800SQ
 Unit Weights: 700x700-13.5kg, 800x800 14kg
 Made in Europe
 Stocked in: Black, Anthracite, White & Taupe
 Suitable for indoor and outdoor use
 Assembly required
 Produced with polypropylene reinforced with glass fiber obtained by means of the latest generation of air moulding technology
 Weather resistant, UV Stabilised Will not fade under direct sunlight.
 excessive fading in a given period, refer to product warranties



Tequila Lounge Side Table - 450x450







- Suitable for indoor and outdoor commercial use Made of UV stabilised polypropylene Dimensions: 450W x 450D x 450H Unit Weight: 2.5kg Supplied unassembled easy to assemble

- Weather resistant, UV Stabilised
 Stocked In: Anthracite, Chocolate
 Special Order Colours: White
 Replaceable feet
 Matching Products: Tequila Lounge Coffee Table, All Resin Rattan Range Products
 Made in Europe



Tequila Lounge Coffee Table - 920x530









- Suitable for indoor and outdoor commercial use

- Suitable for indoor and outdoor commerci Made of UV stabilised polypropylene Dimensions: 920W x 530D x 450H Unit Weight: 4.6kg Supplied unassembled easy to assemble Weather resistant, UV Stabilised Stocked In: Anthracite, Chocolate Special Order Colours: White Replaceable feet Matching Products: Tequilla Lounge Side Ta-

- Matching Products: Tequila Lounge Side Table, All Resin Rattan Range Products Made in Europe

Tahiti Table - 1800x940







- Suitable for indoor and outdoo commercial use
- Suitable for indoor and outdoor commercial use Top: 5MM dark tempered glass top Frame: Aluminium frame covered with UV stabilised polypropylene Dimensions: 1800W x 940D x 750H Unit Weight: 32kg Supplied unassembled easy to assemble Weather resistant, UV Stabilised Stocked In: Anthracite, Chocolate Special Order Colours: White 4 x adjustable Feet Replaceable feet

- · Replaceable feet
- REPIACEOIDE REEL CATAS Tested Matching Products: Bali Table, All Resin Rattan Range Products Made in Europe











Function Chair - Fabric 2 YEAR WARRANT





- · Suitable for indoor commercial use only
- · Seat & Back: Cushion made with high resiliency foam. Quality fire retardant fabric
- Heavy duty 25mm square steel tube frame
- Dimensions: 440W x 530D x 930H x 460 Seat Height
- · Unit Weight: 7kg
- SWL: 150kg
- · Supplied assembled
- · Chair trolley available
- Stocked In: Dark Blue Fabric with Gold Fleck or Black Fabric with Gold Fleck
- · Replaceable feet





Black Fabric-Black Frame Blue Fabric-Black Frame



Function Chair - Vinyl





- · Suitable for indoor commercial use only
- · Seat & Back: Cushion made with high resiliency foam. Quality fire retardant vinyl
- Heavy duty 25mm square steel tube frame
- Dimensions: 440W x 530D x 930H x 460 Seat Height
- · Unit Weight: 7kg
- SWL: 150kg
- · Chair trolley available
- · Stocked In: Black Vinyl with Silver or Black Frame
- · Replaceable feet
- · Made in China



Black Vinyl-Black Frame









- · Suitable for Duraseat Function Chairs
- Made with a strong durable fully welded steel frame and foam filled tyres
- Unit Weight: 15kg
- · Supplied assembled
- Stocked In: Black hammer tone
- · Replaceable tyres







Manhattan Banquet Table







- · Suitable for indoor commercial use only
- Top: High density durable polyethylene blow moulded top
- · Frame: Heavy duty steel frame
- · Dimensions: 1520DIA and 1800DIA x 740H
- · Unit Weight: 1520DIA: 25kg 1800DIA: 32kg
- · Supplied assembled
- · Easy folding leg system
- · Stocked In: White with powder coated grey frame
- Replaceable feet
- · Storage trolley available holds 12 tables
- Made in China



Manhattan Banquet Table Trolley

- · Suitable for indoor commercial use only
- Frame: Heavy duty steel frame
- Unit Weight: 35kg
- · Replaceable castors
- Holds 12 Manhattan Banquet Tables
- · Made in China
- · Assembly at extra cost








Manhattan Trestle Table







- · Suitable for indoor commercial use only
- · Top: High density durable polyethylene blow moulded top
- · Frame: Heavy duty steel frame
- · Dimensions: 1830x760 and 2420x760 x 740H
- · Unit Weight: 1830x760: 18kg 2420x760: 24kg
- Supplied assembled
- · Easy folding leg system
- · Stocked In: White with powder coated grey frame
- · Replaceable feet
- · Storage trolley available holds 20 tables
- · Made in China



Manhattan Trestle Table Trolley

- · Suitable for indoor commercial use only
- Frame: Heavy duty steel frame
- Unit Weight: 30kg
- Supplied unassembled easy to assemble
- · Replaceable castors
- · Holds 20 Manhattan Trestle Tables
- · Made in China
- · Assembly at extra cost











Teak Collection

Teak Outdoor Furniture	Page 138
Wicker Outdoor Furniture	Page 146







LOMBOK Chair with Cushions

Item No. Length Width Height Finish 201 81cm 85cm 80cm Smooth



LOMBOK Two Seater Sofa with Cushions

Item No.LengthWidthHeightFinish202146cm85cm80cmSmooth



LOMBOK

Three Seater Sofa with Cushion

Item No.LengthWidthHeightFinish203211cm85cm80cmSmooth



LOMBOK
Ottoman with Cushions

Item No. Length Width Height Finish 204 65cm 65cm 45cm Smooth



Lounger with Arms & Stool

Item No.DescriptionLengthWidthHeightFinish414Lounger76cm82cm99cmSmoothStool58cm53 cm40cmSmooth







Lounger
Item No. Length Width Height Addition

 412
 200cm
 65cm
 35cm

 412C
 200cm
 65cm
 45cm
 with Cushions



Lounge with Cushions

Item No.LengthWidthHeightFinish4121203cm73cm86cmSmooth4121C180cm70cm12cm







DAYBED Lounge with Cushions

 Item No.
 Length
 Width
 Height
 Finish

 4120RWW
 233cm
 90cm
 86cm
 Rustic White Wash

DAYBED Chair with Cushions

 Item No.
 Length
 Width
 Height
 Finish

 4125RWW
 90cm
 74cm
 74cm
 Rustic White Wash





DAYBED Lounge with Cushions

Item No.LengthWidthHeightFinish4120233cm90cm86cmSmooth

DAYBED Chair with Cushions

Item No.LengthWidthHeightFinish412590cm74cm74cmSmooth







KINGSTON Bench

Item No.	Length	Width	Height	Seats	Finish
323	120cm	59cm	94cm	2	Smooth
310	150cm	59cm	94cm	3	Smooth
309	180cm	59cm	94cm	4	Smooth



HERITAGE

Bench

Item No.	Length	Width	Height	Seats	Finish
317	120cm	71cm	101cm	2	Smooth
318	150cm	71cm	101cm	3	Smooth
319	180cm	71cm	101cm	4	Smooth



GRAND CAYMAN

Bench

Item No.	Length	Width	Height	Seats	Finish
307	135cm	56cm	45cm	2	Smooth
306	165cm	56cm	45cm	3	Smooth
305	195cm	56cm	45cm	4	Smooth



Bench

Item No.	Length	Width	Height	Seats	Finish
314	120cm	71cm	101cm	2	Smooth
315	150cm	71cm	101cm	3	Smooth
316	180cm	71cm	101cm	4	Smooth









MONTEGO **Dining Table**

Item No.	Length	Width	Height	Seats
820	80cm	80cm	75cm	4
861	100cm	100cm	75cm	4
847	150cm	150cm	75cm	8



Item No.	Length	Width	Height	Seats
848	150cm	80cm	75cm	6
849	180cm	80cm	75cm	8
843	150cm	100cm	75cm	6
864	180cm	100cm	75cm	8
842	210cm	100cm	75cm	8
874	240cm	100cm	75cm	10



MONTEGO Bar Table

100cm 885 180cm 60cm 100cm



KINGSTON Chair

Length Width Height Finish 47cm 59cm 94cm Smooth



KINGSTON

Chair with Arms Width 59cm Height Finish 94cm Smooth



FLINDERS Chair with Arms

Length Width Height Finish 58cm 64cm 87cm Smooth



MONTEGO Bar Stool

877 45cm 45cm 75cm Smooth



MADEIRA Folding Chair Length Width Height Finish 47cm 61cm 93cm Smooth



MADEIRA Folding Chair with Arms Length Width Height Finish 57cm 61cm 93cm Smooth







FLINDERS WICKER Chair with Arms

Hand Woven Wicker & Teak

Item No. Length Width Height Finish 6425 58cm 64cm

87cm Smooth



FLINDERS GREY WICKER Chair with Arms

Hand Woven Grey Wicker & Teak Hand Woven Wicker & Rt Length Width Height Finish Item No. Length Width 58cm 64cm 87cm Smooth 6425RWW58cm 64cm Item No. Length 58cm



FLINDERS WICKER RWW

Chair with Arms

Hand Woven Wicker & Rustic White wash Teak Height Finish 87cm Rustic White wash



PAMAMA

	Backless Bench				
Item No.	Length	Width	Height	Seats	Finish
301	45cm	41cm	46cm	1	Smooth
320	90cm	41cm	46cm	2	Smooth
304	120cm	41cm	46cm	2	Smooth
303	150cm	41cm	46cm	3	Smooth
302	180cm	41cm	46cm	4	Smooth
300	210cm	41cm	46cm	4	Smooth





Coffee Table

Item No.	Length	Width	Height	Finish
810RWW	90cm	55cm	45cm	Rustic White Wash
809RWW	135cm	65cm	45cm	Rustic White Wash



Coffee Table

Item No.	Length	Width	Height	Finish
810	90cm	55cm	45cm	Smooth
809	135cm	65cm	45cm	Smooth



Folding Coffee Table

814	45cm	45cm	45cm	Smooth
Item No.	Length	Width	Height	Finish



Coffee Table

211	50cm	50cm	45cm	Smooth			
Item No.	Length	Width	Height	Finish			
correc rabic							







6581 Florence Deluxe dining chair



6580 Florence Deluxe dining Arm chair



6425 Casablanca dining Chair



6561 Admiral Dining Chair



2131 Florence 1 Seat lounger



2132 Florence 2 Seat lounger



2133 Florence 3 Seat lounger





8061 Florence table 50x50



8062 Florence table 60x60



8063 Florence Low dining 1350x65x60H



8068 Florence table 80x80



ALEXANDER Dining Table

Item No.	Length	Width	Height	Seats	Finish
8241RWW	240cm	110cm	75cm	10	Rustic White Wash
8240RWW	300cm	110cm	75cm	12	Rustic White Wash



ALEXANDER Ding Table

Item No.	Length	Width	Height	seats	Finish
8243	210cm	100cm	75cm	8	Smooth
8241	240cm	110cm	75cm	10	Smooth
8240	300cm	110cm	75cm	12	Smooth





6500 Venice Deluxe Dining chair



2121 Venice 1 seat lounge 76Wx90Hx73D



2122 Venice 2 Seat Lounge 140Wx90Hx73D



2123 Venice 3 Seat Lounge 206Wx90Hx73D



8063 Venice Low dining 1350x65x60h



8061 Venice Coffee 50x50



8068 Venice table 80x80



8062 Venice Coffee 60x60



4025 Venice wicker sun bed



2124 Venice Ottoman 75x75x45H



6561 Venice Admiral Dining Chair



6560 Venice Admiral Bar chair 70H













Accent - Desking



PANEL END DESK

Top: Melamine 25mm Thickness
Side/ Square Corners: Melamine 25mm Thickness
Adjustable Feet


CODE	DIMENSION
IFDE1206	1200W x 600D x 725H
IFDE1207	1200W x 750D x 725H
IFDE1507	1500W x 750D x 725H
IFDE1807	1800W x 750D x 725H
IFDE1809	1800W x 900D x 725H
IFDE2109	2100W x 900D x 725H
OPTION	Fully Assembled



FIXED PANEL END DESK RETURN

Top: Melamine 25mm Thickness
Side/ Square Corners: Melamine 25mm Thickness
Adjustable Feet
Can be Assembled & Fitted to Left or Right Side

CODE	DIMENSION
IFFR0904	900W x 450D x 725H
IFFR0906	900W x 600D x 725H
OPTION	Fully Assembled



Other Colours Available see page 60



BOAT SHAPED BOARD TABLE

Top: Melamine 25mm Thickness
Base: Melamine 25mm Thickness
Adjustable Feet
Double Modesty 'H' Base

CODE	DIMENSION	
IFBOTB24	2400W x 1200D x 725H	
OPTION	Fully Assembled	

ROUND TOP TABLE

Top: Melamine 25mm Thickness

Base: Cross Base Melamine 25mm Thickness

Adjustable Feet

CODE	DIMENSION
IFRDTA09	Ø900 x 725H
IFRDTA12	Ø1200 x 725H
OPTION	Fully Assembled

Accent - Workstation



2 PIECE RADIAL WORKSTATION

Top: Melamine 25mm Thickness
Side/ Square Corners: Melamine 25mm Thickness
600mm Deep Left or Right Side Return
2 Cable Holes & Adjustable Feet

CODE	DIMENSION	
IFWSLH	1800W x 750D	
II WSEIT	1800W x 600D x 725H	
IFWSRH	1800W x 750D	
	1800W x 600D x 725H	
OPTION	Fully Assembled	



3 PIECE SPLAY WORKSTATION

Top: Melamine 25mm Thickness

1 Cable Hole

Side/ Square Corners: Melamine 25mm Thickness
Adjustable Feet

CODE	DIMENSION
IF3PWS1506	1500W x 1500W x 600D x 725H
IF3PWS1806	1800W x 1800W x 600D x 725H
IF3PWS1807	1800W x 1800W x 750D x 725H
OPTION	Fully Assembled





2 SMALL DRAWERS

Fixed Storage Unit No Lock
Fits Under Desk/ Workstation/ 600D Return
Partially Assembled in Carton

CODE	DIMENSION
IFFPS	404W x 505D x 297H
OPTION	Fully Assembled

1 SMALL DRAWER + 1 FILE DRAWER

Fixed File Storage Unit
Fits Under Desk/ Workstation/ 600D Return
Includes Master-Key Lock

CODE	DIMENSION
IFFP2L	404W x 505D x 445H
OPTION	Fully Assembled

3 SMALL DRAWERS

Fixed Storage Unit
Fits Under Desk/ Workstation/ 600D Return
Includes Master-Key Lock
Partially Assembled in Carton

CODE	DIMENSION
IFFP3L	404W x 505D x 445H
OPTION	Fully Assembled

Accent - Buffet & Bookcase









SLIDING DOOR BUFFET

Solid Back + 25mm Top Includes Master- Key Lock Adjustable Shelves Adjustable Feet

CODE	DIMENSION
IFBUSL12 (2 Doors + 2 Shelves)	1200W x 450D x 725H
IFBUSL15 (2 Doors + 2 Shelves)	1500W x 450D x 725H
IFBUSL18 (2 Doors + 2 Shelves)	1800W x 450D x 725H
OPTION	Fully Assembled

HINGED DOOR BUFFET

Solid Back + 25mm Top Includes Master- Key Lock Adjustable Shelves Adjustable Feet

CODE	DIMENSION
IFBUHGL09 (2 Doors + 1 Shelf + 1 Lock)	900W x 450D x 725H
OPTION	Fully Assembled

OPEN BOOKCASE

Solid Back + 25mm Top & 18mm Side Adjustable Shelves with Cliphook Support Adjustable Feet

CODE	DIMENSION
IFBC09 (1 Shelf)	900H x 900W x 300D
IFBC12 (2 Shelves)	1200H x 900W x 300D
IFBC15 (3 Shelves)	1500H x 900W x 300D
IFBC18 (4 Shelves)	1800H x 900W x 300D
IFBCSH	Extra Shelf
OPTION	Fully Assembled



-



2 SMALL DRAWERS + 1 FILE DRAWER

Mobile Storage Unit Includes Master-Key Lock *Partially Assembled in Carton*

CODE	DIMENSION
IFMP3L	406W x 510D x 670H
OPTION	Fully Assembled

4 SMALL DRAWERS

Mobile Storage Unit Includes Master-Key Lock *Partially Assembled in Carton*

CODE	DIMENSION
IFMP4L	406W x 510D x 670H
OPTION	Fully Assembled

CABINET - 4 FILE DRAWERS

25mm Top/ 18mm Side & Drawer Front Full Extension Runners with Adjustable Feet Includes Master-Key Lock *Partially Assembled in Carton*

CODE	DIMENSION
IFFC4L	1200H x 465W x 505D
OPTION	Fully Assembled

Accent - Cupboard & Hutch







STATIONERY CUPBOARD

Solid Back + 25mm Top & 18mm Side 2 Full Hinged Doors with Master- Key Lock 4 Adjustable 25mm Shelves Adjustable Feet

CODE	DIMENSION
IFSCL09	1800H x 900W x 450D
OPTION	Fully Assembled

STORAGE CUPBOARD/ BOOKCASE

Solid Back + 25mm Top & 18mm Side
2 Half Hinged Doors with Master- Key Lock
2 Adjustable 25mm Shelves (Bookcase)
1 Adjustable 25mm Shelf (Cupboard)
Adjustable Feet

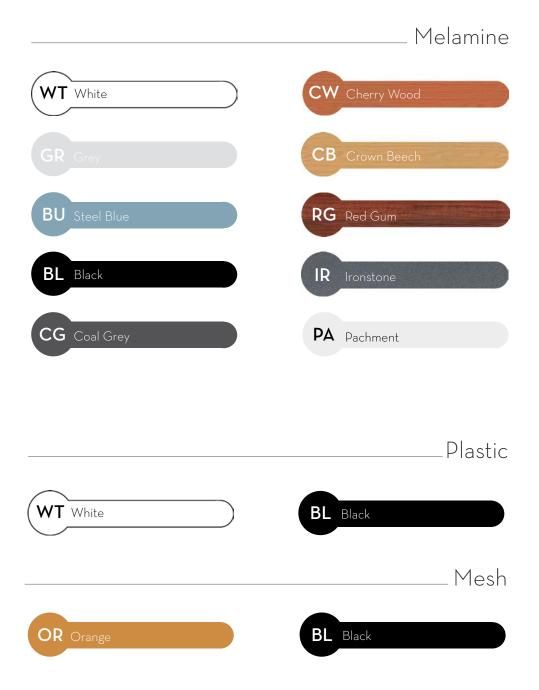
CODE	DIMENSION
IFCPBC	1800H x 800W x 450D
OPTION	Fully Assembled

ADJUSTABLE SHELF HUTCH

Solid Back + 25mm Top & 18mm Side Adjustable 25mm Shelves Plastic Corner Connectors

CODE	DIMENSION
IFHU12 (4 Shelves)	1200W x 300D x 1075H
IFHU15 (4 Shelves)	1500W x 300D x 1075H
IFHU18 (4 Shelves)	1800W x 300D x 1075H
OPTION	Fully Assembled

COLOR SWATCH





Warranty period for chairs, lounges and tables



Weight rating for individual chairs, lounges and tables*



Fully imported Chairs, lounges, tables, parts and components.



The Performance criteria adopted for certification by Furntech is based on Australian standards, e.g. Level 6 - Severe commercial and heavy industrial.*

*Weight limits are self-rated by Style Ergonomic Australia. AFRDI approved chairs are normally rated to 110kg.



Furntech is an independent not-for-profit technical organisation providing standards, testing product certification and research for buyers and sellers of furniture.



ARFDI rating for multi shift use and 160kg weight limit.



BIFMA is a third-party certification program that provides manufacturers with valuable feedback for evaluating the environmental, human, and social impacts of their furniture products for manufacturing, facility, and organisation.



EXPRESS RANGE	PAGE	- 88
LOCALLY UPHOLSTERED RANGE	PAGE	106

EXPRESS RANGE

THE FOLLOWING PRODUCT RANGE IS ONLY AVAILABLE IN THE COLOURS AS STATED IN THE SPECIFICATIONS

CAN BE SHIPPED WITHIN A WEEK OF ORDERING.









www.quicksew.com.au Page 156 Freecall 1800 065 068

R4 EXECUTIVE SEATING

WEB RANGE









- » Adjustable seat height
- » Adjustable seat and back angle
- » Adjustable weight tension
- » Fixed chrome arms
- » Available in high and low back
- » Knee tilt mechanism with 3 locking positions
- » 700mm aluminium base
- » Available in black, red and white PU only
- » Minor assembly required
- » Suitable for indoor use only
- » 5 year warranty
- » Weight limit is 120kg









WEB-HB



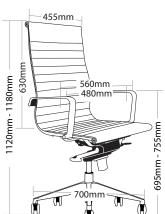
WEB-LB



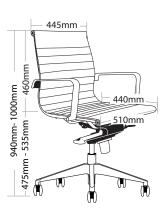
WEB-HR











AQUA RANGE













FEATURES

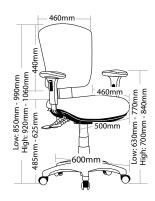
- » Adjustable seat height
- » Adjustable back height (ratchet)
- » Adjustable seat and back angle
- » Optional adjustable arms
- » Available in high and low back
- » Moulded seat and back foam
- » 3 lever ergonomic mechanism
- » 600mm black nylon base
- » Available in Metro black only
- » AFRDI tested to level 6
- » Minor assembly required
- » Suitable for indoor use only
- » 7 year warranty
- » Weight limit is 130kg



AQUA-L-MB



AQUA-LC-MB

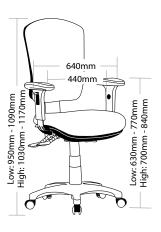




AQUA-H-MB



AQUA-HC-MB



CLICK RANGE













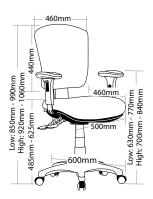
- » Adjustable seat height
- » Adjustable back height (ratchet)
- » Adjustable seat and back angle
- » Optional adjustable arms
- » Available in high and low back
- » Moulded seat and back foam
- » Square seat
- » 3 lever ergonomic mechanism
- » 660mm black nylon base
- » Available in Metro black only
- » AFRDI tested to level 6
- » Minor assembly required
- » Suitable for indoor use only
- » 7 year warranty
- » Weight limit is 130kg



CLICK-L-MB



CLICK-LC-MB

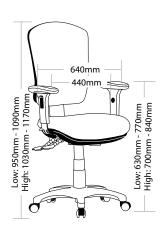




CLICK-H-MB



CLICK-HC-MB



HINO RANGE













FEATURES

- » Adjustable seat height
- » Adjustable back height (ratchet)
- » Adjustable seat and back angle
- » Adjustable weight tension
- » Optional adjustable arms
- » Moulded seat foam
- » Mega big boy seat
- » Mesh back
- » 3 lever heavy duty ergonomic mechanism
- » 700mm black nylon base
- » Chair not available with drafting kit
- » Available in Metro black only
- » AFRDI tested to level 6
- » Minor assembly required
- » Suitable for indoor use only
- » 7 year warranty
- » Weight limit is 140kg











CHEVY RANGE





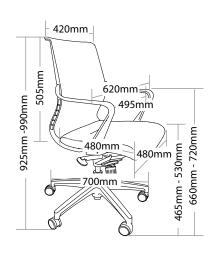




FEATURES

- » Adjustable seat height
- » Adjustable seat and back angle
- » Adjustable weight tension
- » Mesh back
- » Fixed arms
- » Knee tilt mechanism with 3 locking positions
- » 700mm black nylon base
- » Available in black only
- » Minor assembly required
- » Suitable for indoor use only
- » 5 year warranty
- » Weight limit is 120kg





Freecall 1800 065 068

VOLT RANGE

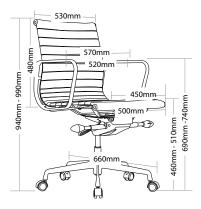








- » Adjustable seat height
- » Adjustable seat and back angle
- » Adjustable weight tension
- » Fixed arms
- » Knee tilt mechanism with 3 locking positions
- » 660mm heavy duty black aluminium base
- » Black powder coated frame
- » Available in black mesh, terracotta PU, tan PU and black PU
- » Minor assembly required
- » Suitable for indoor use only
- » 5 year warranty
- » Weight limit is 130kg











R4 EXECUTIVE SEATING

HILTON RANGE









FEATURES

HILTON-H/ HILTON-L

- » Adjustable seat height
- » Adjustable seat and back angle
- » Adjustable weight tension
- » Adjustable arms
- » Available in high and low back
- » Synchron mechanism with 3 locking positions
- » 700mm large black nylon base
- » Available in black PU only
- » Minor assembly required
- » Suitable for indoor use only
- » 5 year warranty
- » Weight limit is 120kg

HILTON-VC

- » Black metal frame
- » Available in black PU only
- » Minor assembly required
- » Suitable for indoor use only
- » 5 year warranty
- » Weight limit is 120kg

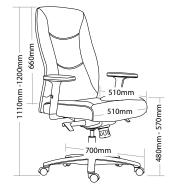


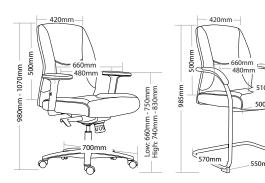




HILTON-L

HILTON-VC





CRUZ RANGE





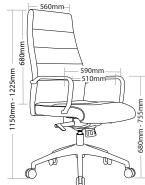




- » Adjustable seat height
- » Adjustable seat and back angle
- » Adjustable weight tension
- » Fixed chrome arms
- » Available in high and low back
- » Knee tilt mechanism with 3 locking positions
- » 700mm aluminium base
- » Available in black PU only
- » Minor assembly required
- » Suitable for indoor use only
- » 5 year warranty
- » Weight limit is 120kg

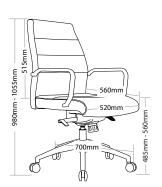








CRUZ-L



BOSTON RANGE









FFATURES

BOSTON-H/BOSTON-L

- » Adjustable seat height
- » Adjustable seat and back angle
- » Adjustable weight tension
- » Adjustable aluminium arms
- » Available in high and low back
- » High density foam
- » Synchron mechanism with 3 locking positions
- » 700mm aluminium base
- » Available in black PU only
- » Minor assembly required
- » Suitable for indoor use only
- » 5 year warranty
- » Weight limit is 120kg

BOSTON-VC

- » Chrome frame
- » High density foam
- » Available in black PU only
- » Minor assembly required
- » Suitable for indoor use only
- » 5 year warranty
- » Weight limit is 120kg

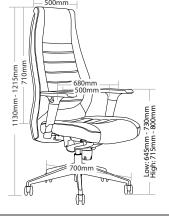




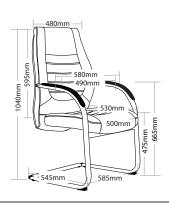


BOSTON-L

BOSTON-VC







FLASH RANGE









FEATURES

FLASH-H/FLASH-L

- » Adjustable seat height
- » Adjustable seat and back angle
- » Adjustable weight tension
- » Fixed arms
- » Available in high and low back
- » Knee tilt mechanism with 3 locking positions
- » 700mm aluminium base
- » Aluminium frame
- » Available in black leather only
- » Minor assembly required
- » Suitable for indoor use only
- » 5 year warranty
- » Weight limit is 120kg

FLASH-VC

- » Aluminium cantilever frame
- » Available in black leather only
- » Minor assembly required
- » Suitable for indoor use only
- » 5 year warranty
- » Weight limit is 120kg



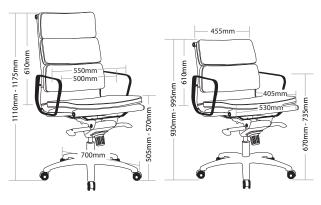
FLEX1H





FLEX1L

FLVC1





Freecall 1800 065 068

R4 EXECUTIVE SEATING

MAGNUM RANGE









FEATURES

MAGNUM-H/MAGNUM-L

- » Adjustable seat height
- » Adjustable seat and back angle
- » Adjustable weight tension
- » Fixed aluminium arms
- » Available in high and low back
- » Moulded seat and back foam
- » Knee tilt mechanism with 3 locking positions
- » 700mm aluminium base
- » Extremely comfortable
- » Available in black leather only
- » Suitable for indoor use only
- » 5 year warranty
- » Weight limit is 120kg

MAGNUM-VC

- » Fixed aluminium arms
- » Chrome cantilever frame
- » Extremely comfortable
- » Available in black leather only
- » Suitable for indoor use only
- » 5 year warranty
- » Weight limit is 120kg



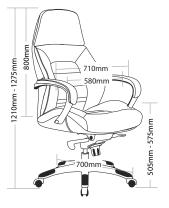




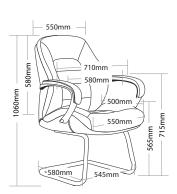
MAGNUM-L



MAGNUM-VC







NEO RANGE





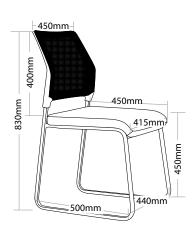




- » Not available with arms
- » Stackable
 - » Maximum 5 chairs on floor
- » Square tube
- » Mesh back
- » Padded seat
- » Black metal frame
- » Available in black only
- » Minor assembly required
- » Suitable for indoor use only
- » 3 year warranty
- » Weight limit is 120kg







VINN RANGE









- » Optional plastic or mesh back
- » Optional arms, tablet arm or stool
- » Optional black metal trolley, easy to move when stacked
- » Available in beam seating
- » Stackable
 - » Maximum 13 chairs on trolley
 - » Maximum 5 chairs on floor
 - » Maximum 3 chairs with stools or arms
- » Not stackable with tablet arms or stool with arms
- » Linkable except with tablet arms or arms
- » Chrome finish
- » Black plastic
- » Plastic under pan
- » Solid steel sled base frame
- » Available in black only
- » Suitable for indoor use only
- » 4 year warranty
- » Weight limit is 120kg



VINN-B



VINN-BA





VINN-BT

VINN-TRL



VINN-MB



VINN-MBA



VINN-MBT



VINN-B-ST



VINN-B-STA



VINN-MB-ST

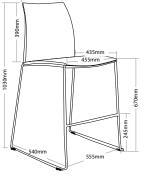


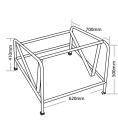
VINN-MB-STA



VINN-BA







VINN-BT

VINN-B-ST

VINN-TRL

POD SLED RANGE











- » Optional tablet arm
- » Optional black metal trolley, easy to move when stacked
- » Optional 4 legs or sled base chrome frame
- » Available in beam seating
- » Stackable
 - » Maximum 13 chairs on trolley
 - » Maximum 5 chairs on floor
 - » Not stackable with arms or tablet arms
- » Linkable except with tablet arms and arms
- » Plastic under pan
- » Available in black, red and white only
- » Suitable for indoor use only
- » 4 year warranty
- » Weight limit is 120kg







POD-SB



POD-SR



POD-SW



POD-SBA



POD-SRA



POD-SWA



POD-SBT



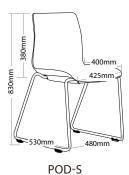


POD-SWT



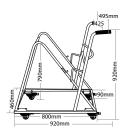
POD-TRL











POD-ST POD-TRL

R6 BEAM SEATING

POD RANGE













- » Optional 2, 3 or 4 seater
- » Heavy duty black metal beam frame
- » Adjustable feet
- » Available in black, red and white only
- » Minor assembly required
- » Suitable for indoor use only
- » 4 year warranty
- » Weight limit for 2 seater is 200kg
- » Weight limit for 3 seater is 300kg
- » Weight limit for 4 seater is 350kg



B-Black R-Red W-White















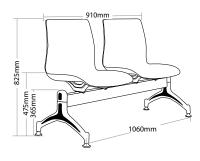


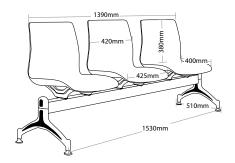


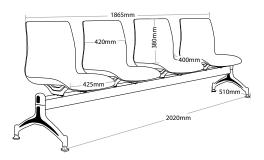












R7 BREAKOUT SEATING

TONIC RANGE









FEATURES

- » High density seat foam
- » Moulded back foam
- » Solid rod base sled chrome frame
- » Available in Sega charcoal and red only
- » Minor assembly required
- » Suitable for indoor use only
- » 5 year warranty
- » Weight limit is 120kg



COLOUR



C-Sega charcoal



R-Sega red







BACK VIEW



555mm 5500mm 5590mm 5900mm

TECHNO RANGE

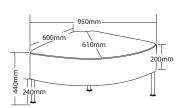








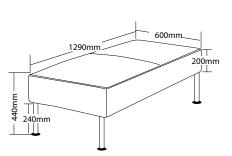
TECHNO-1





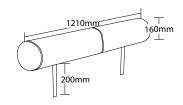
- » High density foam
- » Linkable
- » Plywood inner frame
- » Chrome metal feet
- » Available in black PU only
- » Minor assembly required
- » Suitable for indoor use only
- » 2 Year warranty
- » Weight limit is 120kg











DEMO RANGE









FEATURES

- » Adjustable seat height
- » Swivel seat
- » Moulded foam
- » 700mm aluminium 4 star base
- » Plywood shell
- » Available in black and white PU only
- » Minor assembly required
- » Suitable for indoor use only
- » 5 year warranty
- » Weight limit is 120kg





B-Black



W-White

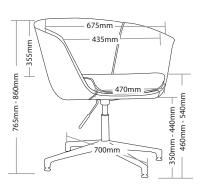


DEMO-B



SIDE VIEW





ORION RANGE





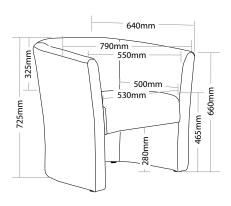




- » High density foam
- » Steel frame
- » Plastic feet
- » Available in black PU only
- » Minor assembly required
- » Suitable for indoor use only
- » 3 year warranty
- » Weight limit is 120kg







JADEN RANGE







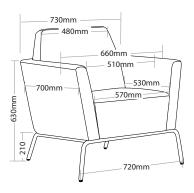




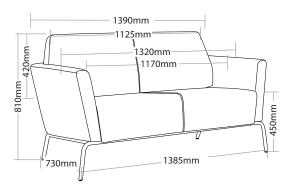
FEATURES

- » Optional 1 or 2 seater
- » High density foam
- » Stainless steel frame
- » Solid timber inner frame
- » Available in black PU only
- » Minor assembly required
- » Suitable for indoor use only
- » 5 year structural warranty
- » Weight limit for 1 seater is 130kg
- » Weight limit for 2 seater is 260kg









RUBY RANGE









FEATURES

- » Steel frame
- » Stainless steel legs
- » Suitable for indoor use only
- » Available in black, red and white PU only
- » Minor assembly required
- » Suitable for indoor use only
- » 5 year warranty
- » Weight limit is 120kg



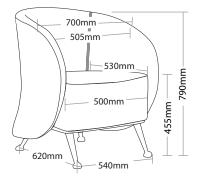
RUBY-B







RUBY-R











B-Black R-Red W-White

PLAZA RANGE













- » Optional 1, 2 or 3 seater
- » Pocket spring seat
- » Loose cushions upholstered both sides
- » Zig zag steel spring
- » Webbed base
- » Solid hardwood frame
- » Stainless steel feet
- » Available in black PU only
- » Minor assembly required
- » Suitable for indoor use only
- » 5 year warranty
- » Weight limit for 1 seater is 130kg
- » Weight limit for 2 seater is 260kg
- » Weight limit for 3 seater is 390kg



PL-2S

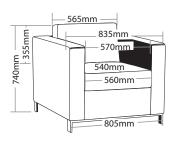


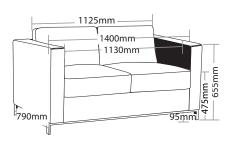


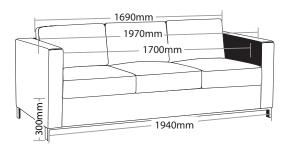




PL-3S







CAD RANGE







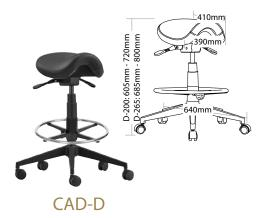




FEATURES

- » Adjustable seat height
- » Adjustable seat angle
- » Optional drafting kit
- » Optional glides or brake castors
- » Saddle seat
- » Nylon castors
- » 640mm black nylon base
- » Available in black PU only
- » Minor assembly required
- » Suitable for indoor use only
- » 5 year warranty
- » Weight limit is 120kg





STAGE RANGE









- » Adjustable seat height
- » Adjustable back height
- » Adjustable seat and back angle
- » Optional drafting kit
- » Optional glides or brake castors
- » Saddle seat
- » 640mm Black nylon base
- » Available in black PU only
- » Minor assembly required
- » Suitable for indoor use only
- » 5 year warranty
- » Weight limit is 120kg





R10 ADJUSTABLE TABLES

ERGO LIFT RANGE





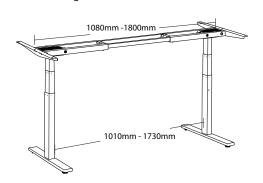








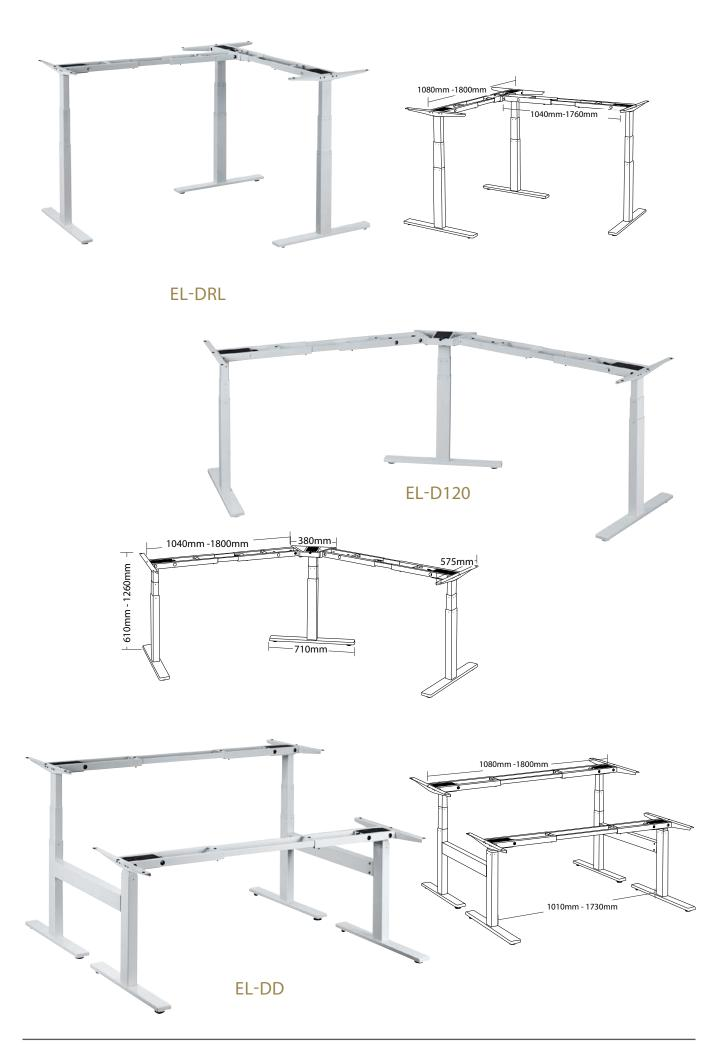
- » Adjustable height
- » Adjustable frame width
- » Adjustable feet
- » Optional with return (left or right)
- » Optional 120 degree angle
- » Optional single leg
- » Heavy duty frame
- » Easy to use also has an anti collision sensor
- » White powder coating only
- » AFRDI approved
- » Minor assembly required
- » Suitable for indoor use only
- » 7 year warranty
- » Weight limit is 160kg













LOCALLY UPHOLSTERED

THE FOLLOWING PRODUCT RANGE IS ABLE TO BE UPHOLSTERED IN ANY FABRIC REQUIRED OR IN ANY OF THE HOUSE FABRIC RANGES.

THIS IS JUST A SELECTION OF OUR PRODUCTS.
A LARGER RANGE IS AVAILABLE ELECTRONICALLY.









www.quicksew.com.au Page 174 Freecall 1800 065 068



PRESTIGE













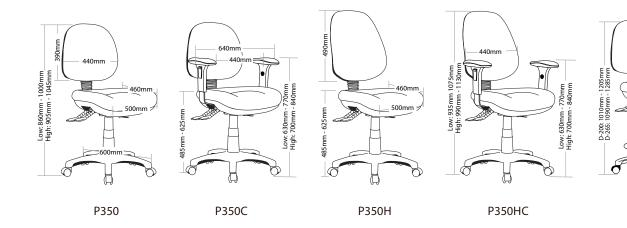
- » Adjustable seat height
- » Adjustable back height
- » Adjustable seat angle (with 3 lever mechanism only)
- » Adjustable back angle
- » Optional adjustable arms
- » Optional seat depth (seat slider) (not available on drafting chair)
- » Optional drafting kit
- » Optional 2 or 3 lever mechanism
- » Available in high and low back
- » Moulded seat and back foam
- » 600mm black nylon base
- » Available in local fabrics
- » AFRDI tested to level 6
- » Suitable for indoor use only
- » 7 year warranty
- » Weight limit is 130kg







P350D





ECOTECH















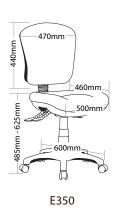


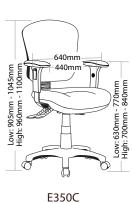


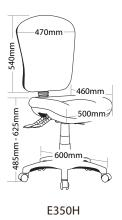
- » Adjustable seat height
- » Adjustable back height
- » Adjustable seat angle (with 3 lever mechanism only)
- » Adjustable back angle
- » Optional adjustable arms
- » Optional seat depth (seat slider) (not available on drafting chair)
- » Optional drafting kit
- » Optional 2 or 3 lever mechanism
- » Available in high and low back
- » Moulded seat and back foam
- » 600mm black nylon base
- » Available in local fabrics
- » AFRDI tested to level 6
- » Suitable for indoor use only
- » 7 year warranty
- » Weight limit is 130kg

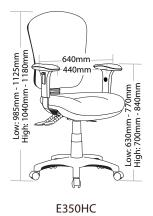


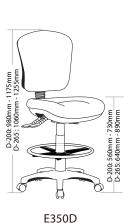












AVOCA











- » Adjustable seat height
- » Adjustable back height (ratchet)
- » Adjustable seat angle (with 3 lever mechanism only)
- » Adjustable back angle
- » Optional adjustable arms
- » Optional seat depth (seat slider) (not available on drafting chair)
- » Optional drafting kit
- » Optional 2 or 3 lever mechanism
- » Available in high and low back
- » Moulded seat foam
- » Mesh back
- » 600mm black nylon base
- » Available in local fabrics
- » Back mesh available in Jazz mesh
- » AFRDI tested to level 6
- » Suitable for indoor use only
- » 7 year warranty
- » Weight limit is 130kg



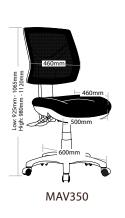




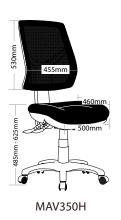


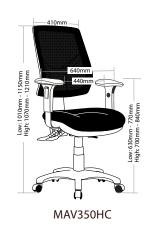














CHELSEA



















■ FEATURES

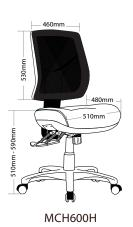
- » Adjustable seat height
- » Adjustable back height (ratchet)
- » Adjustable back and seat angle
- » Adjustable weight tension
- » Optional adjustable arms
- » Optional seat depth (seat slider) (not available on drafting chair)
- » Optional drafting kit
- » Available in high and low back
- » Moulded seat foam
- » Mesh back
- » Big boy seat
- » 3 lever ergonomic heavy duty mechanism
- » 700mm black nylon base
- » Available in local fabrics
- » Back mesh available in Jazz mesh
- » AFRDI tested to level 6
- » Suitable for indoor use only
- » 7 year warranty
- » Weight limit is 140kg

















ROTARY

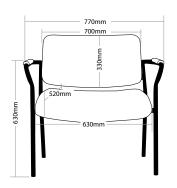


□ FEATURES

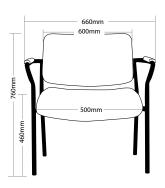
- » Available in 2 seat widths
- » High density foam
- » Plastic under pan
- » Heavy duty black textured metal frame
- » Available in local fabrics
- » Optional frame or base colour (please allow 5 more days)
- » Suitable for indoor use only
- » 7 year warranty
- » Weight limit is 200kg



ROTARY-700



ROTARY-600



R3 EXECUTIVE SEATING

AUSTIN





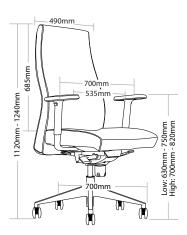


□ FEATURES

- » Adjustable seat height
- » Adjustable seat and back angle
- » Adjustable weight tension
- » Adjustable arms
- » Available in high and low back
- » Plastic under pan
- » Moulded seat and back foam
- » Synchron mechanism with 3 locking positions
- » 700mm heavy duty black nylon base
- » Available in local fabrics
- » Suitable for indoor use only
- » 5 year warranty
- » Weight limit is 130kg

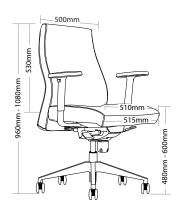


AUSTIN-H





AUSTIN-L



ACURA



ACURA-H/ACURA-L FEATURES

- » Adjustable seat height
- » Adjustable seat and back angle
- » Adjustable weight tension
- » Available in high and low back
- » Fixed aluminium arms
- » High density foam
- » Knee tilt mechanism with 3 locking positions
- » 700mm aluminium base
- » Available in local fabrics
- » Optional frame or base colour (please allow 5 more days)
- » Suitable for indoor use only
- » 5 year warranty
- » Weight limit is 120kg

ACURA-VC FEATURES

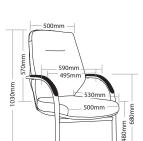
- » Chrome frame
- » High density foam
- » Available in local fabrics
- » Optional frame or base colour (please allow 5 more days)
- » Suitable for indoor use only
- » 5 year warranty
- » Weight limit is 120kg

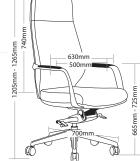






ACURA-L







FOCUS











□ FEATURES

- » Optional arms
- » Optional left / right hand tablet arm
- » Optional black metal trolley, easy to move when stacked
- » Available in beam seating
- » Multi purpose stackable client chair
 - » Maximum 10 chairs on trolley
 - » Maximum 5 chairs on floor
 - » Maximum 3 chairs with arms
 - » Not stackable with tablet arms
- » Linkable except with tablet arms or arms
- » Fully strengthened plastic back shell
- » Fully welded frame
- » Sled chrome base
- » Available in all local fabrics
- » Optional frame or base colour (please allow 5 more days)
- » BIFMA drop tested
- » Suitable for indoor use only
- » 4 year warranty
- » Weight limit is 120kg



FOC-1U



FOC-1UA



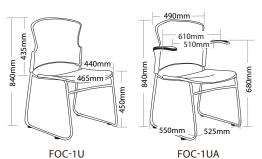
FOC-TRL







FOC-1UTR











□ FEATURES

POD

» Adjustable seat height with black base and black base with castors

- » Optional upholstered
- » Optional aluminium legs with timber or black finish
- » Optional black base
- » Optional black base with castor
- » Not stackable
- » Available in local fabrics
- » Available in black, red and white plastic shell
- » Optional frame or base colour (please allow 5 more days)
- » Suitable for indoor use only
- » 4 year warranty
- » Weight limit is 120kg







POD-BU-BL

POD-WU-BB

□ PLASTIC COLOUR





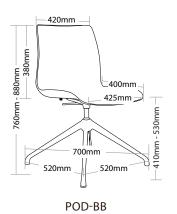


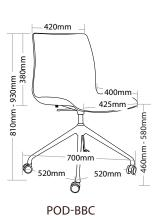
POD-B-BBC

POD-RU-BBC











POD 4 LEG







□ FEATURES

- » Optional arms
- » Optional tablet arm
- » Optional stool
- » Optional black metal trolley, easy to move when stacked
- » Optional 4 legs or sled base chrome frame
- » Available in beam seating
- » Stackable
 - » Maximum 10 chairs on trolley
 - » Maximum 5 chairs on floor
 - » Maximum 3 chairs with stools or arms
 - » Maximum 3 chairs with tablet arms
- » Plastic under pan
- » Available in local fabrics
- » Available in black, red and white plastic shell
- » Optional frame or base colour (please allow 5 more days)
- » Suitable for indoor use only
- » 4 Year warranty
- » Weight limit is 120kg



POD-4BU



POD-4RUA



POD-4WUT



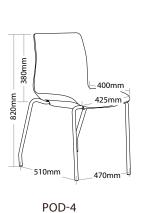
PLASTIC COLOUR





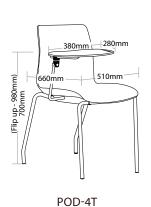


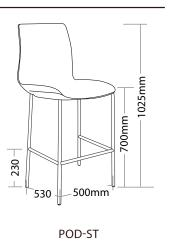
B-Black R-Red W-White



420mm 540mm 440mm 660mm

POD-4A







MAXI4 LEGS











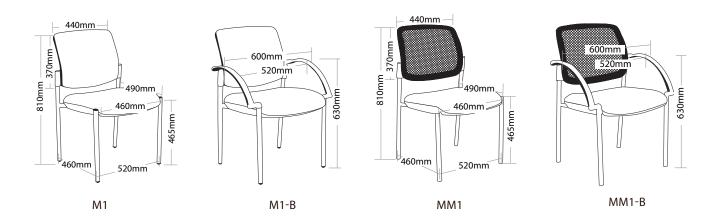


FEATURES

- » Available with or without arms
- » Available in beam seating
- » Optional black or chrome finish
- » Optional upholstered or mesh back
- » Plastic under pan
- » Plastic outer back (upholstered back only)
- » 4 legs frame
- » Available in local fabrics
- » Back mesh available in Jazz mesh
- » Optional frame or base colour (please allow 5 more days)
- » AFRDI approved to level 6
- » Suitable for indoor use only
- » 5 year warranty
- » Weight limit is 120kg









FOCUS











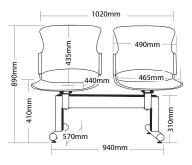
- » Optional 2 or 3 seater
- » Fully welded black metal frame
- » Twin seat support bars
- » Adjustable feet
- » Available in local fabrics
- » Suitable for indoor use
- » 4 year warranty
- » Weight limit for 2 seater is 200kg
- » Weight limit for 3 seater is 300kg



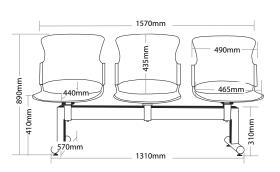












F-BEAM 3

VINN











- » Optional 2, 3 or 4 seater
- » Optional plastic or mesh back
- » Heavy duty black metal beam frame
- » Black plastic
- » Adjustable feet
- » Available in local fabrics
- » Back mesh available in Jazz fabric
- » Suitable for indoor use
- » 4 year warranty
- » Weight limit for 2 seater is 180kg
- » Weight limit for 3 seater is 250kg
- » Weight limit for 4 seater is 300kg





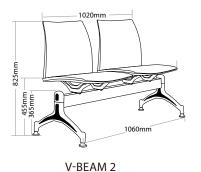
V-BEAM 2M

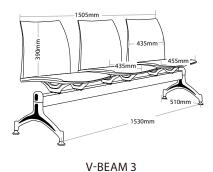


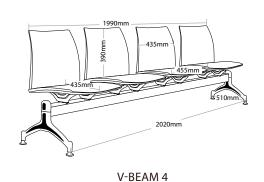














POD













- » Optional 2, 3 or 4 seater
- » Heavy duty black metal beam frame
- » Adjustable feet
- » Available in local fabrics
- » Available in black, red and white plastic only
- » Suitable for indoor use
- » 4 Year warranty
- » Weight limit for 2 seater is 200kg
- » Weight limit for 3 seater is 300kg
- » Weight limit for 4 seater is 350kg







□ PLASTIC COLOUR

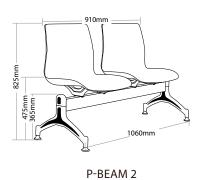


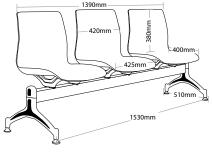


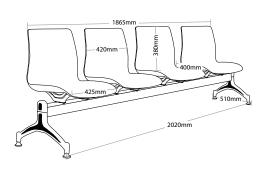












P-BEAM 3

P-BEAM 4









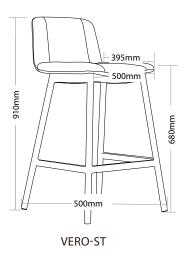
■ FEATURES

- » Optional black or timber finish
- » Plywood inner structure
- » High density foam
- » Steel frame
- » Available in local fabrics
- » Optional frame or base colour (please allow 5 more days)
- » Suitable for indoor use only
- » 5 year warranty
- » Weight limit is 130kg













GOLD





- » Adjustable seat height with 4 star base, black base and black base with castors
- » Optional chrome sled base
- » Optional chrome 4 leg frame
- » Optional 700mm aluminium 4 star base
- » Optional timber legs with natural finish
- » Optional timber legs with black finish
- » Optional black base with or without castors
- » High density foam
- » Plywood shell
- » Available in local fabrics
- » Optional frame or base colour (please allow 5 more days)
- » Suitable for indoor use only
- » 5 year warranty
- » Weight limit is 130kg











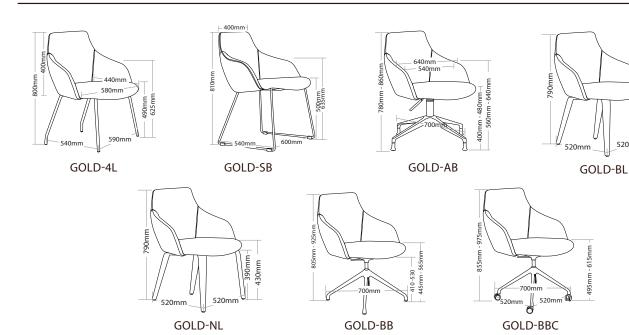




GOLD-BL

GOLD-BB

GOLD-BBC





JUNE



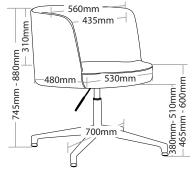




□ FEATURES

- » Adjustable seat height
- » High density foam
- » 700mm aluminium 4 star base
- » Plywood shell
- » Available in local fabrics
- » Optional frame or base colour (please allow 5 more days)
- » Suitable for indoor use
- » 5 Year warranty
- » Weight limit is 120kg







OPERA







- » Optional timber legs
- » Optional 700mm high arch aluminium 4 star base
- » Optional chrome 4 leg frame
- » Loose back and seat cushions
- » Moulded foam on steel frame
- » Available in local fabrics
- » Optional frame or base colour (please allow 5 more days)
- » Suitable for indoor use only
- » 5 year warranty
- » Weight limit is 120kg



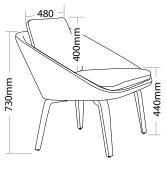
OPERA-4L



OPERA-4L



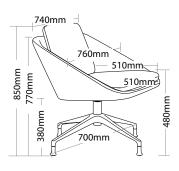
OPERA-TL



OPERA-TL



OPERA-AB



OPERA-AB

TIME



FEATURES

- » Adjustable seat height with black base and black base with castors
- » Optional solid rod base sled chrome frame
- » Optional timber legs with natural finish
- » Optional timber legs with black finish
- Optional black base with or without castors
- » High density foam
- » Moulded back foam
- » Plywood shell
- » Available in local fabrics
- » Optional frame or base colour (please allow 5 more days)
- » Suitable for indoor use only
- » 5 year warranty
- » Weight limit is 120kg







TIME-NL

TIME-BL

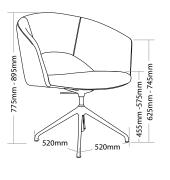




640mm 5555mm 475mm 475mm

TIME

250mm 250mm 010mm





TIME-BL/NL

TIME-BB

TIME-BBC

LEAF









□ FEATURES

LEAF-L/LEAF-H FEATURES

- » Available in high and low back
- » High density foam
- » Loose back cushion
- » Metal frame
- » Adjustable feet
- » Available in local fabrics
- » Suitable for indoor use only
- » 3 year warranty
- » Weight limit is 120kg

TABLE FEATURES

- » MDF white top
- » Chrome frame
- » 3 year warranty



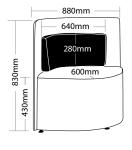
LEAF-L



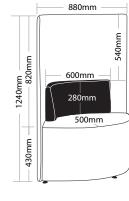
LEAF-H



LEAF-T



LEAF-L



LEAF-H



PLAY







FEATURES

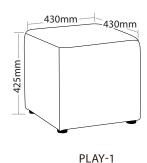
- » Available in 2 options only
- » High density foam
- » Solid timber frame
- » Plastic legs
- » Available in local fabrics
- » Suitable for indoor use only
- » 3 year warranty
- » Weight limit is 120kg

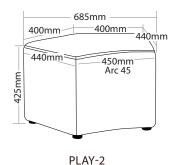


PLAY-1











OLA







FEATURES

- » Available in triangle, round and square shape
- » High density foam
- » Solid timber frame
- » Plastic legs
- » Available in local fabrics
- » Suitable for indoor use only
- » 3 year warranty
- » Weight limit is 120kg









455mm

550mm





550mm 550mm

OLA-S

CLIP





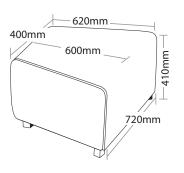


□ FEATURES

- » Zig zag steel spring
- » Solid hardwood frame
- » Webbed base
- » Chrome legs
- » Available in local fabrics
- » Optional frame or base colour (please allow 5 more days)
- » Suitable for indoor use only
- » 3 year warranty
- » Weight limit is 130kg







GROUP

IMPRESS









□ FEATURES

IMPRESS FEATURES

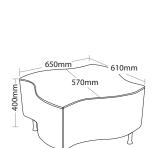
- » Available in 2 options only
- » Moulded polyurethane foam
- » Solid hardwood frame
- » Zinc legs
- » Available in local fabrics
- » Optional frame or base colour (please allow 5 more days)
- » Suitable for indoor use only
- » 3 year warranty
- » Weight limit is 130kg

IMPRESS TABLE FEATURES

- » 8mm Tempered glass top
- » Chrome legs
- » Optional frame or base colour (please allow 5 more days)
- » Suitable for indoor use only
- » 3 year warranty



IMPRESS-1



140mm

510mm

140mm

680mm

IMPRESS-2



600mm 470mm

RADIUS



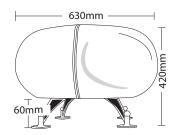




- » Available in 2 options only
- » Moulded polyurethane foam
- » Zinc legs
- » Available in local fabrics
- » Optional frame or base colour (please allow 5 more days)
- » Suitable for indoor use only
- » 3 year warranty
- » Weight limit is 130kg

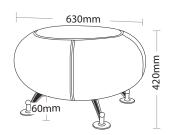


RADIUS-1





RADIUS-2





GAMMA, LIFT, VEGAS AND FLOW













GAMMA



VEGAS

FEATURES

GAMMA/ VEGAS FEATURES

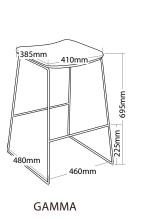
- » Solid rod chrome frame
- » Available in local fabrics
- » Optional frame or base colour (please allow 5 more days)
- » Suitable for indoor use only
- » 4 year warranty
- » Weight limit is 120kg

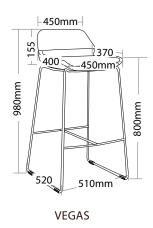
LIFT/ FLOW FEATURES

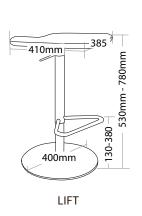
- » Adjustable seat height
- » Solid steel stain base
- » Foot rest
- » Available in local fabrics
- » Suitable for indoor use only
- » 4 year warranty
- » Weight limit is 120kg

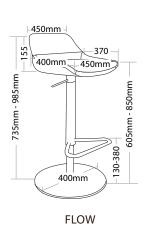












BLITZ



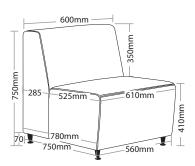
□ FEATURES

- » High density foam
- » Zig zag steel spring
- » Plywood frame
- » Chrome feet
- » Available in local fabrics
- » Optional frame or base colour (please allow 5 more days)
- » Suitable for indoor use only
- » 5 year warranty
- » Weight limit is 120kg



BLITZ-U





TWIST







- » Available in 3 options only
- » High density foam
- » Plywood frame
- » Webbed base
- » Chrome feet
- » Available in local fabrics
- » Optional frame or base colour (please allow 5 more days)
- » Suitable for indoor use only
- » 3 year warranty



TWIST-SI

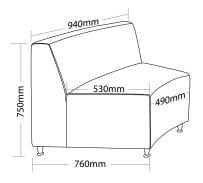


TWIST-SO

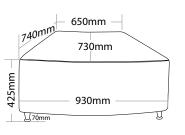




TWIST-OT



560mm 340mm 750mm 510mm 950mm



TWIST-SI TWIST-SO







ROXA



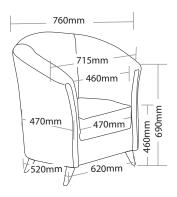


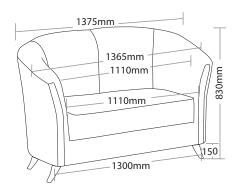




FEATURES

- » Optional 1 or 2 seater
- » High density foam
- » Solid hardwood frame
- » Zinc legs
- » Available in local fabrics
- » Suitable for indoor use
- » 5 year warranty
- » Weight limit for 1 seater is 130kg
- » Weight limit for 2 seater is 260kg





MONTAGE









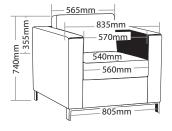


FEATURES

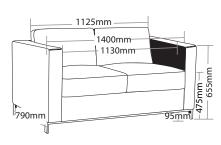
- » Optional 1, 2 or 3 seater
- » Pocket spring seat
- » Loose cushions upholstered both sides
- » Zig zag steel spring
- » Webbed base
- » Solid hardwood frame
- » Stainless steel feet
- » Available in all local fabrics
- » Optional frame or base colour (please allow 5 more days)
- » Suitable for indoor use
- » 5 year warranty
- » Weight limit for 1 seater is 130kg
- » Weight limit for 2 seater is 260kg
- » Weight limit for 3 seater is 390kg



MO-1S

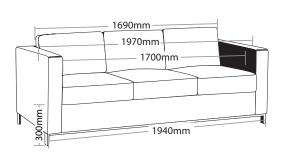












SHELL









FEATURES

- » Australian made
- » Available in 1 or 2 seater (custom size available, please contact office)
- » High density foam
- » Loose cushions upholstered both sides
- » Timber frame
- » Aluminium legs
- » Available in local fabrics (two tone available, please contact office)
- » Optional frame or base colour (please allow 5 more days)
- » Suitable for indoor use
- » 5 year warranty
- » Weight limit for 1 seater is 130kg
- » Weight limit for 2 seater is 260kg

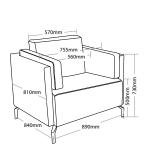


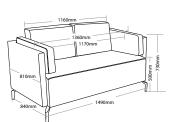


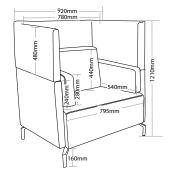


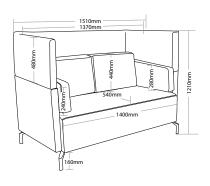












SHELL-1S

SHELL-2S

SHELL-1SH

SHELL-2SH



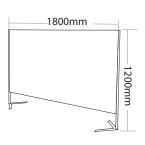
ACOUSTIC SCREENS



- » Solid timber frame
- » Frames wrapped with a 10mm layer of foam
- » Frames wrapped with a layer of cardboard
- » 19mm metal side frame
- » Australian made
- » Optional frame or base colour (please allow 5 more days)
- » Suitable for indoor use
- » 2 year warranty

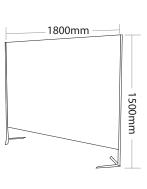
OPTIONS			
CODE	MTR	SCREEN SIZE (HXW)	COVERD IN TRILOGY FABRIC
FAS-1212	3.0	1200x1200mm	\$254.00
FAS-1215	3.0	1200x1500mm	\$273.00
FAS-1218	3.0	1200x1800mm	\$286.00
FAS-1512	3.0	1500x1200mm	\$254.00
FAS-1515	3.0	1500x1500mm	\$266.00
FAS-1518	3.0	1500x1800mm	\$292.00
FAS-1812	4.0	1800x1200mm	\$317.00
FAS-1815	4.0	1800x1500mm	\$337.00
FAS-1818	4.0	1800x1800mm	\$349.00



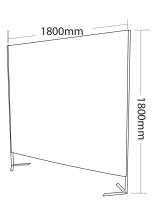


FAS-1218











STATE





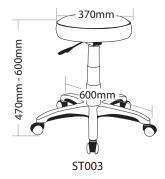


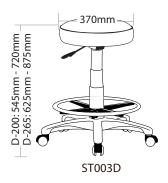
- » Adjustable seat height
- » Optional drafting kit
- » Optional glides or brake castors
- » 600mm black nylon base
- » Available in local fabrics
- » Suitable for indoor use
- » 5 year warranty
- » Weight limit is 120kg



ST003









SHOWROOM OPEN: Monday - Friday 8.00am to 5.00pm 16 Bradwardine Road, Bathurst NSW 2795

Freecall 1800 065 068
Email: reception@quicksew.com.au
www.quicksew.com.au