







Kitchen tasks can be a piece of cake. Clearing away shopping. Laying the table. Unloading the dishwasher and naturally, cooking. Meal preparation and clean-up are daily recurring activities. To make your life easier, ask yourself what your habits are right from the start when planning your kitchen.

www.blum.com/ideas1







For right-handed people, the 5 zones should be arranged clockwise. If you're left-handed, it's the other way around.



Consumables



Non-consumables



Cleaning



Preparation



Cooking



U-shaped kitchen



Island kitchen



G-shaped kitchen




Galley kitchen



L-shaped kitchen



One-counter kitchen



#### 5 kitchen zones

Kitchens can be divided into 5 work areas or 'zones' to cater to typical tasks. This means that you can keep everything exactly where you need it, shortening distances and saving you valuable time.



## Use lift systems and drawers instead of doors

Make your kitchen ergonomic: Use full extension drawers and pull-outs. They give you clear visibility and easy access to contents. No more hunting for things!



### Practical inner dividing systems

Nice and tidy. Flexible inner dividing systems ensure that cooking utensils, cutlery, odds and ends or provisions are immediately at hand.

# Storage – Everything exactly where it should be

You can never have too much storage, especially when it comes to kitchens. What to do if the floor plan is small? Use every inch available and create extra space! It's easy with clever cabinet solutions.

www.blum.com/ideas1





Inspiration for more storage space

up to +15% with wider units

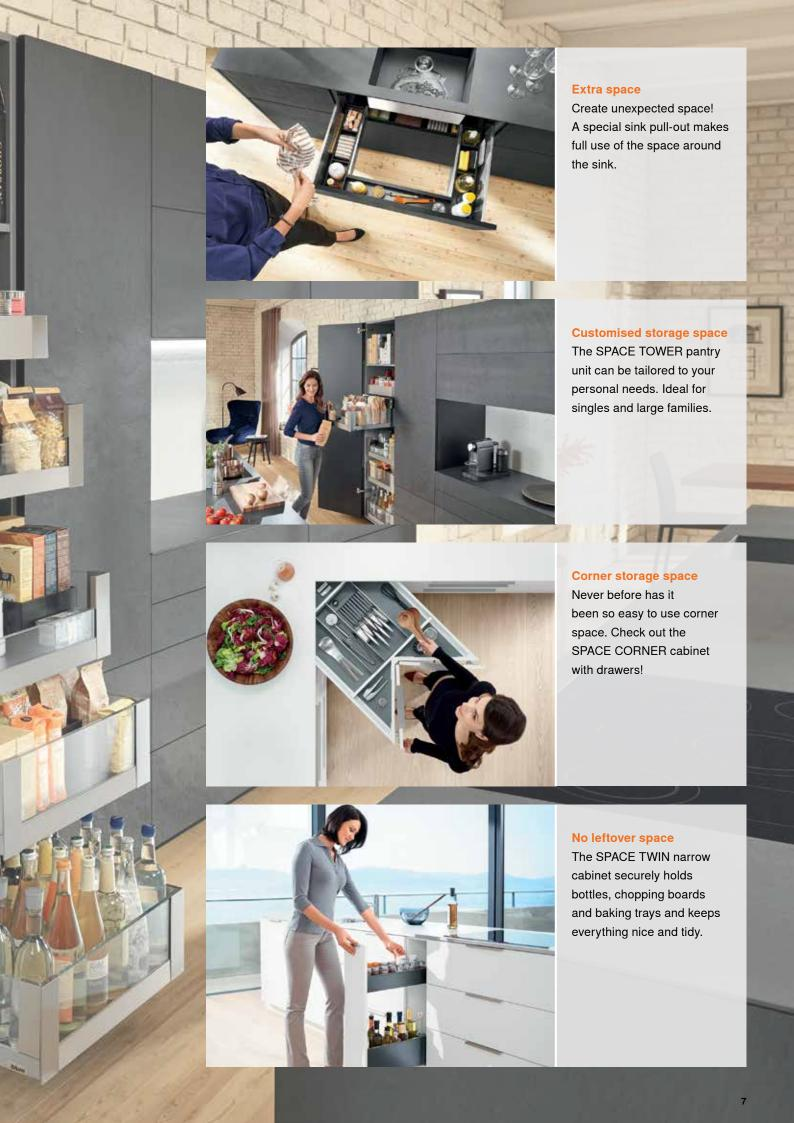


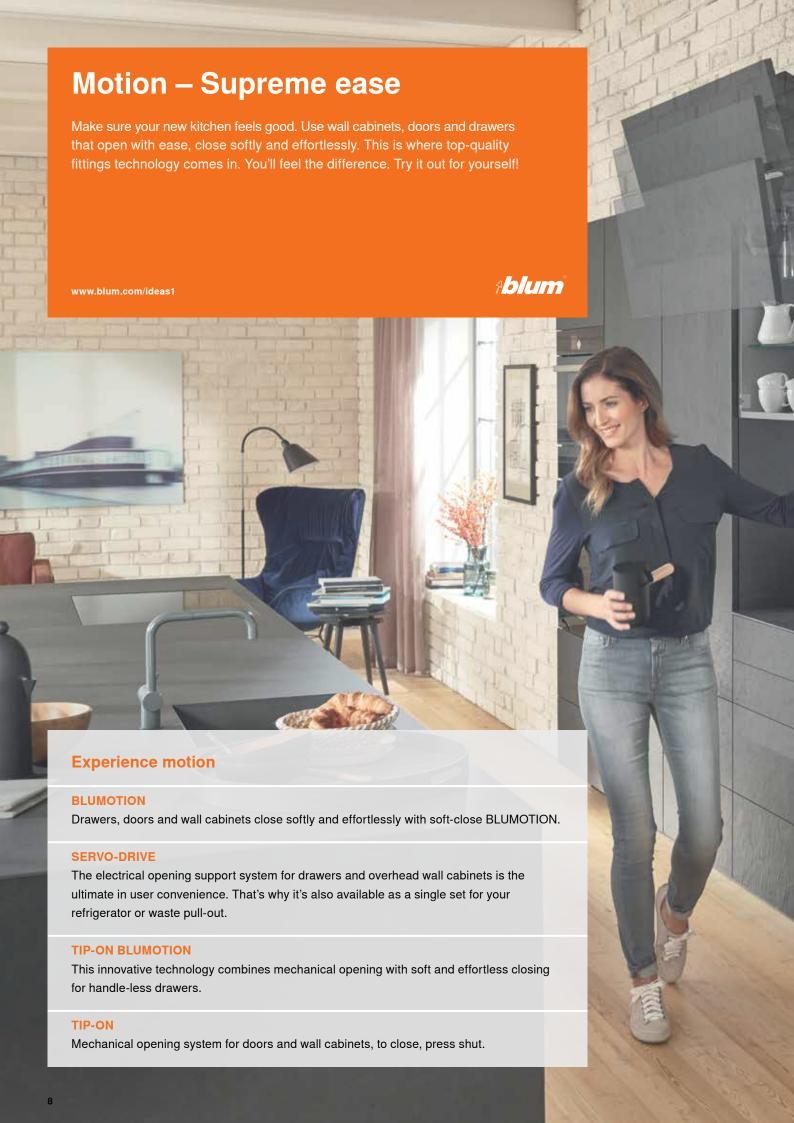
up to +30% with deeper drawers



up to +55% with higher side panels












It's a good idea to consider a few basic things in the run-up to planning. Tell your kitchen planner what your needs and requirements are so that you get what you want. There are a number of factors that can impact the design of your new kitchen.





**Lift systems: AVENTOS** 

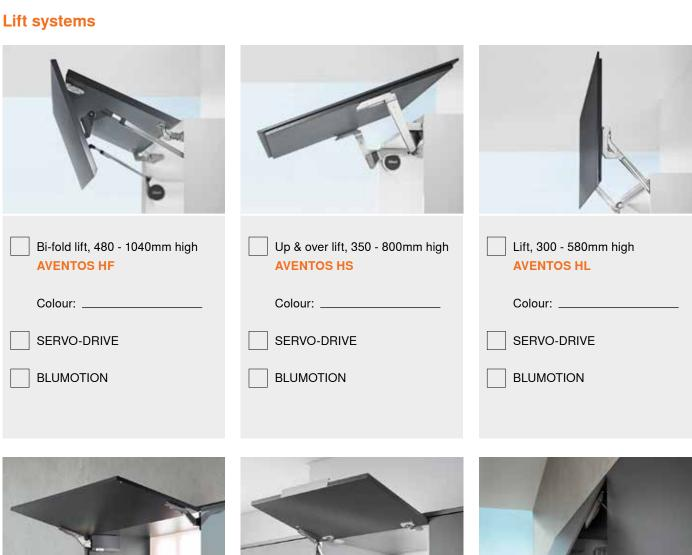
**Ablum** 



TIP

Lift systems are ideal for overhead wall cabinets.

Fronts lift up and out of your way (no more hitting your head on cabinet doors).





_

TIP-ON



Small stay lift, 240 - 600mm high **AVENTOS HK-XS** 

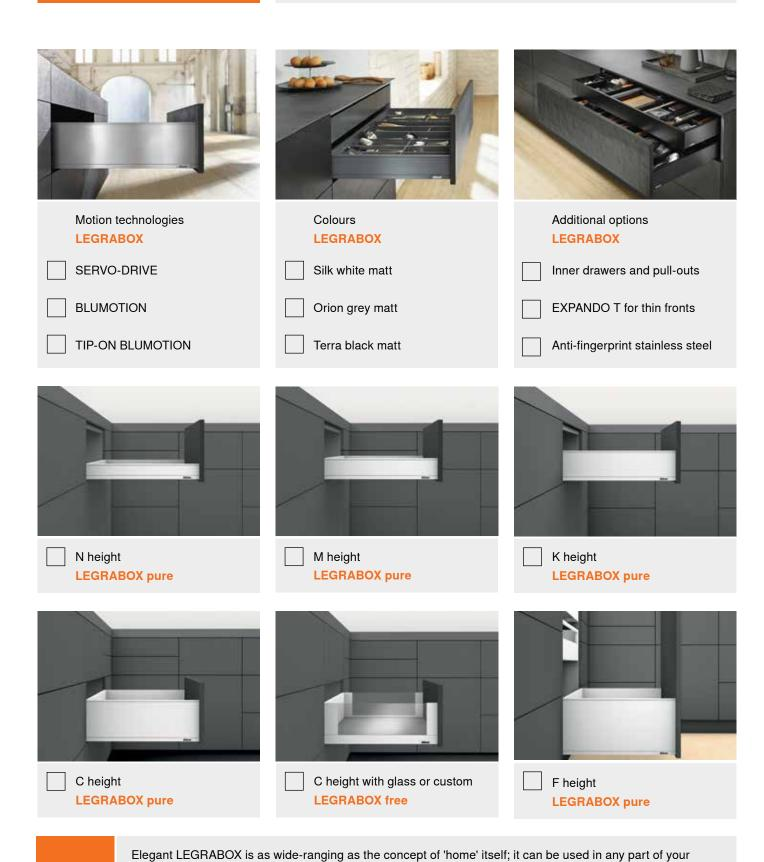
**BLUMOTION** TIP-ON



Fixing system for thin fronts **EXPANDO T** 

### **Box system: LEGRABOX**

### Ablum



home with weight loading options of 40 kg or 70 kg and widths of 275-1400 mm (Inner drawers 1200 mm).

TIP

### **Box system: TANDEMBOX**

### Checklist





Motion technologies

**TANDEMBOX** 

SERVO-DRIVE

BLUMOTION

TIP-ON BLUMOTION



Colours

**TANDEMBOX** 

Silk white

Grey



Additional options

**TANDEMBOX** 

Inner drawers and pull-outs



N height

TANDEMBOX antaro



M height

TANDEMBOX antaro



K height

TANDEMBOX antaro



C height

TANDEMBOX antaro



D height

TANDEMBOX antaro



D height with design element

TANDEMBOX antaro

TIP

Higher pull-outs with closed sides allows items to be stacked more easily, gaining up to 55% more storage. Versatile TANDEMBOX features weight loading options of 30 kg or 65 kg, specification up to 1200 mm wide.

### Inner dividing system: AMBIA-LINE for drawers

### Ablum




Wood design finish (Image 550 mm)



Steel design finish (Image 550 mm)



NZ Starter Pack (Image for 500 mm)



Cutlery (Image 500 mm)



Utensils



Cleaning utensils



Film/foil dispenser\*



Knife holder\*



Odds and ends

TIP

Organise your drawers with frames that can be positioned as required and are easy and intuitive to use. More images, configurations and specification information in our New Zealand AMBIA-LINE brochure. Grey pre-cut non-slip matting available in New Zealand.

### Inner dividing system: AMBIA-LINE for pull-outs

### Checklist

### *Ablum*



Provisions



Plate holders\*



Containers and lids



Waste bin pull-out/Cleaning



Spice holder\*



Bottles



Bottles/Chopping boards



Pots/Pans/Lids



\*Kitchen accessories


TIP

Organise your kitchen with beautifully designed kitchen accessories. Everything runs like clockwork because you have clear visibility of utensils and everything is immediately to hand.

\*Kitchen accessories

### Inner dividing system: ORGA-LINE for drawers

### **Ablum**



TIP

ORGA-LINE organises interiors and gives you clear visibility of contents. The stainless steel containers can be arranged as required and are even dishwasher safe. Grey pre-cut non-slip matting available in New Zealand.

### Inner dividing system: ORGA-LINE for pull-outs

### Checklist

### **Ablum**



Provisions



Plate holders\*



Containers and lids



Waste bin pull-out/Cleaning



Spice holders\*



Bottles



Bottles/Chopping boards



Pots/Pans/Lids



Baking trays/Baking tins

TIP

Flexible longside and cross dividers organise and securely hold items in pull-outs.

More images, configurations and specification information in our New Zealand ORGA-LINE brochure.

\*Kitchen accessories

#### **Practical cabinet solutions**


### **Ablum**

#### **SPACE STEP**




LEGRABOX TANDEMBOX MOVENTO


### **SPACE TWIN** narrow cabinet



### **SPACE CORNER**



#### Sink cabinet



TIP

The narrow cabinet concept by Blum utilises small spaces in your kitchen without compromising stability and quality of motion.

#### **SPACE TOWER**



LEGRABOX free with glass sides and fronts



LEGRABOX pure with glass fronts



TANDEMBOX antaro




LEGRABOX pure with gallery fronts

**TIP** 

SPACE TOWER is an easy-to-use pantry unit that provides ample storage space. Inner pull-outs can be opened individually and are easily accessible from the front and sides. Cabinet widths of 275-1200 mm.

### Motion technologies and other products


### **Ablum**



TIP

\*TIP-ON BLUMOTION requires synchronisation on all drawers and runners for optimal trigger range. Follow technical weight and front specification guidelines for the best user experience.

#### **Soft close: BLUMOTION**



## Mechanical opening and soft close: TIP-ON BLUMOTION




### **Runner systems**



### **Electrical opening: SERVO-DRIVE**



#### **Mechanical opening: TIP-ON**



### **Hinge systems**











Blum New Zealand Ltd 621 Rosebank Road, Avondale Auckland 1026 New Zealand Phone: 09 820-5051

E-mail: info.nz@blum.com

Blum New Zealand Ltd 16 Avenger Crescent, Wigram Christchurch 8042 New Zealand

Phone: 03 379-4984 E-mail: info.nz@blum.com

Julius Blum GmbH Furniture Fittings Mfg. 6973 Höchst, Austria Tel.: +43 5578 705-0 E-mail: info@blum.com

www.blum.com

Our sites in Austria, Poland and China are certified to the international standards mentioned below.

Our sites in the USA is certified to ISO 9001.

Our site in Brazil is certified to ISO 9001 and ISO 14001.







