

It's the finer details that make a home

Make yours with the Windsor touch

No. 22

Product Catalogue

windsorhardware.co.nz



Hand finished in New Zealand

Levers, roses and plates are forged and machined using the finest quality solid brass and arrive at Windsor in their raw state to be processed and hand-finished.

To create the different finishes, we use a variety of metal treatments, then the finish is relieved-back by hand by one of our specialist craftspeople, creating a series of natural finishes embellished with lustre, patina, tone and texture. This aspect of our work sets us apart as we are able to achieve bespoke finishes that are not possible through mass production.

Accessories and pull handles are batch processed with levers for colour coordination.

The living finishes are designed to age gracefully over time and are becoming increasingly popular in contemporary homes to complement materials such as rustic steel, schist, timber and concrete, as well as structural components, including exposed beams and visible fixings.

STANDARD STOCK FINISHES

The standard stock finishes range from the classic Brushed Nickel and Satin Chrome through to the trending Graphite Nickel and Matt Black. All stocked finishes offer a range of door and window accessories to complement your handle choice and have a coordinated look and feel throughout the home.

1-2 Day Lead Time

1-2 day delivery time applies to standard stocked products. In the unlikely event of delays or out of stocks, extended lead times will occur.



BN

MC

MATT CHROME

SPECIAL FINISHES

This collection of bespoke finishes are created using a variety of metal treatments, then the finish is relieved back by hand by one of our specialist craftspeople. Some finishes are left in their natural state to age gracefully over time, this is our living finish range, others are coated with a resin lacquer to protect the colour and provide either a high gloss or matt finish, these are our lacquered finishes. Accessories and pull handles are batch processed for colour coordination.

14 Day Lead Time

14 days delivery time applies to non-stocked bronze and powdercoated products and made to order pull/bar handles. Products and finishes in this category are non-returnable items. In the unlikely event of delays, extended lead times will occur.

- > Use MB where RLB is not available
- > To match MSB, use USB
- > When using AB, some accessories are Bronze PC to match
- > Use PVD to match PB where PB is not available
- > Please refer to specific product information for AB, PB, RLB and UB lead times. Some items have 1-2 days delivery times.

ANTIQUE BRONZE POLISHED BRASS

Terms & Conditions

- > Products, specifications, finishes and lead times are subject to change without notice
- > Special finishes on products may vary from colour swatches shown
- > A minimum quantity or extra surcharge may apply for some finishes





BRONZE



UNLACQUERED SATIN BRASS

LACQUERED FINISHES





Special order products are non-returnable

> Please check lead times for special orders

> Brass items can be supplied unlacquered (surcharge applies)

SATIN BRASS



Insist on style and quality. Insist on Windsor.

Established in 1984 Windsor sought to go beyond what had already been mastered. What started as a vision, has today become a leading supplier in the New Zealand market as an award winning national architectural hardware company.

Our proven experience has led the Windsor name to be renowned for a commitment to continuous improvement enabling the company to remain progressive and stay ahead of market trends. But what always remains constant is our reputation for exceptional customer service and quality.

We are pleased to present in this catalogue innovative bespoke architectural hardware products that are elegant, functional, reliable and produced in a sustainable way.

Windsor's design approach follows three fundamental elements - feel, finish and function. The 'feel' correlates with the design, engineering and ergonomics of the handles; the 'finish' element is the visual aspect achieved at the intersection of colour, trends and natural patina, and the 'function' refers to the mechanism, installation and how it operates on the door.

We invite you to peruse the range, make your choice and compare the difference.



Entrance Pull Handles 316 Grade 304 Grade. Solid Brass. NZ Made..

Entrance Lo



Privacy & Sliding Door Turns & Mini Levers Privacy Sets. Cavity Suites Flush Pulls .



Door Closers Light to Heavy Duty......94 Cam Action & Drop Plates..97 ARLU Invisible Hinges......98



& Technical Finishes Care Rebate Kits......112 Exploded Views......114

Abbreviations

Ø Diameter

			-	-				-						06
														09
														12
														13
c	;	<	ł	<	ï	it	b							14



	-	_	1	1	1		1							~	
													7	7	
5													7	9	
													8	0	

76



Door Furniture

Italian1	6
NIDO2	24
Traditional & Belmont3	32
Architectural	86
Astron4	0
Ellipse & Streamline4	4
Galaxy4	8
Futura5	52
Halo 5	6
Jura & Contract6	0



Window Fittings, Hooks & Bannister Brackets

Window Fittings84
Hooks86
Bannister Brackets



Door Accessories Doorstops Magnets... Barrel Bolts Escutcheons.....



Cabinet Handles Lifestyle & Designer90 Knobs 93





Locks, Latches & Cylinders Tubular Latches.....

Privacy Bolts	105
Latch Sets	106
Euro Profile Cylinders	107





Keyless Entry Bluetooth Deadbolt Locks...108



Care, Maintenance

id Inside Diameter od Outside Diameter







Entrance Pull Handles & Lock Kits



316 GRADE STAINLESS STEEL



Sold as back to back pairs but also available as singles with face fix or rear thru-fix door fixing.

- * DT Combo: Double Turn Combo Kits include 1 Pair of 600mm Pull Handles, 1183 or 1184 Double Turn Lock Kit & 5264 60mm Floor Mount Doorstop.
- ** ML Combo: Mini Lever Combo Kits include 1 Pair of 600mm Pull Handles, 1364 or 1365 Mini Lever Lock Kit & 5264 60mm Floor Mount Doorstop.

Sold as back to back pairs but also available as singles with face fix or rear thru-fix door fixing. Custom lengths lead time 14-28 days.

* DT Combo: Double Turn Combo Kits include 1 Pair of 600mm Pull Handles, 1183 or 1184 Double Turn Lock Kit & 5264 60mm Floor Mount Doorstop. ** ML Combo: Mini Lever Combo Kits include 1 Pair of 600mm Pull Handles, 1364 or 1365 Mini Lever Lock Kit & 5264 60mm Floor Mount Doorstop.

Finishes:

BLK GN SS PC

316 GRADE STAINLESS STEEL

Double Turn Combo Kit



Includes:

- > 1 Pair of 600mm Pull Handles
- > 1183 or 1184 Double Turn Lock Kit
- > 5264 60mm Floor Mount Doorstop

Mini Lever Combo Kit

mm bar	mm pj
32	78
32	78
32	78
32	78
32	78
	32 32 32 32






Includes:

- > 1 Pair of 600mm Pull Handles
- > 1364 or 1365 Mini Lever Lock Kit
- > 5264 60mm Floor Mount Doorstop

316 GRADE STAINLESS STEEL & OFFSET 316 GRADE STAINLESS STEEL



* DT Combo: Double Turn Combo Kits include 1 Pair Pull Handles, 1183 or 1184 Double Turn Lock Kit & 5264 60mm Floor Mount Doorstop.

** ML Combo: Mini Lever Combo Kits include 1 Pair Pull Handles, 1364 or 1365 Mini Lever Lock Kit & 5264 60mm Floor Mount Doorstop.

* DT Combo: Double Turn Combo Kits include 1 Pair Pull Handles, 1183 or 1184 Double Turn Lock Kit & 5264 60mm Floor Mount Doorstop. ** ML Combo: Mini Lever Combo Kits include 1 Pair Pull Handles, 1364 or 1365 Mini Lever Lock Kit & 5264 60mm Floor Mount Doorstop.

STAINLESS STEEL



'a	mm bar	offset	mm pj
	20×20	30	50
	25×25	35	60
	25×25	35	60
	25×25	35	60
4 0	Grade	F	

Curved Nitro

code	mm crs	mm o/a	mm bar	offset	mm pj
7182	425	450	25x25	78	60
7183	575	600	25×25	85	60

> Only available in 304 Grade Stainless Steel





STAINLESS STEEL

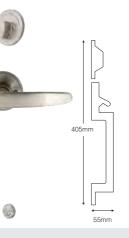


Sold as back to back pairs but also available as singles with face fix or rear thru-fix door fixing.

* DT Combo: Double Turn Combo Kits include 1 Pair Pull Handles, 1183 or 1184 Double Turn Lock Kit & 5264 60mm Floor Mount Doorstop.

** ML Combo: Mini Lever Combo Kits include 1 Pair Pull Handles, 1364 or 1365 Mini Lever Lock Kit & 5264 60mm Floor Mount Doorstop.

GRIPSETS, PUSH PLATES & BLACK IRON



Gripsets

Include:

- > Exterior handle and lock plates are solid brass
- > Auxiliary Deadbolt
- > 60mm-70mm adjustable backset
- > 25mm bolt throw
- > Suits doors 38mm–50mm thick
- > C4 key profile

9047CL Square Solid Brass Gripset with Rear Lever (pic)



7166 300mm × 65mm plate 7167 300mm × 100mm plate



Black Iron

2025 Pull Handle (Single) 265mm o/a Finishes:



SOLID BRASS

The NZ Made Artisan collection of pull handles are made from solid brass, machined in New Zealand by kiwi craftsmen then finished by hand.

Named after some of New Zealand's great walks, these handles will provide a vista for your front door or connecting rooms similar to towering trees in native landscapes.

These styles can also be custom made to any length up to 800mm for all finishes. For lengths above 800mm please enquire for available finish options.





Sold as back to back pairs. Custom lengths available as face fixed and rear fixed singles. Custom lengths lead time 14-28 days.

Recommend pairing with 1183 Pull Handle Double Turn Lock Round 60mm

Sold as back to back pairs but also available as singles with face fix or rear thru-fix door fixing. Custom lengths lead time 14-28 days.

Recommend pairing with 1183 Pull Handle Double Turn Lock Round 60mm

NZ MADE ARTISAN

nm o/a	mm bar	mm pj	
400	25 x 12	53	
600	25 x 12	53	
B MB N			
SB US			

raonne								
code	mm crs	mm o/a	mm bar	mm pj				
8341	375	400	25 x 12	53				
8342	575	600	25 x 12	53				
Shown ii	n USB and l	BHB		-				
Finishes	:			-				
UB AB BHB DRB MAB MB NB								
OR PB PC RB SB USB								

PULL HANDLE ENTRANCE LOCK KITS

DOUBLE TURN



Double Turn Lock Kits

1182

Finishes:

50mm Ø roses

57mm backset

BLK PB UB



> Available as 10mm short throw

> Available as 18mm standard throw

> Brass and bronze finishes only available in





1184 54mm square roses 60mm backset

> Available as 10mm short throw > Available as 18mm standard throw Finishes:







Uni-Turn Lock Kits

1248 54mm Ø roses 60mm backset

- > Single turn design to eliminate chance of binding > Save time on installation, with square drive fixing screws suited to aluminium joinery industry
- > Brass and bronze finishes only available in 50mm Ø roses Finishes:





1249







Inside

Mini Lever Lock Kits

> Designed with large flat surface area on side of turn making it simpler and easier to use

> Thru-fixing for easy alignment on the door,

Inside

1365 54mm square roses



Outside

60mm backset Finishes:



BLK BN GN PB SC UB AB BHB ORB MAB MB OR PC RB SB USB

1183

54mm Ø roses

60mm backset

50mm Ø roses

Finishes:



AB BHB ORB MAB MB NB OR PO RB SB USB



6 Inside Outside

Inside Double Turn Lock Kits

1258 60mm × 30mm roses 60mm backset



1259 Finishes:



14 Refer to Page 112 for Rebate Kits, Extended Strike Plates and Strike Packers



1364

Finishes:

54mm Ø roses

60mm backset

preventing binding

UNI-TURN & MINI LEVER





1250 (pic) 60mm × 30mm roses 60mm backset



1251 60mm × 30mm roses 35mm backset





Outside















ITALIAN

The Italian range includes six luxurious collections which are all available in 15 different finishes, allowing the perfect coordination with the overall aesthetics of a home.

> Passage Set Includes Levers and 1172 Tubular Latch

- > Privacy Set Includes Levers, 1172 Tubular Latch, 1173 Privacy Bolt and 8188 Privacy Turn & Release Set
- > Entrance Set E85 Includes Levers, 1143 Euro 85 Lock, 1148 Cylinder and 8189 Euro Escutcheons
- > Longplate Passage Set Includes Longplates and 1172 Tubular Latch
- > Longplate Privacy Set Includes Priv-85 Longplates, 1172 Tubular Latch, 1173 Privacy Bolt and 8055 Privacy Turn & Release
- > Longplate Entrance Set E48 Includes E48 Longplates, 1115 Euro 48 Lock and 1148 Cylinder
- > Longplate Entrance Set E85 Includes E85 Longplates, 1143 Euro 85 Lock and 1148 Cylinder



The solid surfaces of the lever join the rose or longplate with contoured detailing. Pronounced accents make a bold statement that confidently blends colonial and Italian style.





8222 Passage Set 8221D Dummy Lever 8227 Privacy Set 8229 E85 Entrance Set



8226 Lever Set

64mm Ø rose Shown in USB

8221 Lever Set

52mm Ø rose

Shown in PB

> Large rose option ideal for retro-fit



at .

8288 E85 Entrance Set 265mm × 42mm × 10mm plate Shown in DRB



Charleston

The intersecting cylindrical shapes evoke balance and harmony. Inspired by industrial detailing of metropolitan construction, a modern and sophisticated aspect makes a confident statement.

8201 Lever Set

8201D Dummy Lever 52mm Ø rose Shown in OR

Large Rose 8206 Lever Set

64mm Ø rose Shown in RB > Large rose option ideal for retro-fit





8202 Passage Set 8207 Privacy Set 8209 E85 Entrance Set





Square Longplate

8205 Blank (pic) 8205L Standard Keyhole 8205LD Dummy Lever - LH 8271 Passage Set 8205RD Dummy Lever - RH 8272 Privacy Set

265mm×42mm×10mm plate

Shown in RLB

8205-E48 Euro Keyhole 8205-E85 Euro Keyhole 8273 E48 Entrance Set 8274 E85 Entrance Set

MB OR Oil Rubbee Matt Brass UB USB Matt Lacquered MAB Matt Antique Inlacque Brass BHB SB 1

ITALIAN

Chalet

Crisp and clean lines, with a distinctively European feel. An effortlessly stylish and slim design with radiused edges where smart and smooth look is desired.



Y MB Livina Finishes DRE NE Brushed Nickel RI B Matt Lacquered Romar Brass Gloss Lacquered AB BHB Antique

Villa

The traditional markings are responsive to our cultural and architectural heritage, and combine perfectly with native timber.



8231 Lever Set 8231D Dummy Lever 52mm Ø rose Shown in MB

8232 Passage Set 8237 Privacy Set 8239 E85 Entrance Set



Large Rose 8236 Lever Set 64mm Ø rose Shown in NB

OR

MAB

-

> Large rose option ideal for retro-fit

8233 Blank (pic) 8233L Standard Keyhole 8233LD Dummy Lever - LH 8289 Passage Set 8233RD Dummy Lever - RH 8290 Privacy Set

255mm×42mm×10mm plate Shown in SB





Traditional	Longolati
Traditional	

8234 Blank (pic) 8234L Standard Keyhole 8234LD Dummy Lever - LH 8293 Passage Set 8234RD Dummy Lever - RH 8294 Privacy Set

 $255 \text{mm} \times 50 \text{mm} \times 10 \text{mm} \text{ plate}$

Shown in RB

8234-E48 Euro Keyhole 8234-E85 Euro Keyhole 8295 E48 Entrance Set 8296 E85 Entrance Set

8233-E48 Euro Keyhole

8233-E85 Euro Keyhole

8291 E48 Entrance Set

8292 E85 Entrance Set

NR Oil Rubbed Bronze Natural Bronze USB Matt Lacquered MAB (\mathbf{s}) Matt Antique Jnlacquered Satin Brass Bronze PB SB BHP Polished Brass Satin Brass

ITALIAN

Haven

Classic elegance meets modern aesthetics expressed by a graceful curvature that follows the contour of your hand. Reminiscent of a wing, the changing shapes forge a luminous glow.



8167 Lever Set 8240 Passage Set 8167LD Dummy Lever - LH 8241 Privacy Set 8167RD Dummy Lever - RH 8243 E85 Entrance Set

52mm Ø rose Shown in RB



8196 Lever Set

64mm Ø rose Shown in RLB

> Large rose option ideal for retro-fit

Hermitage

Radiant and striking, the Hermitage is furnished to inspire. Characterised by refined artistic shapes, the sculptural forms add glamorous and dramatic personality to your interior.



Small Rose

52mm Ø rose Shown in MAB

8170 Lever Set 8170LD Dummy Lever - LH 8170RD Dummy Lever - RH



8194 Blank (pic)

Shown in DRB

8194L Standard Keyhole

265mm×42mm×10mm plate

8194LD Dummy Lever - LH 8244 Passage Set

8194RD Dummy Lever - RH 8245 Privacy Set

8194-E48 Euro Keyhole

8194-E85 Euro Keyhole

8246 E48 Entrance Set

8247 E85 Entrance Set



8168 Blank (pic)

Shown in BHB

8168L Standard Keyhole

255mm × 42mm × 10mm plate



8168-E48 Euro Keyhole 8169 Blank (pic) 8168-E85 Euro Keyhole 8169L Standard Keyhole 8168LD Dummy Lever - LH 8248 Passage Set 8168RD Dummy Lever - RH 8249 Privacy Set 8250 E48 Entrance Set 8251 E85 Entrance Set

8169-E48 Euro Keyhole 8169-E85 Euro Keyhole 8169LD Dummy Lever - LH 8252 Passage Set 8169RD Dummy Lever - RH 8253 Privacy Set 8254 E48 Entrance Set 8255 E85 Entrance Set

255mm × 50mm × 10mm plate Shown in SC



8195-E48 Euro Keyhole 8195 Blank (pic) 8171 Blank (pic) 8195L Standard Keyhole 8195-E85 Euro Keyhole 8171L Standard Keyho 8195LD Dummy Lever - LH 8260 Passage Set 8171LD Dummy Lever 8195RD Dummy Lever - RH 8261 Privacy Set 8262 E48 Entrance Set 8263 E85 Entrance Set

265mm × 42mm × 10mm plate

Shown in AB

8171RD Dummy Level

255mm×42mm×10mm plate Shown in MB





8256 Passage Set 8257 Privacy Set 8259 E85 Entrance Set



Large Rose

8197 Lever Set

64mm Ø rose Shown in RLB

> Large rose option ideal for retro-fit





	8
0	8
LH	8
RH	8
	8
	8


171-E48 Euro Keyhole 8171-E85 Euro Keyhole 264 Passage Set 8265 Privacy Set **3266** E48 Entrance Set **3267** E85 Entrance Set

Traditional Longplate

8172 Blank (pic) 8172L Standard Keyhole 8172LD Dummy Lever - LH 8268 Passage Set 8172RD Dummy Lever - RH 8269 Privacy Set

8172-E48 Euro Keyhole 8172-E85 Euro Keyhole 8270 E48 Entrance Set 8230 E85 Entrance Set

255mm×50mm×10mm plate Shown in USB





A diamond in the rough.

Sleek edges embellished with raw texture offer a sensory experience.

Simplicity and complexity unite in a harmonious fusion.

A natural evolution of industrial elegance.

Lumina

The juxtaposition of modern vs. timeworn makes for a layered and textured statement. Bold hues are saved for the small details with the diamond knurling embellishing.



Rose

8411 Lever Set - Knurled 8411D Dummy Lever - Knurled 8412 Passage Set - Knurled 8415 Privacy Set - Knurled 56mmØx7mm rose



Sona

This design employs flowing, curvilinear forms of the lever and a clean smooth barrel tailored to your hand. The strong angles of the perpendicular neck and straight horizontal lines contrast the radiused edges.



8401 Lever Set 8401D Dummy Lever 8402 Passage Set 8405 Privacy Set 56mmØx7mm rose



FEATURES AND BENEFITS

- > Solid brass forged and machined designs
- > Available from stock in four contemporary
- finishes Matt Black, Brushed Nickel, Graphite Nickel and Matt Satin Brass
- > Slim rose or longplate design
- > Can be used externally
- > Blank screws for external side of thru-fixing for a clean, minimal look > Solid brass screws
- > Full range of accessories available in all finishes (to match MSB, use USB)

Lever Set Includes Levers only

- Dummy Set Includes single Lever Handle and 1152 Dummy Mount
- Passage Set Includes Levers and 1172 Tubular Latch
- Privacy Set Includes Levers, 1172 Tubular Latch, 1173 Privacy Bolt and NIDO Turn & Escape
- Recommended Longplate Latch Codes 1172 Passage Latch
- 1173 Privacy Bolt and NIDO Turn & Escape



Longplate

8413 Lever on Longplate - Knurled 8413-E85 Lever on Longplate - Knurled - Euro 85mm 8413-P85 Lever on Longplate - Knurled - Priv 85mm 230mm × 40mm × 6mm plate





8403 Lever on Longplate 8403-E85 Lever on Longplate - Euro 85mm 8403-P85 Lever on Longplate - Priv 85mm 230mm × 40mm × 6mm plate







Verge

Inspired by industrial pipe systems with a dominant T-bar intersection of the neck to lever expanding into a barrel feature etched in diamond knurling.





Rose

8431 Lever Set - Knurled 8431D Dummy Lever - Knurled 8432 Passage Set - Knurled 8435 Privacy Set - Knurled 56mmØx7mm rose



FEATURES AND BENEFITS

- > Solid brass forged and machined designs
- > Available from stock in four contemporary finishes Matt Black, Brushed Nickel,
- Graphite Nickel and Matt Satin Brass
- > Slim rose or longplate design
- > Can be used externally
- > Blank screws for external side of thru-fixing for a clean, minimal look
- > Solid brass screws
- > Full range of accessories available in all finishes (to match MSB, use USB)

Lever Set Includes Levers only

- Dummy Set Includes single Lever Handle and 1152 Dummy Mount
- Passage Set Includes Levers and 1172 Tubular Latch
- Privacy Set Includes Levers, 1172 Tubular Latch, 1173 Privacy Bolt and NIDO Turn & Escape
- Recommended Longplate Latch Codes 1172 Passage Latch
- 1173 Privacy Bolt and NIDO Turn & Escape



Longplate

8433 Lever on Longplate - Knurled 8433-E85 Lever on Longplate - Knurled - Euro 85mm 8433-P85 Lever on Longplate - Knurled - Priv 85mm 230mm × 40mm × 6mm plate




Longplate 8423 Lever on Longplate

8423-E85 Lever on Longplate - Euro 85mm 8423-P85 Lever on Longplate - Priv 85mm 230mm×40mm×6mm plate



Linear

The fluid lines and organic curves morph into any home décor and design with the change of a finish. Knurling is stripped back to reveal the natural contours of the lever.



8421 Lever Set 8421D Dummy Lever 8422 Passage Set 8425 Privacy Set 56mmØx7mm rose











NIDO

Modella

A subtly bold lever with soft curves, yet amplified profile. The sleek symmetry of the oval outline provides a timeless contour to suit any décor.





8441 Lever Set 8441D Dummy Lever 8442 Passage Set 8445 Privacy Set 56mmØ x 7mm rose







Turn & Escape on Rose

8408 NIDO Turn & Escape 56mm Ø x 7mm roses 5mm spindle





FEATURES AND BENEFITS

- $\,>\,$ Solid brass forged and machined designs
- > Available from stock in four contemporary finishes Matt Black, Brushed Nickel,
- Graphite Nickel and Matt Satin Brass
- > Slim rose or longplate design
- Can be used externally
 Blank screws for external side of thru-fixing for a clean, minimal look
- > Solid brass screws
- Full range of accessories available in all finishes (to match MSB, use USB)

> Lever Set Includes Levers only

- Dummy Set Includes single Lever Handle and 1152 Dummy Mount
- Passage Set
 Includes Levers and 1172 Tubular Latch
- Privacy Set Includes Levers, 1172 Tubular Latch, 1173 Privacy Bolt and NIDO Turn & Escape
- Recommended Longplate Latch Codes
 > 1172 Passage Latch
- 1173 Privacy Bolt and NIDO Turn & Escape



Longplate

8443 Lever on Longplate 8443-E85 Lever on Longplate - Euro 85mm 8443-P85 Lever on Longplate - Priv 85mm 230mm × 40mm × 6mm plate





Privacy Sets

8400 NIDO Privacy Set 57mm b/s bolt 56mm Ø x 7mm roses 5mm spindle



NIDO ACCESSORIES



8409 NIDO Turn & Escape - Knurled 56mm Ø x 7mm roses



Escutcheons

8420 NIDO Euro pair 56mm Ø x 7mm Finishes:



8410 NIDO Privacy Set - Knurled 57mm b/s bolt 56mm Ø x 7mm roses 5mm spindle





DOOR FURNITURE Traditional & Belmont



TRADITIONAL

Traditional styles, timeless elegance.

All the features of Italian manufacture combined with traditional styling make this collection an obvious choice in restoration.











Oval Knob Set

Finishes

5071 60mm Knob Set (AB available ex-stock) 5072 Passage Set 60mm Ø rose Shown in RB

5070 63mm Knob Set 5069 Passage Set 75mm Ø rose Shown in SB

3010 52mm Knob Set 3011 Passage Set 60mm Ø rose Shown in USB

3009 Lever Set 60mm Ø rose Shown in NR

Lever Set







Lever Sets

3006L Standard Keyhole **3006** Blank Plate (pic) 3006-E48 Euro Keyhole 152mm × 43mm × 10mm plate Shown in USB Finishes

4021 Standard Keyhole 5149 Blank Plate (pic) 5149-E48 Euro Keyhole 152mm × 52mm × 8mm plate Shown in DRB (Unavailable in SC)

3007 Standard Keyhole

3008 Blank Plate (pic) 3008-E48 Euro Keyhole 205mm × 49mm × 10mm plate Shown in OR

Round Knob Sets

3002 Blank Plate (pic)

3015 Euro Locking Set

Locking Set

3016 Standard Key

3013 Passage Set

3014 Privacy Set

52mm knob

Shown in RB

3002-E48 Euro Keyhole

3002 L Standard Keyhole

8048 Standard Keyhole 8049-E85 Euro Keyhole 8049 Blank Plate (pic) 8049-E48 Euro Keyhole 236mm×37mm×8mm plate Shown in SC







5137 Standard Keyhole 5128 Privacy Set 5179 Blank Plate (pic) 5129 Euro Locking Set 5179-E48 Euro Keyhole 5130 Standard Key Locking Set 5127 Passage Set 60mm knob 152mm × 43mm × 10mm plate Shown in PB

PB SC UB AB BHB ORB MAB MB NB OR PO RB SB USB



5002 Standard Keyhole 5003 Blank Plate (pic) 5003-E48 Euro Keyhole 5004 Passage Set 5005 Privacy Set 5006 Euro Locking Set 5007 Standard Key Locking Set

60mm knob 190 mm×63mm×10mm plate Shown in UB



52mm knob 152mm × 43mm × 10mm plate

3003 Standard Keyhole 3004 Blank Plate (pic) 3004-E48 Euro Keyhole 3017 Passage Set 3018 Privacy Set 3019 Euro Locking Set 3020 Standard Key Locking Set

205mm × 49 mm × 10mm plate Shown in AB

Economy and quality are cleverly combined in the Belmont Range.

Forged in solid brass, this Italian range is unmatched in guality and finish in its price bracket. This traditionally styled selection includes narrow backplates for narrow door stiles.





Lever Sets

Shown in NB

Finishes

7010 Standard Keyhole 7011 Blank Plate (pic) 7011-E48 Euro Keyhole 150mm × 36mm × 10mm plate 7005 Standard Keyhole 7006 Blank Plate (pic) 7006-E48 Euro Keyhole

152mm × 43mm × 10mm plate Shown in OR

Finishes: T B S UB AB BHB OR MAB (18) OR PO RB 68 (58)





Lever Sets 7013 Lever Set 60mm Ø rose Shown in RB

7012 Lever Set 60mm Ø rose Shown in DRB



French Door Catches



5139 Set Shown in AB



BELMONT



7007 Standard Keyhole 7008 Blank Plate (pic) 7008-E48 Euro Keyhole

150mm × 36mm × 10mm plate Shown in USB



French Door Kit

7062

Contains

- > 1x 7005 Belmont Standard Keyhole Lever pair
- > 1x 1107 3 Lever Mortice Lock
- > Rebate Kit to suit 3 Lever Mortice Lock
- > 2×100mm Necked Barrel Bolts
- > Fitting instructions

Features

- > Three Lever medium security Lock (100 key differs) > Easi-T Latch Reversal System
- (no need to open lock case to adjust)
- > Adjustment tabs in striker to remove any door rattle > Suits door thicknesses 38mm-42mm

Finishes





- > Passage Set Includes Knob Set and 1101 Tubular Latch.
- > Privacy Set Includes Knob Set, 1110 Privacy Mortice, 8055 Turn and Release.
- > Euro Locking Includes Knob Set Euro, 1115 Mortice Lock, 1148 Cylinder and Turn.
- > Standard Key Locking Includes Knob Set with Standard Keyhole and 1104 5-Lever Mortice Lock.
- > Recommended Latch Codes 1172 Tubular Latch

5158 Handle only Shown in AB





ARCHITECTURAL

Contemporary door furniture featuring clean lines for that classy new home, apartment or office.

The Architectural range offers six superb styles that are ergonomically designed to suit the contours of your hand



8114 Dummy Lever - Single (non-handed)

8144 Dummy Lever - Single (non-handed)

Quattro

Finishes:

Sigma

Finishes:

8143 Lever Set

8142 Passage Set

55mm square rose

BN SC PC

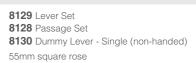
8100 Lever Set

8099 Passage Set

55mm square rose

BN SC PC







Prisma

Finishes:

8133 Lever Set

8132 Passage Set

55mm square rose

BN SC PC

8134 Dummy Lever - Single (LH or RH)



Quantum

8110 Lever Set 8109 Passage Set **8115** Dummy Lever - Single (non-handed) 55mm square rose







Avante

8137 Lever Set 8091 Passage Set 8138 Dummy Lever - Single (non-handed) 55mm Ø rose





Privacy – Square

55mm square roses 5mm spindle



8101 60mm b/s Bolt



Escutcheons 8102E Euro 55mm square rose



81020 Oval 55mm square rose > Blank Escutcheon for thru-fixing Dummy Handles







55mm square rose





Finishes:

8126L Standard Keyhole 8126-E85 Euro Keyhole 240mm×45mm×10mm plate

8126 Blank Plate (pic) 8126-E48 Euro Keyhole

.

240mm×45mm×10mm plate









8135-E48 Euro Keyhole 8135 Blank Plate (pic) 8135L Standard Keyhole 8135-E85 Euro Keyhole

240mm × 45mm × 10mm plate

8145 Blank Plate (pic) 8145-E48 Euro Keyhole

8145L Standard Keyhole 8145-E85 Euro Keyhole



Sigma Longplate











ARCHITECTURAL



8131 Blank Plate (pic) 8131-E48 Euro Keyhole 8131L Standard Keyhole 8131-E85 Euro Keyhole

Avante Longplate

8090 Blank Plate (pic) 8090L Standard Keyhole 8090-E85 Euro Keyhole

8090-E48 Euro Keyhole

233mm×40mm×10mm plate

Narrow Plate Option 8103 Blank Plate

8103-E48 Euro Keyhole 8103L Standard Keyhole 8103-E85 Euro Keyhole

233mm×32mm×10mm plate > Minimum lock backset 3`5mm




HANDING FOR SINGLE/DUMMY HANDLES



> Lever Set Includes Levers only

> Passage Set Includes Levers and 1131 Tubular Latch - 60mm backset

> Dummy Lever Includes single Lever Handle and 1152 Dummy Mount





Qube - Integrated Privacy Set Brushed Nickel






ASTRON

Our Astron Series door furniture is perfect for the modern home.

The Astron range features architecturally inspired finishing touches that will last a lifetime. Six superb styles that are ergonomically designed to suit the contours of your hand.



ASTRON



7036 Passage Set 7037 Privacy Set 7081 Entrance Set 7192 Privacy Set - Integrated



Apollo

7015 Lever Set 7015D Dummy Lever 7034 Privacy Set Single (LH or RH)

- 7033 Passage Set
- 7080 Entrance Set
- 7191 Privacy Set Integrated

55mm Ø rose







Apollo Longplate

7045 Blank Plate (pic) 7045L Standard Keyhole 7045-E48 Euro Keyhole 7045-E85 Euro Keyhole

7351 Passage Set 7361 Privacy Set 7035 Entrance Set

7352 Passage Set 7362 Privacy Set 7038 Entrance Set

233mm × 32mm × 10mm plate



> Entrance Set Includes Levers, 1143 Euro Mortice Lock, 7020 Escutcheons and 1148 Euro Cylinder and Turn

- Includes Levers, 1131 Tubular Latch and 7032 Privacy
- Includes Levers and 60mm b/s Tubular Privacy Latch
- Includes Levers, 1131 Tubular Latch Includes single Lever Handle and 1152 Dummy Mount > Longplate Privacy Set Includes Levers, 1131 Tubular Latch and 1120 Privacy
 - > Longplate Entrance Set Includes Levers, Euro 85 Longplate, 1143 Euro Lockcase and 1148 Euro Cylinder and Turn

Bolt and 8055 Turn & Release

Ref Inside Back Cover for exploded views





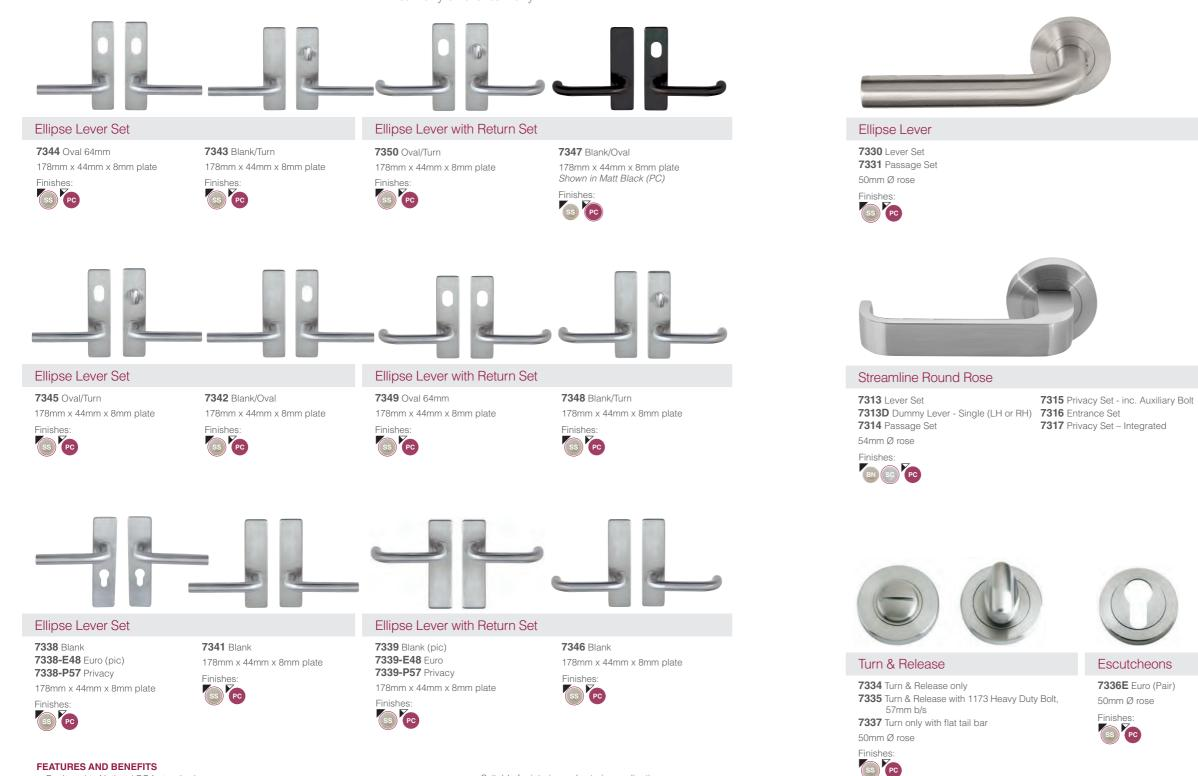




ELLIPSE

The Ellipse and Streamline ranges provide a contemporary solution for light-medium commercial environments.

Both ranges offer options with a substantial return to the door making them perfect for retirement villages and public use buildings that can be used both internally and externally.



FEATURES AND BENEFITS

- > Designed to National DDA standards
- > Substantial return to the door at the end of the lever for ease of grip when operating the handle
- > Suitable for interior and exterior applications
- > Excellent for use within commercial mortice locks

ELLIPSE & STREAMLINE



Ellipse Lever with Return

7332 Lever Set 7333 Passage Set 50mm Ø rose





Streamline Square Rose

7318 Lever Set 7318D Dummy Lever - Single (LH or RH) 7319 Passage Set 54mm square rose


7320 Privacy Set - inc. Auxiliary Bolt 7321 Entrance Set 7322 Privacy Set - Integrated





73360 Oval (Pair) 50mm Ø rose

- > Lever Set Includes Levers only
- > Dummy Lever Includes single Lever Handle and 1152 Dummy Mount
- > Ellipse Passage Set Includes Levers and 1172 Heavy Duty Latch
- > Streamline Passage Set Includes Levers and 1131 Tubular Latch -60mm backset
- > Streamline Privacy Set Includes Levers, 1131 Tubular Latch and 7032 Privacy Bolt
- > Streamline Entrance Set Includes Levers, 1143 Mortice Lock, 1148 Cylinder and 7020 Escutcheons





Pegasus - Passage Set Graphite Nickel

DOOR FURNITURE Galaxy



GALAXY

The Galaxy range represents a contemporary selection of modern lever designs, mixing clean lines with radiused edging for maximum user comfort.

These levers are available on both round and square backing plates giving you the choice to match in with the desired look of your home.

MC PC





7203 Privacy Set 7204 Entrance Set







Pegasus Elite

Phoenix

Phoenix Elite

7232 Passage Set

FEATURES AND BENEFITS

> Designed for comfort

> Screw-on rose

7231 Lever Set

7211 Lever Set 7211D Dummy Lever (non-handed) 7212 Passage Set

7213 Privacy Set (inc. Auxiliary Bolt) 7214 Entrance Set

7215 Privacy Set - Integrated 54mm square rose



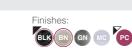
7223 Privacy Set (inc. Auxiliary Bolt)







7235 Privacy Set - Integrated



- > Patented rapidFIT® installation system
- > Suits 48mm drillout
- > 60mm backset

Galaxy is complete with Windsor's patented rapidFIT® installation system, increasing both install speed and overall strength and durability on the door.



Pegasus 7201 Lever Set 7201D Dummy Lever (non-handed) 7202 Passage Set

7203 Privacy Set 7204 Entrance Set



Pegasus Elite

7211 Lever Set 7211D Dummy Lever (non-handed) 7212 Passage Set

7213 Privacy Set (inc. Auxiliary Bolt) 7214 Entrance Set



Phoenix

7221 Lever Set 7221D Dummy Lever (non-handed) 7222 Passage Set

7223 Privacy Set (inc. Auxiliary Bolt) 7224 Entrance Set



Phoenix Elite

7231 Lever Set 7231D Dummy Lever (non-handed) 7232 Passage Set

- > Lever Set Includes Levers only
- > Dummy Set
- Includes single Lever Handle and 1152 Dummy Mount > Passage Set
- Includes Levers and 1357 Tubular Latch 60mm backset

7233 Privacy Set (inc. Auxiliary Bolt) 7234 Entrance Set

- > Privacy Set
- > Entrance Set
- > Integrated Privacy Set

50

7221 Lever Set 7221D Dummy Lever (non-handed) 7224 Entrance Set 7222 Passage Set







7234 Entrance Set

54mm Ø rose



> Suits both left and right handed doors

Matching accessories available



> Small 54mm rose with concealed fixings

> Complete house packages available in


Matt Chrome and Matt Black finishes

Graphite Nickel, Brushed Nickel,

> Solid zinc alloy construction



Includes Levers and 1358 Tubular Privacy Latch - 60mm backset Ref Inside Back Cover for exploded views







FUTURA

The Futura range combines the latest European designs with modern finishes and is constructed from solid aluminium.

These smooth ergonomic handles with radiused edges give you the feel to match the design.

Futura is complete with Windsor's patented rapidFIT® installation system, increasing both install speed and overall strength and durability on the door.





Apex

9018 Lever Set 9018D Dummy Lever -Single (non-handed) 9019 Passage Set

9020 Privacy Set (inc. Auxiliary Bolt) 9021 Locking Set

9051 Privacy Set - Integrated 54mm Ø rose



Apex Elite 9036 Lever Set 9036D Dummy Lever -Single (non-handed) 9037 Passage Set

9039 Locking Set



Corbel 9022 Lever Set 9022D Dummy Lever - Single (non-handed)

9023 Passage Set

9024 Privacy Set (inc. Auxiliary Bolt) 9025 Locking Set

9052 Privacy Set - Integrated 54mm Ø rose





Helix

9030 Lever Set 9030D Dummy Lever - Single (LH or RH) 9031 Passage Set

> Suits 48mm drillout

> Not for external use

> 60mm backset

9033 Locking Set

> Patented rapidFIT® installation system


9032 Privacy Set (inc. Auxiliary Bolt)

FEATURES AND BENEFITS


- > Designed for comfort > Small 54mm rose with concealed fixings
- > Screw-on rose
- > Complete house packages available in Brushed Nickel and Matt Black finishes



9054 Privacy Set - Integrated 54mm Ø rose



HANDING FOR SINGLE/DUMMY HANDLES





9040 Lever Set 9040D Dummy Lever - Single (non-handed) 9041 Passage Set

9042 Privacy Set (inc. Auxiliary Bolt) 9043 Locking Set



Talon

9026 Lever Set 9026D Dummy Lever - Single (LH or RH) 9027 Passage Set

9028 Privacy Set (inc. Auxiliary Bolt) 9029 Locking Set

> Privacy Set

> Locking Set

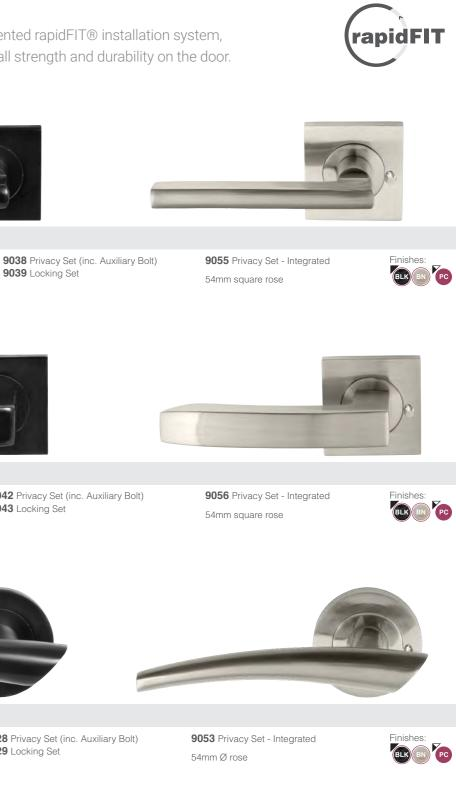
> Lever Set

Corbel Elite

- Includes Levers only
- > Dummy Set Includes single Lever Handle and 1152 Dummy Mount
- > Passage Set
- Includes Levers and 1357 Tubular Latch 60mm backset


Includes Levers and 1358 Tubular Privacy Latch - 60mm backset Ref Inside Back Cover for exploded views

FUTURA



Includes Levers, 1357 Tubular Latch (60mm backset) and 9034 Privacy Bolt, Turn and Escape

Includes Levers, 1143 Euro Mortice Lock, Escutcheons and 1148 Euro Cylinder and Turn > Integrated Privacy Set





HALO

The Halo range has been designed as the ideal solution to retrofitting projects with the 67mm rose perfectly covering any 54mm holes in the door, achieving a smart and contemporary look on original doors.

It is constructed from solid aluminium and fitted with a strong spring mechanism, which gives you a positive feel on the door and built to last the distance.

FEATURES AND BENEFITS

- > Large press-on rose
- > Ideal for both new builds and retrofitting applications
- > Concealed fixings
- > Complete house packages available in Brushed Nickel, Graphite Nickel and Matt Black finishes
- > Single direction lever action
- > Suits 54mm drillout
- > 60mm backset
- > Latch guide prongs on levers for simple, fast installation and added strength on the door
- > Not for external use



Hydra

9201D Dummy Lever – Single (non-handed) 9202 Passage Set 9205 Privacy Set - Integrated 67mm Ø rose

Finishes: BLK BN GN



Orion

9211D Dummy Lever - Single (non-handed) 9212 Passage Set 9215 Privacy Set - Integrated 67mm Ø rose





Polaris

67mm Ø rose

9221D Dummy Lever – Single (non-handed) 9222 Passage Set 9225 Privacy Set - Integrated



9221D Dummy Lever – Single (non-handed) 9222 Passage Set 9225 Privacy Set - Integrated

67mm Ø rose



Hydra

9201D Dummy Lever - Single (non-handed) 9202 Passage Set 9205 Privacy Set - Integrated 67mm Ø rose



Orion

9211D Dummy Lever - Single (non-handed) 9212 Passage Set 9215 Privacy Set - Integrated

67mm Ø rose



Polaris

Ordering Lead Times: 🗸 Stocked Finishes 1–2 Days 🏹 Custom Finishes 14 Days | 🔘 Shown in | Refer to the inside front cover for further details on ordering lead times 59

- > Dummy Lever Includes single Lever Handle and 1152 Dummy Mount
- > Passage Set Includes Levers and 1357 Tubular Latch - 60mm backset
- > Integrated Privacy Set Includes Levers and 1358 Tubular Privacy Latch - 60mm backset

HALO



DOOR FURNITURE Jura & Contract

Alto - Integrated Privacy Set Brushed Nickel

economy pricing will also appeal to the entry level new house market.

Jura



Alto

9005 Passage Set (pic) 9007 Dummy Single – Fixed (non-handed) 9006 Privacy Set - Integrated

65mm Ø rose

- > Adjustable 60mm 70mm backset latch
- > Suits 54mm drill-out pattern



Contract



Lever Set

9013 Standard Keyhole (pic) 9014 Blank Plate 155mm×42mm plate

> Interior use only







Lever & Passage Set

9015 Lever Set (pic) 120mm × 42mm plate

9017 Passage Set (9015 and 1100 latch)

> Interior use only



DOOR FURNITURE

JURA & CONTRACT

The Jura and Contract ranges offer a fantastic retro-fit option. Unique styling and



Kona

9008 Passage Set 9010 Dummy Single - Fixed (non-handed) 9009 Privacy Set – Integrated (pic) 65mm Ø rose

- > Adjustable 60mm-70mm backset latch
- > Suits 54mm drill-out pattern








Locking Set

9016 Locking Set (9013 and 1108 Lock, 57mm b/s, 78mm c/s) Finishes:



> Interior use only























DOOR ACCESSORIES





DOOR ACCESSORIES

DOORSTOPS







5258 Engaged length 93mm 43mm Ø base Silver Pearl, Titania







5325 (inc. 5258)

Pedestal Post Doorstop Holders

5316 (inc. 5133) - Auto

- > Architectural design with concealed welds
- > Great for latching back exterior doors where there > Base plate size 90mm x 90mm x 5mm with 4x 8mm
- is no wall fixing option available on concrete and fixing holes
- timber decks and patios > Standard height 280mm, width 50mm × 50mm







Overhead Doorstop

5263L 157mm×46mm

- > Use on doors hung as shown
- > Screws to door head jamb





DOOR HOLDERS & DOORSTOPS

Powdercoat colours stocked: Appliance White, Arctic White, Black, Bronco, Desert Sand, Grey Friars, Ironsand, Karaka, Off White, Sandstone Grey,



5357 Magnetic Doorstop 50mm × 75mm > Wall or floor mount

> Not recommended for outdoor use





Foot Operated Door Holder

5063 170mm × 34mm

26mm throw



> Can be cut down on request

Stocked powdercoat finishes include: Black and Silver Pearl



5263R 157mm×46mm

> Angle of operation: minimum 70°, maximum 120° This is dependent of position on door jamb

DOOR ACCESSORIES

MAGNETS, DRILL BITS, HINGES & CATCHES

> Made from N42 grade raw material for superior magnet strength

HEAD OF JAMB

et In

1262 22mm Ø × 8mm (pic)

1262-5 22mm Ø × 8mm, 5pk

2-3mm Set back

101.6mm×76.2mm

> Includes screws

> Solid Brass

PB SC UB

Finishes:



> Bumpstop and screws supplied

Magnet Installation Diagram 2-3mm Set back

←→

Door

> Includes rubber buffers for a soft close

1464 Cup Magnet

25mm Ø × 7mm

HEAD OF JAMB

Flush Fix







1180-5 25mm Ø × 7mm, 5pk





1265 25mm Ø × 10mm







Reverse Barrel Bolts

5225 Straight Throw 150mm×31mm 9.6mm pin 40mm throw

5226 Straight Throw 100mm × 25mm 7.6mm pin 35mm throw





Finishes:









Flush Bolts

5308 Straight Throw Heavy Duty 151mm × 25mm 12mm bolt 18mm throw

BN PB SC UB

OR PC RB 68 USB

Finishes:





5900 Loose Pin Ball Tip 5904 Loose Pin 1141 Adaptor Plates (Pair) **5902** Fixed Pin Flat Tip (no PC) 89mm × 60mm 65mm Ø > Solid Stainless Steel > Designed for Astron only > 1/4" radius corners Finishes > Comes with 18mm SS PC and 25mm screws Finishes BLK GN SS AB BHB ORB MAB MB NB PC **Dummy Fixing Mounts**

- **9075** Press-on Integrated Privacy Adapter Roses (Pair)
- (excluding Talon)
- > Use for 54mm hole pattern
- Finishes:





1463 22mm $\emptyset \times$ 8mm dbl countersunk **1180** 25mm $\emptyset \times$ 7mm (pic)



- Drill Bits 1278 22mm Forstener Drill Bit
- > For use with Windsor magnets > Drills a smooth clean hole
- > The short narrow point won't protrude into jamb like a standard spade
- 1191 25mm Forstener Drill Bit 1448 48mm Forstener Milling Bit for rapidFIT® (rapidFIT



Hinges (other hinges available on request)

5901 Loose Pin Flat Tip 5903 Fixed Pin Flat Tip (no PC) 101.6mm × 76.2mm > Solid Stainless Steel > Includes screws







Door Catches

1119 Roller Catch

> Only strike PC

CP PB PC

Finishes:

> "T" Striker included



Finishes

PB SC UB



5015 Double Ball Catch, 50mm

5016 Double Ball Catch, 60mm

AB BHB ORB MAB MB NB

OR PC RB SB USB



Retrofit Adaptor Roses

- 9062 Screw-on Passage Roses (Pair)
- > 65mm \emptyset × 10mm screw-on adaptor plate > Designed for Futura and Galaxy round rose only







- - for 52mm⁺ doors > For use with commericial

1167 Split Spindle 7.6mm × 98mm

Spindles







1137 7.6mm Spindle 1152 8mm Spindle

32mm Ø base


26mm Ø base





Adaptor Plate

FLUSH BOLTS & REVERSE BARREL BOLTS



(1)

OR PC RB SB USB



Reverse Barrel Bolts

Features:

> Custom length options available - please enquire

OR PC RB SB USB

- > Solid brass one piece extrusion
- > Heavy sprung ball bearings retention
- > Suitable for a large range of door types including bi-fold, sliding, hinged and rebated doors

5235 Economy 152mm x 19mm 11mm bolt 18mm throw

> Zinc die-cast Finishes:





BARREL BOLTS & KNOCKERS





Commercial Straight Bolt

5346 Socket bolt - standard throw 5378 Socket bolt - with swivel 150mm x 38mm

- > 12mm bolt provides great strength in commercial situations
- Solid Brass construction, strong housing built to last
- > Dual ball bearings provide a firm but smooth action
- > 30mm bolt throw Finishes:

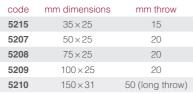












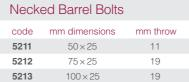
5224 150×31 30 (standard throw)

(5210 - CP, PB, SC only)

> Front keepers included

> Heavy sprung ball bearings retention





5213 19 100×25 25 5214 150×31

> Front keepers included > Heavy sprung ball bearings retention

> One-piece extrusion









Escutcheons 5135 Single 34mm Ø Finishes: AB BN PB SC UB BHB DRB MAB MB NB

5051 Single 34mm Ø Finishes: AB BN PB SC UB BHB DRB MAB MB NB OR PC RB SB USB



Escutcheons

8189 Euro pair 81890 Oval pair 50mmØ×8mm Finishes:

8420 NIDO Euro pair 56mmØx6mm Finishes:

BN PB RLB SC UB

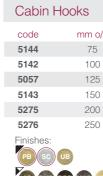
BLK BN GN MSB



Finishes:







Brass Pull Handle & Push Plate 5038 5059

AB BHB ORB MAB MB OR PO RB SB USB

205mm × 50mm



Knockers

3034



4016 205mm×100mm





5243 180° Door Viewer

> Suits 34mm – 52mm doors



Finishes:

235mm×45mm

PB SC UB

Finishes:



ESCUTCHEONS & CABIN HOOKS



8003 Standard Lock pair 8003E Euro pair (pic) 80030 Oval pair 45mmØ×10mm





7020E Euro pair (pic) **70200** Oval pair 55mmØ×11mm Finishes: BN SC PC





8102E Euro pair (pic) 81020 Oval pair 55mm square x 11mm Finishes:





9035 Euro round pair 54mm Øx10mm 9045 Euro square pair (pic) 54mm square × 10mm



/a	engaged opening mm
	95
	120
	145
	185
	235
	290









DOUBLE TURNS, SINGLE TURNS & MINI LEVERS





8113

Finishes:

55mm square rose



9072 54mm Ø roses 8mm spindle



54mm square roses 8mm spindle Finishes:

9073





Double Turn Sets 8118

50mm Ø roses 8mm spindle Now available in all special finishes



60mm×30mm roses 8mm spindle Now available in all special finishes Finishes:



8147



Privacy Sets 7032 60mm b/s bolt 54mm Ø roses 5mm spindle Finishes:

9034 60mm b/s bolt 54mm Ø roses 5mm spindle Finishes:





Privacy Sets

5198 60mm b/s bolt 26.5mm Ø roses 5mm spindle Finishes:

57mm b/s bolt 50mm Ø roses 5mm spindle Finishes: BN PB SC UB

8087



Mini Lever Sets

9076 54mm Ø roses 8mm spindle Finishes:



Single Turns with Flat Tail-Bar

> For use with commercial Mortice Locks

7067

Finishes:

55mm Ø rose









TAB BHB ORB MAB (IIB NB OR PO RB 58 USB





Privacy Sets

7072 60mm b/s bolt 55mm Ø roses 5mm spindle Finishes:

8101 60mm b/s bolt 55mm square roses 5mm spindle



PRIVACY SETS







9044 60mm b/s bolt 54mm square roses 5mm spindle Finishes:







7076 Indicator 60mm b/s bolt 52.5mm Ø roses 6mm spindle





TURN & ESCAPE

Privacy Sets

57mm b/s bolt

56mm Ø rose

5mm spindle

BLK BN GN

Finishes:

8400 NIDO Privacy Set



57mm b/s bolt 56mm Ø rose



8410 NIDO Privacy Set - Knurled 5mm spindle





56mm Ø rose 5mm spindle Finishes:

8409 NIDO Turn & Escape - Knurled 56mm Ø rose 5mm spindle





Turn & Escape on Rose

7071 55mm Ø roses 5mm spindle > Bolt not included



8188 50mm Ø roses

5mm spindle > Bolt not included



5192 26.5mm Ø roses

5mm spindle > Bolt not included

Finishes: AB BHB ORB MAB MB NB OR PC RB SB USB



Turn & Escape

8055 5mm spindle Finishes:





Indicator Turns





Finishes: PB SC UB AB BHB DRB MAB MB NB OR PC RB (55) USB



Edge Pulls

Finishes

5329 Cavity Sliding Edge Pull 29mm Ø > 25mm hole pattern for install 5333 Cavity Sliding Edge Pull 29mm x 29mm > 25mm hole pattern for install Finishes:



Passage Kits 5326 Cavity Sliding Passage Kit (Round) 65mm Ø

Finishes:





Privacy Kits

65mm Ø

Finishes

50mm b/s

SS PC

5327 Cavity Sliding Privacy Kit 65mm Ø > Use on bathroom doors

5331 Cavity Sliding Privacy Kit 65mm square > Use on bathroom doors

Finishes: Finishes: BLK GN SS PC



Locking Kits 5335 Cavity Sliding Locking Kit (Round) Includes:

> 2 Euro punched Flush Pulls, 1179 Sliding Door Lock, 38mm Euro Cylinder & 5333 Edge Pull > Minimum door thickness 40mm

CAVITY SUITES





5339 Wardrobe Kit (Round) 65mm Ø Finishes:





5340 Wardrobe Kit (Square) 65mm square





5330 Cavity Sliding Passage Kit (Square) 65mm square









Latching Kits

5328 Cavity Sliding Double Turn 65mm Ø 60mm b/s bolt

> Use on interconnecting rooms



5332 Cavity Sliding Double Turn 65mm square 60mm b/s bolt

> Use on interconnecting rooms Finishes





5336 Cavity Sliding Locking Kit (Square) Includes: 65mm square 50mm b/s



> 2 Euro punched Flush Pulls, 1179 Sliding Door Lock, 38mm Euro Cylinder & 5333 Edge Pull

> Minimum door thickness 40mm

FLUSH PULLS & FLUSH RINGS





120mm×34mm

Brass Flush Pulls

code crs mm **5317/BB** 126×42 96 5318/BB 158×42 128 **5319/BB** 190 × 42

Flush Pulls

> Back to back sets only available in BN, SC & PC > Back to back Flush Pulls suit door thicknesses from 32mm – 38mm



5363 254 x 42 5364 318 x 42 160 > Back to back sets only available in BN, SC & PC > Back to back Flush Pulls suit door thicknesses from

32mm – 38mm

mm

code



Finishes:

Flush Pull Kit

29mm Ø Edge Pull

55mmØ×11mm Flush Pull

AB BHB DRB MAB MB NB OR PC RB 68 USB

8107

Finishes

BN PB SC

5040 Flush Pull (Single) 125mm × 45mm > Solid brass



8141 Flush Pull (Single) 120mm×34mm Finishes BHB DRB MAB MB NB

OR PC RB SB USB

mm

250 x 37

300 x 37

200 x 37



Flush Rings

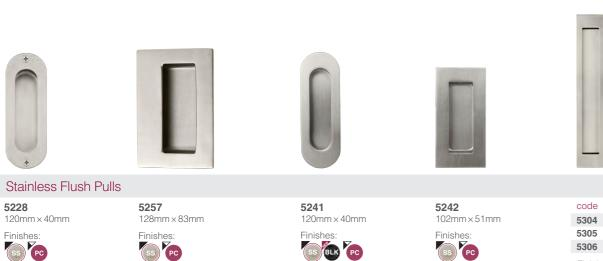
code mm 5177 40x33 5154 50×37 5155 63×50

Finishes:

Finishes

SS PC

BHB DRB MAB MB NB OR PO RB 58 USB









Flush Pull Kits 5260 Oval 5261 Square 120mm×40mm 102mm×51mm > Includes: 2x Flush Pulls and > Includes: 2x Flush Pulls and 100mm × 20mm Edge Pull 100mm × 20mm Edge Pull Finishes Finishes SS PC 1.1 1

Privacy Kit

8106 Privacy Kit

- > Includes: Turn, Escape, Edge Pull and 50mm backset Privacy Mortice Lock
- > Suits 36mm+ doors > Countersunk Flush Pulls allow doors to fully recess inside cavity



Euro Lock Kits 1188 Oval Style

120mm × 40mm

Finishes







1189 Square Style 102mm × 51mm

1269 (pic) 200mm×37mm 1270 250mm×37mm



> For Flush Pull cropping dimensions, please refer to windsorhardware.co.nz/installation

SS PC

80



8105 Flush Pull (Single) 55mm Ø×11mm (AB & UB 14 day lead time)

Finishes:







FLUSH PULLS





5320 (pic) 200mm×37mm 5321 250mm x 37mm



5322

300mm×37mm

- > Includes: 2x Flush Pulls and
- 100mm × 20mm Edge Pull



Edge Pulls

5267 Oval 100mm × 20mm Finishes





100mm × 20mm





5309 Square 25mm x 25mm





1271 300mm×37mm







Euro Lock Kits

Includes:

> 2 Euro punched Flush Pulls, 1179 Sliding Door Lock, 38mm Euro Cylinder & 100mm × 20mm Edge Pull













WINDOW FITTINGS, HOOKS & BANNISTER BRACKETS

WINDOW FITTINGS, HOOKS & BANNISTER BRACKETS

AB BHB ORB MAB MB NB OR PO (RB) SB USB

ALC: NO

. .

A PROPERTY.

Fanlight Stays

BLK BN GN PB SC UB

5385

300mm

Finishes:

5384

300mm

Finishes

BLK BN GN PB SC UB

AB 8HB ORB MAB 100 NB OR PC 8B 689 USB

WINDOW STAYS

Our fanlight, casement and quadrant stays are now offered in new and improved designs.

They now all suit windows with and without weather seals, are available in new sizes to suit a wider range of applications and have a heavier duty construction and pivot points.







BLK BN GN PB SC UB

AB BHB ORB MAB MB NB OR PC RB SB USB

0.50

010

AB BHB ORB MAB MB NB OR PO RB 68 058

IN E

BLK BN GN PB SC UB

5185

250mm

Finishes

0 0 0

Quadrant Stay 5086

Finishes

Telescopic Stays

BLK BN GN PB SC UB

AB 6HB 0RB (MAB (MB (NB OR (PC (RB) 6B (USB

5205 Round 240mm – 375mm

5184

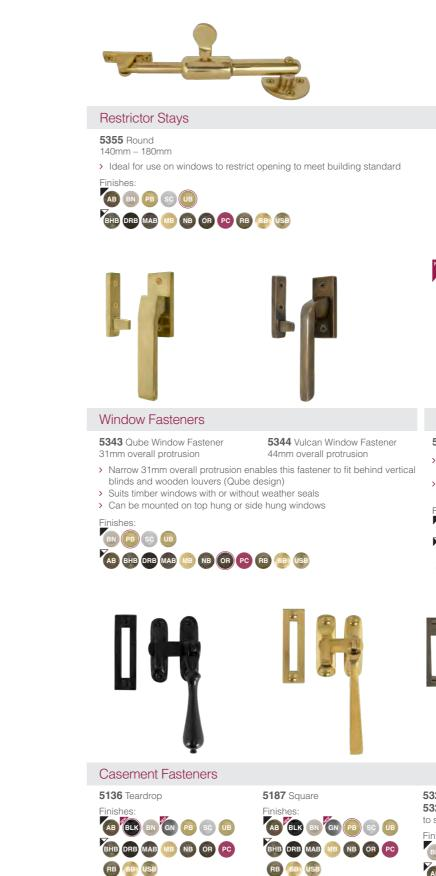
350mm

Finishes



5354 Square 240mm - 375mm Finishes





WINDOW STAYS & FASTENERS



5356 Square 140mm – 180mm





0

Wedge Fasteners

5386 Traditional Wedge Fastener

- > Suits timber windows with or
- without weather seals
- > Can be mounted on top hung or side hung windows

Finishes



5323 Wedge Fastener

- > Suits timber windows with or without weather seals
- > Can be mounted on top hung or side huna windows





5324 Casement Fastener 5324-WS Casement Fastener to suit weather seals





Split Rail Fastener

5195 L Split Rail Fastener

- 5195 R Split Rail Fastener
- > Not suitable where weather seals are used
- > Can be mounted on top hung or side hung windows

Finishes



WINDOW FITTINGS, HOOKS & BANNISTER BRACKETS

HOOKS, SASH LIFTS & SPRING CATCHES



Bannister Brackets 5140 Flat Mount 60mm 5153 Flat Mount 75mm > Made from solid brass > Strong, concealed fixings > Simple lag screw that can be used with narrow gauged timber framing Finishes: Finishes BN PB SC UB AB EN PB SC UB AB BHB ORB MAB MB NB BHB DRB MAB MB NB OR PC RB SB USB **Bannister Brackets & Stanchions** 5352 Round 5353 Square > These solid Vulcan/Sigma inspired Bannister Brackets have been designed with your internal door hardware in mind > Suits 40mm – 50mm diameter rail > Easy install with concealed fittings > Flat mount adapter available for both styles (as seen in 5353 pic) > Design complies with clearances specified in standard NZS/AS 1657:1992 Finishes BLK BN GN MC SC PC Pulley Cleat Hook 5092 5197 122mm × 25mm 76mm x 23mm Finishes Finishes BN PB SC UB AB PB SC UB BHB ORD MAB MB NB OR PC RB GB USB

BANNISTER BRACKETS & STANCHIONS



5166 Curved Mount 60mm

5167 Curved Mount 75mm

> Quick and easy to install - simply drill a 5mm hole and wind them in > Can be supplied with face fixing option - please enquire









5170 Flat Mount 50mm to rail

5171 Curved Mount 50mm to rail

> Strong, solid and aesthetically appealing, these matching Bannister Stanchions are made from a one piece brass casting giving quality, economy and style to add that extra touch



Pulls

5190

Finishes:

100mm o/a, 86 mm crs

AB BN PB SC UB




BHB ORB MAB MB NB OR PO (RB) SB USB

5191 (pic)

125mm o/a, 111 crs











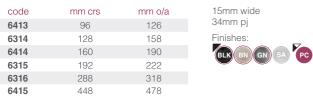


CABINET HANDLES

CABINET HANDLES

LIFESTYLE & DESIGNER HANDLES







Streamline

code	mm crs	mm o/a
6484	128	142
6485	160	174
6487	256	270
6489	320	334
6490	448	462
6491	640	654

19mm wide 32mm pj (6491 is only available in BN and PC) Finishes: BLK BN GN PC



code	mm crs	mm o/a	8mm wide
6336	96	122	25.5mm pj
6337	128	157	(6382 28mm
6338	160	193	
6339	192	225	
6340	240	273	Finishes:
6382	320	356	BN PC



Pakello code mm crs mm o/a 10mm wide 32mm pj 6434 177 128 209 6435 160 Finishes 6436 192 241 6437 337 288 6438 497 448 6439 689 640



Verbano Series II

code	mm crs	mm o/a
6492	64	88
6493	128	152
6494	192	216
6495	288	312
6496	448	472



11mm wide

20mm pj

Finishes:




Primo

BN PC

6357 96mm crs 123mm o/a Finishes:

6358 128mm crs 161mm o/a



DESIGNER HANDLES



Polo

code	mm crs	mm o/a	mm width	25mm pj
6333	128	158	19	
6334	160	192	21	Finishes:
6335	192	226	24	BN PC

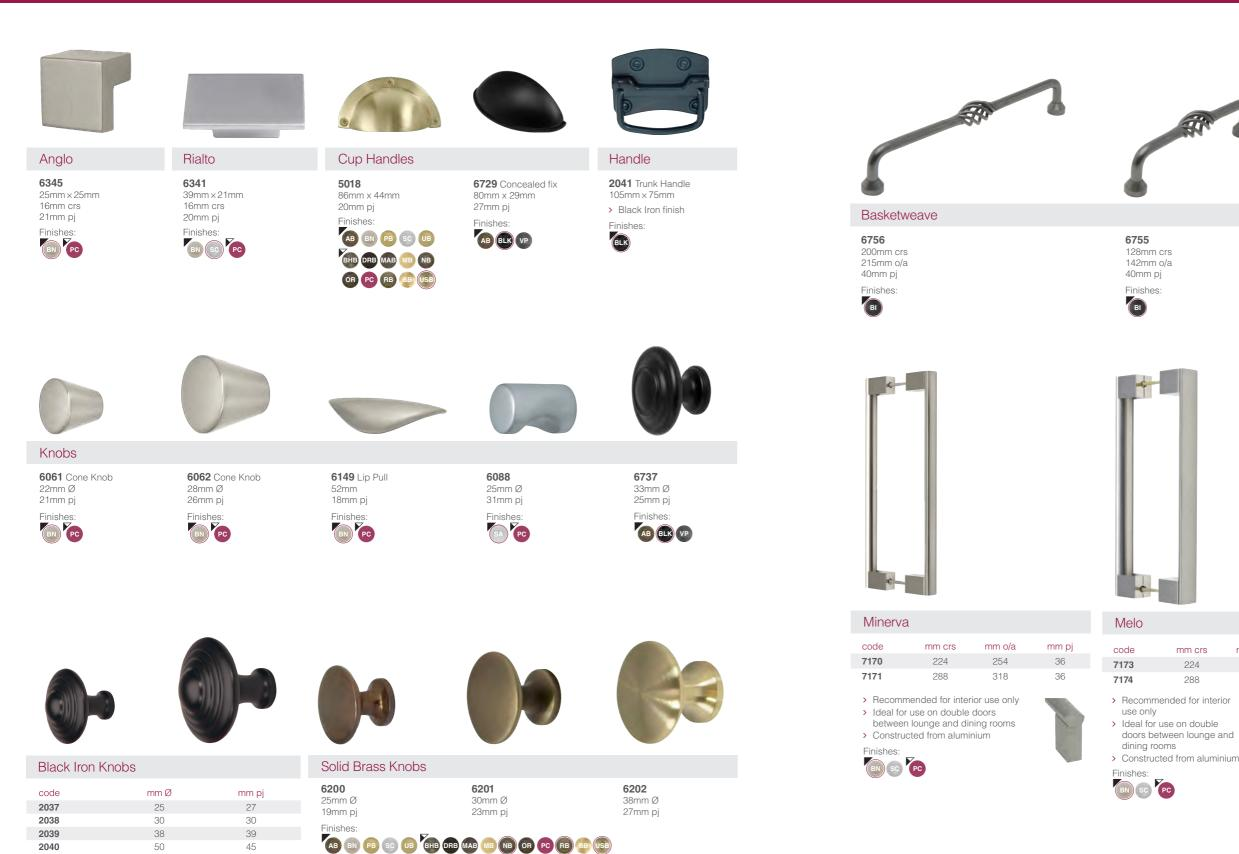


D-Handles

code	mm dimensions	34mm pj
6006	96 × 10	Finishes:
6019	160 × 10	SC PC
6010	192 x 10	

CABINET HANDLES

CABINET HANDLES & KNOBS



Finishes: BLK

CABINET HANDLES & KNOBS





6781 90mm×30mm Finishes:





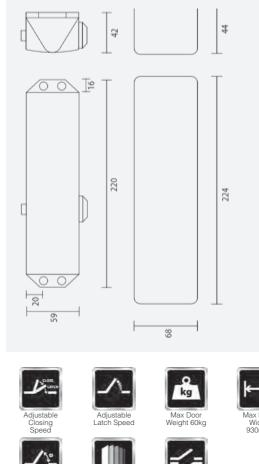
DOOR CLOSERS



303 2-4 strength, adjustable power by position

303-7-1 Hold Open Pull Side Screw Arm inc. Cover Available in SC & PC 303-7-0 Hold Open Pull Side Screw Arm exc. Cover Available in SC 303-3-1 Flat Bar Arm inc. Cover Available in BN, SC & PC 303-3-0 Flat Bar Arm exc. Cover Available in SC

303-3-1 shown in BN







526 Door Closer and Drop Plate Satin Chrome

DOOR CLOSERS

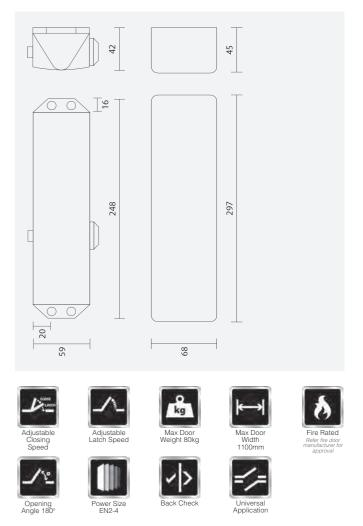
LIGHT TO MEDIUM DUTY



324 2-4 strength, adjustable power by spring

324-7-2 Hold Open Pull Side Screw Arm inc. Cover Available in SC & PC 324-7-0 Hold Open Pull Side Screw Arm exc. Cover Available in SC 324-3-2 Flat Bar Arm inc. Cover Available in BN, SC & PC 324-3-0 Flat Bar Arm exc. Cover Available in SC

324-3-2 shown SC



DOOR CLOSERS

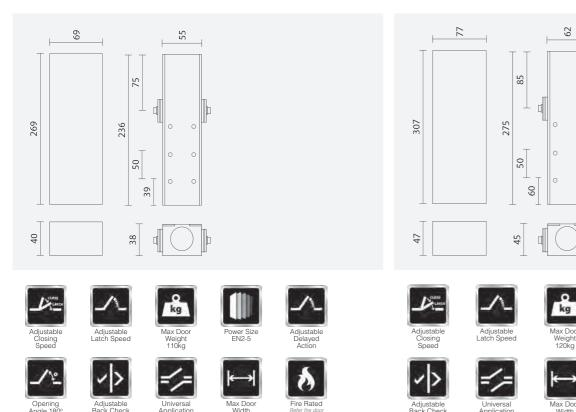
HEAVY DUTY



525 2-5 strength, adjustable power by spring

525-2-3 Screw Arm inc. Cover Available in SC & PC 525-2-0 Screw Arm exc. Cover Available in SC 525-8-3 Hold Open Pull Side Screw Arm inc. Cover Available in SC & PC **525-8-0** Hold Open Pull Side Screw Arm exc. Cover *Available in SC* 525-9-3 Hold Open Push Side Screw Arm inc. Cover Available in SC & PC 525-9-0 Hold Open Push Side Screw Arm exc. Cover Available in SC 525-3-3 Flat Bar Arm inc. Cover Available in BN, SC & PC 525-3-0 Flat Bar Arm exc. Cover Available in SC 525-5-3 Slide Arm inc. Cover Available in BN, SC & PC 525-5-0 Slide Arm exc. Cover Available in SC 525-6-3 Hold Open Slide Arm inc. Cover Available in BN, SC & PC 525-6-0 Hold Open Slide Arm exc. Cover Available in SC

525-3-3 shown in SC





526 2-6 strength, adjustable power by spring

526-2-4 Screw Arm inc. Cover Available in SC & PC 526-2-0 Screw Arm exc. Cover Available in SC 526-8-4 Hold Open Pull Side Screw Arm inc. Cover Available in SC & PC 526-8-0 Hold Open Pull Side Screw Arm exc. Cover Available in SC 526-9-4 Hold Open Push Side Screw Arm inc. Cover Available in SC & PC 526-9-0 Hold Open Push Side Screw Arm exc. Cover Available in SC 526-4-4 Flat Bar Arm inc. Cover Available in BN, SC & PC 526-4-0 Flat Bar Arm exc. Cover Available in SC 526-5-4 Slide Arm inc. Cover Available in BN, SC & PC 526-6-4 Hold Open Slide Arm inc. Cover Available in BN, SC & PC 526-6-0 Hold Open Slide Arm exc. Cover Available in SC

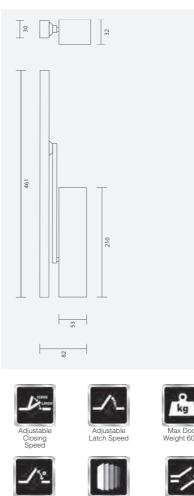
526-4-4 shown in SC



724 2-4 strength, adjustable power by spring

724-10-5 Slide Arm inc. Cover & Cushion Stop Available in BN, SC & PC 724-10-0 Slide Arm exc. Cover & Cushion Stop Available in SC 724-11-5 Hold Open Slide Arm inc. Cover Available in BN, SC & PC 724-11-0 Hold Open Slide Arm exc. Cover Available in SC

> Cam action closer for ease of opening 724-10-5 shown in SC





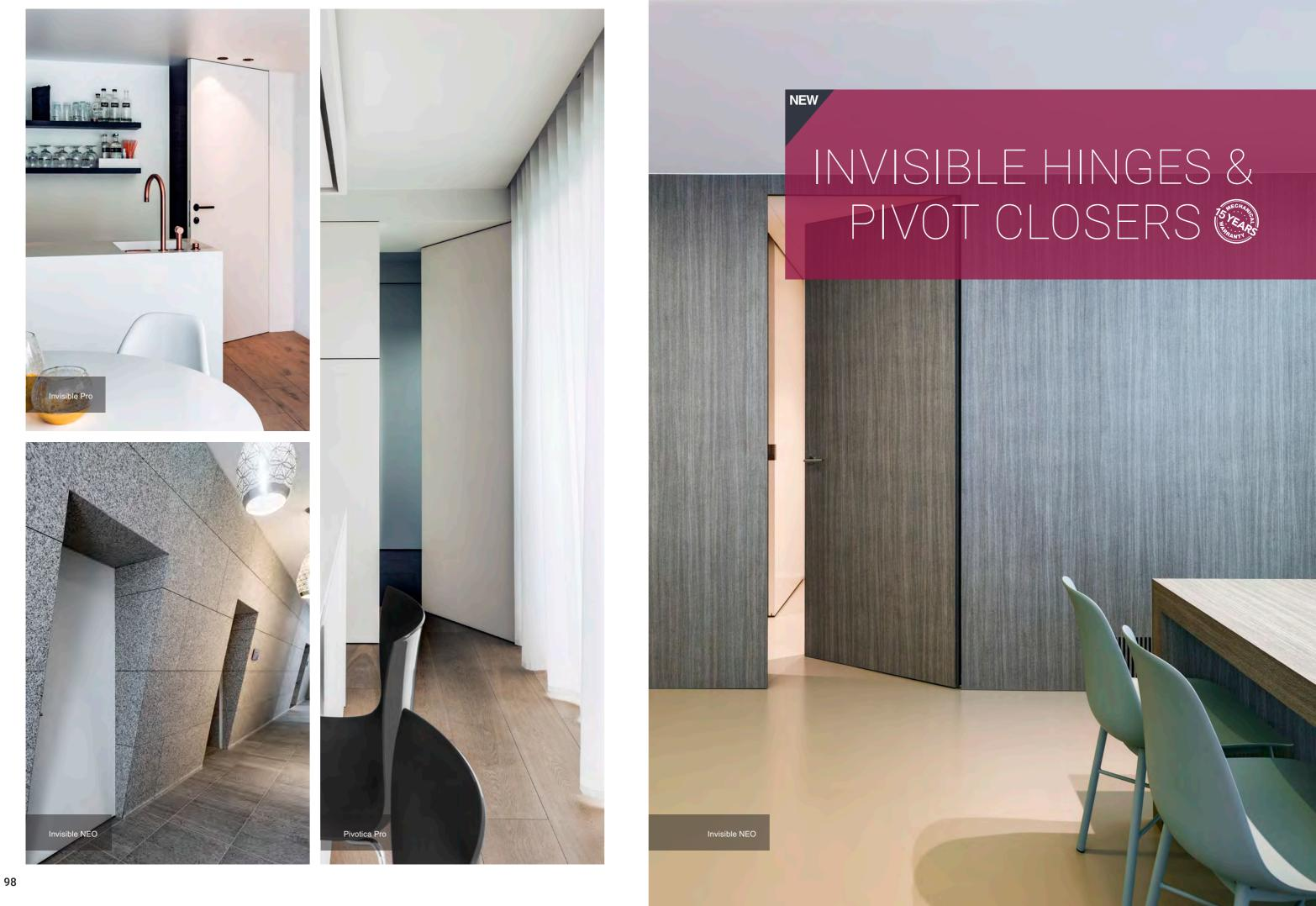
CAM ACTION & DROP PLATES



Drop Plates

901 To suit 525 Closer 902 To suit 526 Closer (pic)





DOOR CLOSERS

ARLU INVISIBLE HINGES

Taking minimalism and clean lines to a new level. The ARLU range of Invisible and Pivot Hinges offer new concealed opening and closing systems.

Pivot Hinges are mounted top and bottom to provide a swivel opening action on doors up to 150kg.

Invisible Hinges are completely unseen when the door is closed and an architecturally designed look when the door is open.

Invisible Hinges

- FEATURES AND BENEFITS
- > Universal: for left and right-opening doors
- > 180° opening angle
- > "Easy-hook": installation and adjustment by one person
- > Open and shutting movement cycle tests (min. 200,000)

Pivot Hinges

FEATURES AND BENEFITS

- > Easy installation
- > Opening angle in both directions up to 150° > Fixed settings at 90° in both directions
- > Free choice of rotating position (hinge point)
- > Child-friendly (easy to open)
- > Available for floor-to-ceiling-height doors

Invisible Hinges



Invisible PRO

- **9810** XS-4 Min Door Thickness 28mm Up to 50kg doors
- > Simplified adjustability (height and width)
- > Compact dimensions: only 23 mm built-in depth



> 3D adjustability (height, width, and depth) without taking the door off

Invisible NEO

Finishes

AB BLK

9811 Invisible NEO S-5 (pic) Min. Door Thickness 33mm Up to 80kg doors

9812 Invisible NEO M-6 Min. Door Thickness 36mm Up to 100kg doors

BLK SV



Weight table Invisible Pro XS-4 Invisible NEO S-5 Invisible NEO M-6 Hinge type 3 Number of hinges 2 3 2 3 2 730mm 50kg 65kg 75kg 95kg 95kg 115kg 110kg 830mm 45kg 60kg 70kg 90kg 90kg Max. door weight according to door width 65kg 930mm 40kg 55kg 85kg 85kg 105kg 1030mm 35kg 50kg 60kg 80kg 80kg 100kg

Technical features			
Hinge type	Invisible Pro XS-4	Invisible NEO S-5	Invisible NEO M-6
Door thickness	min. 28mm	min. 33mm	min. 36mm
Overall depth	23mm (frame) / 23mm (door)	26.5mm (frame) / 30mm (door)	30mm (frame) / 32mm (door)
Dimensions (L x W)	100mm x 20mm	120mm x 25mm	140mm x 28mm
Height adjustment	-2.5 / +2.5mm	-2.5 / +2.5mm	-3.0 / +3.0mm
Width adjustment	-2.0 / +2.0mm	-3.0 / +4.0mm	-3.0 / +4.0mm

Pivoting Hinges





ss






Pivotica Pro Built-In Floor Mount
9804 Built-in mounting part only Up to 100kg door
> Designed for use with Pivotica Pro
Finishes:



Technical features		
Hinge type	Pivotica	Pivotica Pro
Material	Aluminium and Stainless Steel	Aluminium and
Door thickness	min. 40mm	min. 40mm
Door weight	60kg	max. 150kg
Door width	1500mm	2000mm*
Door height	3000mm	3000mm
Height adjustment	n/a	-3 / +3mm (Ac
Width adjustment	n/a	-3 / +3mm (Ac
Alignment	n/a	-4 / +4° (Adjus
* = Central position of the hing	ge	

ARLU INVISIBLE HINGES & ACCESSORIES






Galaxy Phoenix - Entrance Set Matt Black

LOCKS, LATCHES & CYLINDERS



LOCKS, LATCHES & CYLINDERS

TUBULAR LATCHES



Mortice Latch

1112 57mm b/s 77mm × 39mm c/s





Night Latch

> Heavy duty with anti-thrust

1215 57mm b/s, 78mm c/s (PC & SS only)

> Use with Windsor Pull Handles or as a

1216 Round Lock Kit with Key/Turn & Escape

1217 Square Lock Kit with Key/Turn & Escape



1358 60mm b/s 1359 70mm b/s > Recommended for Astron, Futura and Galaxy



1213 45mm b/s, 67mm c/s (pic)

AB 6HB ORB MAB (113 NB OR PC RB 53 (58



Strike & Dust Box

1151 69x45mm > Striker for 1131, 1101, 1357, 1358, 1360







Privacy Bolts 1203 Tubular, 70mm b/s 6mm drive Finishes: AB PB SS UB

BLK BHB ORB MAB (MB) NB

OR PC RB 68 USB

1120 Tubular, 60mm b/s 5mm drive Finishes:





Privacy Bolt

57mm b/s

78mm c/s

5mm drive

45mm b/s

65mm c/s

5mm drive



1110 Bathroom Lock/Latch (pic)

1136 Bathroom Lock/Latch



Slimline Safety Latch

1267 Slimline Safety Latch 1268 Slimline Safety Latch-lockable 47mm c/s 60mm × 30mm plates

Finishes: BN SC PC



> Dust box available on request



Deadbolts

Finishes:

1130 45mm b/s, 66mm c/s

1135 57mm b/s, 78mm c/s

> Use with Euro Profile Cylinder and Escutcheons



9011 Key/Key Suitable for door thicknesses 34mm – 46mm

> Sold as complete units only > C4 key profile > Adjustable bolt for 60mm or 70mm backset



PRIVACY BOLTS, ROLLER CATCH & DEADBOLTS



1173 Heavy Duty Tubular, 57mm b/s 1243 Heavy Duty Tubular, 83mm b/s > Thru-fix > 25mm Ø Mortice, 5mm drive





1111 Mortice Bolt, 57mm b/s 5mm drive







Roller Catch

1195 Heavy Duty Mortice Roller Catch 67mm x 62mm c/s > Adjustable roller





> Supplied with 3 keys > 65mm Ø casing

9012 Key/Turn Suitable for door thicknesses 34mm – 50mm

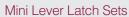
- > Concealed fix to exterior



LOCKS, LATCHES & CYLINDERS

MINI LEVER & DOUBLE TURN SETS, LEVER LOCKS & ROLLER LOCKS





9095 60mm b/s 54mm Ø roses

- > Heavy duty latch
- > Thru-fixing
- > Ideal for use on entry doors with electronic > Ideal for use on entry doors with electronic or standard Deadbolts and Pull Handles







9096 60mm b/s

54mm square roses

> Heavy duty latch

> Thru-fixing



Three Lever Locks

- 1107 45mm b/s, 65mm c/s 1108 57mm b/s, 78mm c/s > Economy with medium security
- > 100 key differs > Includes two keys



1117 Three Lever Key Blank (pic) 1117L Three Lever Key Blank 1-50 1117R Three Lever Key Blank 51-99 1117EL Three Lever Key Blank 1117ER Three Lever Key Blank

> Key blanks for added convenience of extra keys







Roller Locks

1140 Heavy Duty 57mm b/s, 76mm c/s 1149 Lock Kit Round Key/Key > Adjustable roller





1157 Lock Kit Round Key/Turn > Features forend roller adjustment





Double Turn Latch Sets

8120 45mm b/s 8121 57mm b/s 54mm Ø roses 8mm spindle



8123 45mm b/s





1118 Five Lever Key Blank

1179 Euro Lockcase

50mm b/s

Finishes



Five Lever Locks

- 1103 45mm b/s, 66mm c/s
- 1104 57mm b/s, 78mm c/s > Rugged construction
- > Anti-saw rollers for high security
- > Includes two kevs
- > Available keyed alike





Sliding Door Locks

1279 Heavy Duty Euro Lock 57mm b/s 78mm c/s Finishes:









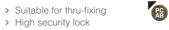




Euro 48 Profile Locks

1114 45mm b/s, 66mm c/s 1115 57mm b/s, 78mm c/s **1169** Lock Kit (Rebated) 1114+1105+1148





> Easi-T quick reversal system for latch

Finishes: AB BLK BN PB PVD SS UB RB

1351 Rebate lock combo 45mm b/s Finishes: PC PVD SS PC

1350 45mm b/s, 66mm c/s

1352 57mm b/s, 78mm c/s






AB BLK BN GN PB SC UB

THE ORB MAB (11B) NB OR PC RB 58 USB









EURO PROFILE LOCKS & CYLINDERS





Euro 85 Profile Locks

1226 30mm b/s, 47mm c/s (Not available in PB) 1227 35mm b/s, 52mm c/s > Latch retracts with cylinder



- 1142 45mm b/s, 71mm c/s (Not available in GN)
- 1143 60mm b/s. 86mm c/s
- 1143ST 10mm short throw
- > Suitable for thru-fixing
- > Features two stage bolt throw > 1142 and 1143 have a 20mm throw



- 1402 45mm b/s, 71mm c/s 1403 60mm b/s, 86mm c/s
- > 1402 and 1403 have a 20mm throw



KEYLESS ENTRY

0

Touchpad Electronic Deadbolt Lock Brushed Nickel Mini Lever Latch Set Brushed Nickel







Touchpad Electronic Deadbolt Lock

1390 Exterior: 133mm x 67mm x 23mm Interior: 189mm x 73mm x 28mm Finishes:

BLK



Touchpad Electronic Deadbolt Lock 1391 Exterior: 170mm x 68mm x 20mm

Interior: 203mm x 78mm x 33mm

Finishes:

KEYLESS ENTRY

BLUETOOTH DEADBOLT LOCK

Daily Convenience

- Bluetooth unlocking capability using a free to download app on your mobile phone
- > Touch to activate, touch to lock, back-up mechanical keyway
- > To unlock use your own mobile phone, code or key
- > Stores up to 30 user codes
- Can be used in conjunction with lever handles, pull handles or gripsets
- > C4 profile for easy rekeying to the rest of your house
- > Low battery alert

Easy Installation & Programming

- > Minimal tool required for installation
- Graphic step-by-step installation and programming instructions included
- How-to-video for installation and programming available on Windsor website
- > Easily retro-fits over standard deadbolt of 54mm hole

Uncompromised Security

- > Anti-tamper function prompts a random code to be entered before your programmed code ensuring fingerprints cannot be easily identified on the touchpad
- > Touch screen is temporarily disabled after four consecutive incorrect entries
- Temporary user code function set a code that gets disabled after only one use
- > High security deadbolt with anti-saw protection

Product Specifications

User Codes: Stores up to 30 codes Programming Code: 4–10 digits Keys Included: 2 Finishes: Brushed Nickel or Matt Black Door Bore Hole: 54mm Door Thickness: 35mm – 51mm Adjustable Backset: 60mm – 70mm Touch Screen Back-light Colour: Blue Power: DC6V (four AA 1.5V alkaline batteries) Operation Temperature: 0°C – 70°C (battery excluded) Humidity: 30% – 90% (battery excluded) International Protection: IP54







key

bluetooth

code

Refer to page 112 for Rebate Kits





STOCKED FINISHES CARE & MAINTENANCE

Stocked Finishes

Stainless Steel

To aid the longevity and appearance of quality Windsor stainless steel products, we suggest cleaning the surface of your hardware periodically with a warm soapy lightly dampened cloth to remove any build-up of dust and grime that may cause corrosion and affect the integrity of the finish. Then simply dry thoroughly with a clean, soft cloth. Minimum of monthly cleaning of door handles is recommended for both finish preservation and general hygiene.

Atmospheric conditions, salt deposits, acids, caustic agents, cement or dust on construction sites all have the potential to cause discolouration to the surface.

If tea staining does occur, to restore your stainless steel product to its original condition, apply a small amount of stainless steel polish onto the cloth and rub the surface along the grain (we recommend 'Blue Magic' - available from Windsor). Rub the affected areas until they are clean and the rust is removed, then wipe off the polish with a with a clean cloth.

Please avoid using a course material to re-brush the finish as this can create inconsistent lines on the product and affect the overall look.

All other stocked finishes

To protect your handles we suggest cleaning the surface of your hardware periodically with a warm soapy lightly dampened cloth to remove any build-up of dust and grime that may cause corrosion and affect the integrity of the finish. Then simply dry thoroughly with a clean, soft cloth. Minimum of monthly cleaning of door handles is recommended for both finish preservation and general hygiene.

If needed, a high-grade chrome polish may be used according to directions to clean and restore the original shine to the chrome finish (Chrome Plated only).

Atmospheric conditions, salt deposits, acids, caustic agents, cement or dust on construction sites all have the potential to cause discolouration to the surface.

Please avoid using any metal polishes, abrasive cleaners, scorers or rough cloths that may damage or scratch the hardware and do not spray or immerse the hardware in liquid to clean.



Brushed Nickel

Nickel electroplating is made up of several layers of colour then brushed and finished with a gloss clearcoat to protect the finish. Applied to brass, stainless steel, zinc allov and aluminium dependent on the item



This electroplate finish has a high sheen mirror appearance. Chrome is often used in bathrooms or externally as it is often viewed as more corrosion resistant than others.

Graphite Nickel

Graphite Nickel resembles tones similar to 'gunmetal' and offers a softer look than black whilst still adding texture and depth to a home.

Matt Black



Matt Black is a bold finish and resembles a deep midnight tone. The finish is applied with electroplating, with some items powdercoated to achieve matching finishes across the range.

Matt Chrome

A softer sheen than Satin Chrome or Chrome Plated, Matt Chrome is an electroplated flat silver finish that offers a resemblance of Anodised Aluminium and is exclusive to the Galaxy range.



Matt Satin Brass

An elegant brushed brass finish that emits a luminous glow through the added matt lacquer.



Polished Brass

A timeless classic, this mirror finish coordinates well with many other fixtures in the home and can appear traditional or modern depending on the lever style it is applied to.

Satin Anodised

A matt silver finish where a plating process that is typically applied to an aluminium material, is immersed in an electrolyte medium and a charge is applied to it so the finish will adhere to the material

Satin Chrome

Satin chrome is derived from a heavy chrome electroplate that is brushed back to achieve a consistent and seamless matt finish.

Stainless Steel



Stainless steel is a raw material finish, hard wearing and tends to be more resistant to scratching and marking than other finishes. The Windsor stainless steel colour is a consistent



Stainless Steel Cleaning Kit

5095 Includes:

> Care and maintenance Cleaning cloth

instructions

> Metal polish cream



50gms





Blue Magic Stainless Polish

5094 100gms





1276 > Medium strength > Suitable for approx.

20 arubscrews

Special Finishes

This range of handles is constructed from superior solid brass. Forged in Italy they arrive here at Windsor in their raw state to be processed and hand-finished by our in-house team of craftspeople. To create the different finishes, we use a variety of metal treatments, then the finish is relieved-back by hand, creating a series of natural patina finishes. Some finishes are left in their natural state to age over time, this is our living finish range, others are coated with a resin lacquer to protect the colour and provide either a high gloss or matt finish, these are our lacquered finishes. It is recommended that all painting or staining of the doors is completed prior to installation of the door handles.

Living Finishes

The living finishes will naturally patina over time with general use. As with all living and aging finishes, it is recommended to clean the surface periodically with a damp soapy cloth to remove any build up of dust and grime that may cause corrosion and affect the integrity of the finish

Matt Brass and Uplacquered Brass finishes can be further protected by using the Windsor wax polish occasionally, rubbing this lightly over the surface will provide a layer of protection for extended finish longevity.



Antique Bronze

A traditional bronze finish with shades of rich chocolate and protected with a gloss lacquer. Often used in heritage homes as complements natural wooden doors and windows.



Brushed Bronze

Visible brush strokes add texture and bring through different brass undertones coated in a gloss lacquer to add shine and protection.

Dark Roman Brass

A smoky charcoal finish that after bronzing is rubbed back by hand to achieve lighter caramel edges that radiate through like twilight adding depth to your colour palette.

Matt Antique Bronze

An earthy bronzed finish depicting the tones of a New Zealand forest floor and coated in a matt lacquer



Matt Brass

This finish softens any lever with its even monotone appearance, smoothly coating the handle and locked in by wax.



Natural Bronze

Warm autumn hues that bring through texture similar to stone. This unlacquered finish is left to patina naturally over time.

Oil Rubbed Bronze

This finish offers bronze tones varving from a dark truffle through to champagne by hand rubbing the hardware with oil to achieve the natural patina appearance.





SPECIAL FINISHES CARE & MAINTENANCE

Oil Rubbed Bronze and Roman Brass (including DRB) can both be preserved by gently applying a thin oil layer to the surface from time to time. Wipe a thin laver of olive oil (or similar) over the handle then with a clean cloth wipe again to remove any excess on the surface.

Lacquered Finishes

The finishes with a lacquer are recommended to be kept free of dust and grime to prevent any chance of these particles affecting the integrity of the lacquer and potentially causing breakdown or discolouration. We suggest these are wiped and cleaned periodically using a mild window cleaner and damp cloth. Gloss Lacquered finishes may get some light surface scratches appearing with normal wear and tear, for this we recommend using the Windsor wax polish occasionally, rubbing this lightly over the affected area to will provide a layer of protection for extended finish longevity.



Polished Brass

A timeless classic, this mirror finish coordinates well with many other fixtures in the home and can appear traditional or modern depending on the lever style it is applied to.



Roman Brass

A medium toned bronze finish that depicts shadows of dusk. It is rubbed back by hand and left to patina naturally over time.



Rumbled Brass

A traditional bronze finish with shades of rich chocolate and protected with a gloss lacquer. Often used in heritage homes as complements natural wooden doors and windows.



Satin Brass

An elegant brushed brass finish that emits a luminous glow through the added gloss lacquer.



Unlacquered Brass

A luxurious golden colour with the same distinctive honey look as Polished Brass but non-lacquered. This is brass in its raw and natural form



Unlacquered Satin Brass

This brushed brass finish is more subtle than its lacquered counterpart and offers a soft lustrous sheen that will age naturally.

Powdercoat

These products can be powdercoated in any color from the Dulux range

TECHNICAL

REBATE KITS, EXTENDED STRIKES & PACKERS





Lock/Latch 1100 1101

1103/1104 1106

1107/1108

1110 1111

1112

1120

1130

1131

1135

1136

1142

1143 1156

1213

1215

1242

1243

1319

1350

1352

1357

1360

9046

9047

1390/1391

1402/1403

9011/9012

1226/1227

1248/1249

1250/1251 1258/1259 1267/1268 1279

1139/1140

1114/1115

Roller Lock Rebate Kit

1181 LH or RH (LH pic)

- To suit: 1156, 1149, 1150, 1157
- > Full wrap around style
- > Suits doors 40mm 50mm thick
- > Stainless Steel construction





Extended Tongue Rebate Kit

1277

- Suitable for rebated doors 44mm 56mm in thickness
 Especially suited for use with double glazed doors,
- where standard 1105 is not wide enough

Finishes: (SS) (PB) (UB) (AB) 6HB 0RB (MAB) (MB) (NB) (OR) (PC) (RB) (SB) (USB)



Extended Tongue Rebate Kit

1316 LH or RH (LH pic)

- > Suits doors 45mm 55mm thick
- Especially suited for use with double glazed doors, where the standard 1146 rebate kit is not wide enough
- > To be used with 85mm centres Euro Locks

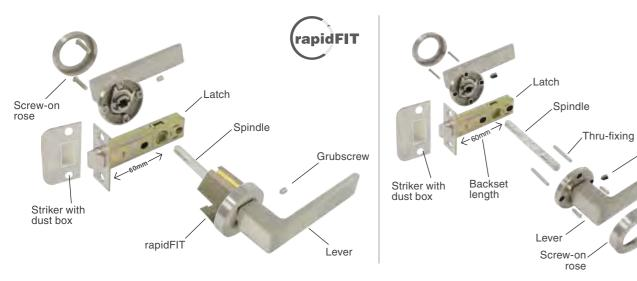


REBATE KITS, EXTENDED STRIKES & PACKERS

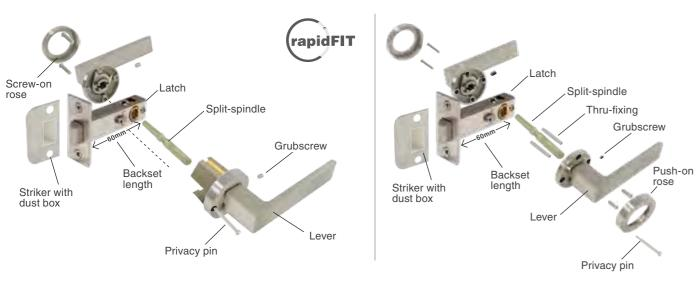
Rebate Kit	Extended Strike	Packer 8mm	Packer 10mm
1102	1163	1210	1211
1102A	1163		
1105	1164	1159	1155
1102	1163	1210	1211
1109	1165		
1109	1165		
1113			
1113	1163		
1105	1164	1159	1155
1240			
1132			
1102A	1163		
1132			
1109	1165		
1144	1162	1158	1154
1146	1187 LH or RH	1186	1185
1146	1187/1234 LH or RH	1186	1185
1181 LH or RH	1162	1161	1160
1174	1163	1210	1211
1174			
1105	1164	1159	1155
1146	1187/1234 LH or RH	1186	1185
1196	1209	1210	1211
1240			
1174	1163	1210	1211
1218 LH or RH	1230	1228	1229
1146	1187/1234 LH or RH	1186	1185
1174	1163	1210	1211
1174			
1146	1187/1234 LH or RH	1186	1185
1146	1187/1234 LH or RH	1186	1185
1146	1187/1234 LH or RH	1186	1185
1146	1187/1234 LH or RH	1186	1185
1280			
1240			
1354	1164		
1354	1164		
1102A	1163	1210	1211
1102A	1163	1210	1211
1240		-	
1404	1187 LH or RH	1186	1185
1240			
1240/1102A			
1240/1102A			

EXPLODED VIEWS

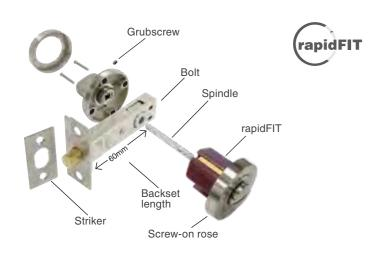
Passage Sets




Integrated Privacy Sets



Auxiliary Privacy Bolts




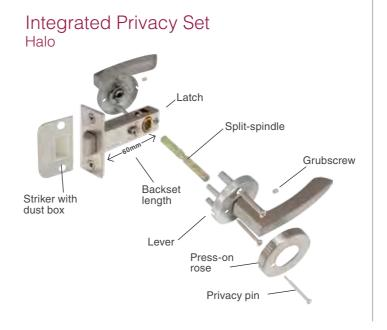


EXPLODED VIEWS & GLOSSARY

Passage Set Halo

Grubscrew







Glossary

Backset

Distance from front edge of the door to the centre of the handle spindle hole.

Cylinder

A key barrel that is inserted through a mortice lock to drive the locking function. These can be keyed alike to have the same key throughout the house.

Desprung

Refers to a lock body or handle that has had the springing tension reduced or removed.

Dummy Mount

Small plate with a fixed spindle mounted to it to be used under a dummy handle to prevent it operating on the door.

Escutcheons

The housing or decorative plates that are mounted to a door around a cylinder or keyhole to cover up holes made in a door.

Grubscrew

Screw that tightens the handle to the spindle.

Lever

Refers to the handle part that you grip with your hand.

Mortice Lock

The lock body that is inserted into the door, includes both the locking and latching functions in one

Handing for Single/Dummy Handles



$\mathcal{R}(R(R))$
$\langle \bigcirc \rangle$
\smile
Right Hand
1

Rebate Kit

A packer and striker system used between double doors at the point where the latch connects.

Rose

Refers to the backplate part the handle mounts to. This encases the springs and point where the screws fix through.

Auxiliary Privacy Bolt

Refers to the privacy style where there is a separate turn and release set mounted above or below the handles on the door.

Spindle

The shaft that connects to each other through the door between the handles and drives the latch/lock mechanism.

Striker

Plate mounted in the door jamb that the door latch closes against.

Thru-fixing

Screw fixing that bolt through the door binding the two handles together.

Tubular Latch

Refers to a tubular mechanism that is inserted in the door. This is the part that the handles operate to open and close the door.

TYPICAL HARDWARE APPLICATIONS



Entrance

0

Double Turn Entrance Set
 Pull Handles

Door Furniture

- Passage Set
- Entrance/Locking Set
- Privacy Set
- O Dummy Handles
- Integrated Privacy

Sliding Door Hardware

- Cavity Suite Passage
- Cavity Suite Privacy
- Flush Pulls



- Skirting Mount Doorstop
- Floor Mount Doorstop
- Overhead Doorstop
- Pedestal Post

Accessories

Door Closer

- Cabinet Handles
- ♦ Magnets
- Stair Rail Brackets

Recommended hinges - see page 68

PRODUCT CODE INDEX

Code	Page	Code	Page	Code	Page	Code	Page	Code	Page	Code	Page	Code	Page	Code	Page	Code	Page
303 324	95 95	1221 1222	6 107	5003 5004	34 34	5260 5261	81 81	6335 6336	91 91	7101 7102	6 6	7316 7317	47 47	8190 8191	12 12	8410 8411	31 26
525	96	1223	107	5005	34	5262	68	6337	91	7103	10	7318	47	8192	12	8412	26
526	96	1224	107	5006	34	5263	69	6338	91	7104	10	7319	47	8193	12	8413	26
724 901	97 97	1225 1226	107 107	5007 5015	34 70	5264 5265	68 68	6339 6340	91 91	7105 7106	42 42	7320 7321	47 47	8194 8195	22 23	8415 8420	26 31
902	97	1227	107	5016	70	5267	81	6341	93	7107	42	7322	47	8196	22	8421	29
1100	104	1228	113	5018	92	5269	86	6345	93	7108	42	7330	47	8197	23	8422	29
1101 1102	104 112	1229 1230	113 113	5025 5026	86 86	5270 5271	71 71	6357 6358	91 91	7109 7110	42 42	7331 7332	47 47	8201 8202	19 19	8423 8425	29 29
1102A	112	1230	7	5028	71	5272	71	6382	91	7112	42	7333	47	8205	19	8431	28
1103	106	1232	7	5038	72	5273	71	6413	90	7113	42	7334	47	8206	19	8432	28
1104 1105	106 112	1234 1238	112 9	5040 5051	80 73	5274 5275	68 73	6414 6415	90 90	7114 7115	42 42	7335 7336	47 47	8207 8209	19 19	8433 8435	28 28
1106	104	1239	10	5053	86	5276	73	6426	90	7116	42	7337	47	8211	20	8441	30
1107	106	1240	113	5057	73	5277	69	6427	90	7117	42	7338	46	8212	20	8442	30
1108 1109	106 112	1242 1243	104 105	5059 5060	72 86	5278 5297	68 86	6428 6429	90 90	7119 7120	8	7339 7341	46 46	8215 8216	20 20	8443 8445	30 30
1110	105	1246	107	5062	68	5298	68	6430	90	7121	8	7342	46	8217	20	9005	61
1111	105	1247	107	5063	69	5299	68	6431	90	7122	8	7343	46	8219	20	9006	61
1112	104	1248 1249	15 15	5069 5070	34 34	5304 5305	80 80	6434 6435	90 90	7123 7124	8	7344 7345	46 46	8221 8222	18 18	9007 9008	61 61
1113 1114	113 107	1249	15	5070	34	5306	80	6436	90	7124	9	7345	40	8225	18	9008	61
1115	107	1251	15	5072	34	5307	68	6437	90	7129	9	7347	46	8226	18	9010	61
1117	106	1258	14	5086	84	5308	71	6438	90	7130	9	7348	46	8227	18	9011	105
1118 1119	106 70	1259 1262	14 70	5090 5092	68 87	5309 5315	81 68	6439 6484	90 90	7131 7134	9 10	7349 7350	46 46	8229 8230	18 23	9012 9013	105 61
1120	105	1265	70	5093	110	5316	69	6485	90	7142	8	7351	43	8231	21	9014	61
1121	107	1267	105	5094	110	5317	80	6487	90	7143	8	7352	43	8232	21	9015	61
1122 1130	107 105	1268 1269	105 81	5095 5127	110 34	5318 5319	80 80	6489 6490	90 90	7144 7145	8 8	7353 7354	43 42	8233 8234	21 21	9016 9017	61 61
1131	103	1270	81	5128	34	5320	81	6491	90	7145	8	7355	42	8236	21	9018	54
1132	113	1271	81	5129	34	5321	81	6492	90	7147	8	7356	42	8237	21	9019	54
1133 1134	107 107	1273 1276	10 110	5130 5133	34 69	5322 5323	81 85	6493 6494	90 90	7148 7149	42 42	7361 7362	43 43	8239 8240	21 22	9020 9021	54 54
1135	105	1277	113	5135	73	5324	85	6495	90	7150	42	7363	43	8241	22	9022	54
1136	105	1278	70	5136	85	5325	69	6496	90	7151	42	7364	42	8243	22	9023	54
1137 1139	70 106	1279 1280	106 113	5137 5138	34 35	5326 5327	79 79	6729 6737	92 92	7152 7153	42 42	7365 7366	42 42	8244 8245	22 22	9024 9025	54 54
1140	106	1287	10	5139	35	5328	79	6749	90	7154	10	8003	73	8246	22	9026	55
1141	70	1301	112	5140	87	5329	79	6750	90	7159	8	8041	78	8247	22	9027	55
1142 1143	107 107	1316 1326	113 6	5142 5143	73 73	5330 5331	79 79	6751 6755	90 93	7160 7161	8 8	8042 8048	78 34	8248 8249	22 22	9028 9029	55 55
1144	113	1350	107	5144	73	5332	79	6756	93	7162	8	8049	34	8250	22	9030	54
1146	112	1351	107	5149	34	5333	79	6781	93	7163	8	8055	78	8251	22	9031	54
1147 1148	107 107	1352 1357	107 104	5153 5154	87 80	5335 5336	79 79	7005 7006	35 35	7164 7165	8 11	8079 8087	80 77	8252 8253	22 22	9032 9033	54 54
1149	106	1358	104	5155	80	5339	79	7007	35	7166	11	8088	80	8254	22	9034	77
1150	106	1360	104	5157	35	5340	79	7008	35	7167	11	8090	39	8255	22	9035	73
1151 1152	104 70	1364 1365	15 15	5158 5166	35 87	5341 5342	68 68	7010 7011	35 35	7168 7170	11 93	8091 8099	38 38	8256 8257	23 23	9036 9037	55 55
1154	113	1366	6	5167	87	5343	85	7012	35	7171	93	8100	38	8259	23	9038	55
1155	113	1367	6	5170	87	5344	85	7013	35	7173	93	8101	38	8260	23	9039	55
1156 1157	106 106	1368 1369	10 9	5171 5177	87 80	5346 5352	72 87	7015 7019	43 43	7174 7181	93 9	8102 8103	38 39	8261 8262	23 23	9040 9041	55 55
1158	113	1370	7	5179	34	5353	87	7020	73	7182	9	8104	76	8263	23	9042	55
1159	113	1371	7	5184	84	5354	84	7025	7	7183	9	8105	80	8264	23	9043	55
1160 1161	113 113	1373 1374	6 6	5185 5186	84 68	5355 5356	85 85	7026 7027	7	7184 7185	11 11	8106 8107	81 80	8265 8266	23 23	9044 9045	77 73
1162	112	1390	109	5187	85	5357	69	7028	8	7187	6	8109	38	8267	23	9046	11
1163	112	1391	109	5190	87	5360	86	7032	77	7188	6	8110	38	8268	23	9047	11
1164 1165	112 112	1402 1403	107 107	5191 5192	87 78	5361 5362	86 86	7033 7034	43 43	7189 7190	6 6	8113 8114	76 38	8269 8270	23 23	9051 9052	54 54
1167	70	1400	112	5194	86	5363	80	7035	43	7191	43	8115	38	8271	19	9053	55
1169	107	1448	70	5195	85	5364	80	7036	43	7192	43	8118	76	8272	19	9054	54
1170 1171	107 70	1463 1464	70 70	5196 5197	86 87	5378 5382	72 69	7037 7038	43 43	7195 7196	43 42	8120 8121	106 106	8273 8274	19 19	9055 9056	55 55
1172	104	2017	86	5198	77	5384	84	7045	43	7197	42	8123	106	8275	18	9062	70
1173	105	2025	11	5205	84	5385	84	7046	43	7198	42	8124	106	8276	18	9072	76
1174 1178	113 107	2037 2038	92 92	5207 5208	72 72	5386 5900	85 70	7054 7055	7 7	7201 7202	50 50	8126 8128	39 38	8277 8288	18 18	9073 9075	76 70
1179	106	2039	92	5209	72	5901	70	7057	43	7202	50	8129	38	8289	21	9076	76
1180	70	2040	92	5210	72	5902	70	7058	43	7204	50	8130	38	8290	21	9077	76
1181 1182	113 14	2041 3002	92 34	5211 5212	72 72	5903 5904	70 70	7059 7060	43 43	7205 7211	50 50	8131 8132	39 38	8291 8292	21 21	9095 9096	106 106
1183	14	3002	34	5212	72	6006	91	7060	43	7212	50	8133	38	8293	21	9098	58
1184	14	3004	34	5214	72	6010	91	7062	35	7213	50	8134	38	8294	21	9202	58
1185 1186	113 113	3006 3007	34 34	5215 5224	72 72	6019 6061	91 93	7064 7065	8 8	7214 7215	50 50	8135 8136	39 38	8295 8296	21 21	9205 9211	58 58
1187	112	3007	34	5224	71	6062	93	7065	7	7213	50	8137	38	8297	20	9211	58
1188	81	3009	34	5226	71	6068	90	7067	76	7222	50	8138	38	8298	20	9215	58
1189 1191	81 70	3010 3011	34 34	5228 5229	80 68	6069 6077	90 91	7071 7072	78 77	7223 7224	50 50	8141 8142	80 38	8299 8300	20 20	9221 9222	58 58
1191	105	3013	34	5229	68	6088	91	7072	77	7224	50	8142	38	8300	13	9222	58
1196	113	3014	34	5235	71	6106	91	7080	43	7231	50	8144	38	8332	13	9800	101
1199	107	3015	34	5236	86	6107	91	7081	43	7232	50	8145	39 72	8336	13	9801	101
1200 1203	107 105	3016 3017	34 34	5240 5241	68 80	6108 6149	91 93	7085 7092	43 7	7233 7234	50 50	8146 8147	73 76	8337 8341	13 13	9803 9804	101 101
1209	112	3018	34	5242	80	6200	93	7093	7	7235	50	8167	22	8342	13	9805	101
1210	113	3019	34	5243	72	6201	93	7094	7	7238	6	8168	22	8400	31	9807	101
1011	113	3020	34 86	5249 5250	68 86	6202 6314	93 90	7095 7096	7 7	7239 7240	6 6	8169 8170	22 23	8401 8402	27 27	9810 9811	100 100
1211 1213	104	3024															
1213 1215	104	3034	72	5256	68	6315	90	7097	7	7241	6	8171	23	8403	27	9812	100
1213								7097 7098 7099	7 6 6	7241 7313 7314	6 47 47	8171 8172 8188	23 23 78	8403 8405 8408			



New Zealand

- sales@windsorhardware.co.nz windsorhardware.co.nz

Australia

- **ABN** 12 430 739 940
- w

Printed using environmentally friendly inks and paper from sustainably managed forests.

Products and specifications are subject to change without notice.



windsorhardware.co.nz