

INDEX CUSHIONS 04 Sabi 80 Qualia 12 Indra 16 European Linen Franco | Lorenzo Dante | Luca | Como 26 Alberto Boucle 29 Ava Printed Velvet **THROWS** 30 Nevis 32 Sonoma 35 Solano 36 Franco BEDDING 38 Ravello RUGS Glebe 44 Matisse | Tivoli 45 46 Katari | Granito 47 Almonte 48 Travertine 49 Logan | Dolomite Matterhorn | Emerson 50 Gippsland 51 52 Andes | Mitre 53 Makalu 54 Zambesi 55 Greenwich 56 Syracuse | Umbra 57 Suffolk 58 Denali 59 Lisbon INDOOR/OUTDOOR

62

Andorra

Lola Paraiso | Lola Kuata



SABI

Inspired by a traditional Japanese
wabi-sabi aesthetic, Sabi pays
homage to the beauty in imperfection,
and reinterprets a country haven.
This paired back look brings calming
tones and soft, textual definition
that awakens the senses — both
visually and aesthetically. Balancing
serenity and luxury, placement
stripes and checks offer a modern
take on a traditional style, whilst
houndstooth bouclé adds depth and
sophistication.

The on-trend hues of green invite quietude and introspection while organic geometric shapes create structure with raw materials used to ground you.







NEWSTEAD CUSHION NATURAL

Chenille geometric on cotton blend 50cm x 50cm



FRANCO CUSHION SAGE

European linen placement stripe 50cm x 50cm



COMO CUSHION OLIVE

Panelled European linen 60cm x 60cm | 50cm x 50cm | 40cm x 60cm



DANTE CUSHION SPRUCE

European placement check 50cm x 50cm



DOMENICA CUSHION NATURAL

Chunky linen blend 50cm x 50cm



CHIBA CUSHION CORAL

Embroidered check on cotton 50cm x 50cm



GIOVANNI CUSHION OATMEAL

OATWEAL

Boucle houndstooth 50cm x 50cm



OTARU CUSHION CORAL

Embroidered floral on cotton 50cm x 50cm



COMO CUSHION CLAY

Panelled European linen 60cm x 60cm | 50cm x 50cm | 40cm x 60cm



QUALIA

Subtle in its grace, and grounding in the tonal earthy hues, Qualia creates a sophisticated modern twist on timeless neutrals. The rich hues of coal and clay evoke an urban haven that is centering yet transcendent in its simplicity. The natural materials and raw, handwoven, textual elements of Qualia, create a clean structured, trend focused aesthetic, with a space to release overthinking and move forward with purpose. Boucle accents create a strong statement, while lineal features and block colour create a moody yet soothing dependability.

QUALIA





MIDNIGHT

European linen placement check 50cm x 50cm



DOMENICA CUSHION
CLAY

Chunky linen blend 50cm x 50cm



SAWYER CUSHION TOBACCO

Geometric embroidery on cotton 50cm x 50cm



AVA CUSHION BURNISH

Printed texture velvet look 50cm x 50cm



VAUCLUSE CUSHION
MIDNIGHT

Reversible geometric pattern European linen 50cm x 50cm



FRANCO CUSHION
OLAY

European linen placement stripe 50cm x 50cm



GIOVANNI CUSHION MIDNIGHT

Boucle houndstooth 50cm x 50cm

QUALIA



QUINN CUSHION TOBACCO

Geometric embroidery on cotton 50cm x 50cm



COMO CUSHION SHADOW

Panelled European linen 60cm x 60cm | 50cm x 50cm | 40cm x 60cm



INDRA

Immerse yourself in the indulgence of the Indra collection. Calming hues of sapphire balance the senses whilst bringing a luxurious pop of colour that lifts the winter solstice. The consciously curated geometric accents, paired with soft touch natural fibres create a visual interest of a simplistic yet refined collection. Inspired by rumbling skies of an overcast day, and dark seas of a winter coastal escape, Indra offers a tranquil haven creating a sanctuary to sooth and relax.

INDRA





EDGECLIFF CUSHION DELFT

Reversible European linen with woven pattern 50cm x 50cm



PAMBULA CUSHION COBALT

Embroidery in cotton 50cm x 50cm



FRANCO CUSHION DENIM

European linen placement stripe 50cm x 50cm



DANTE CUSHION DENIM

European linen placement check 50cm x 50cm



DOMENICA CUSHION DENIM

Chunky linen blend 50cm x 50cm



CLIFTON CUSHION DENIM

Textured woven stripe 50cm x 50cm



ALBERTO CUSHION NOUGAT

Boucle with babylock seam detail 50cm x 50cm



COLLAROY CUSHION COBALT

Embroidery in cotton 50cm x 50cm



COMO CUSHION SMOKE

Panelled European linen 60cm x 60cm | 50cm x 50cm | 40cm x 60cm EUROPEAN LINEN

Using the highest-grade yarns sourced from France and Italy, our linen range is developed using precise specifications for weight and density, so the quality is soft and supple but also dense enough to be long-wearing. Stonewashed for a luxurious, soft vintage finish, this cushion will only get softer with time.

Thoughtful details within the range include the centre split panel with topstitch and concealed zipper, flanged edges, cut linen weaves, and stripes and checks, with colourways and sizes to suit all interiors.





FRANCO AND LORENZO

European Linen 50cm x 50cm



FRANCO CUSHION DENIM*

European linen placement stripe 50cm x 50cm



FRANCO CUSHION
CLAY*

European linen placement stripe 50cm x 50cm



FRANCO CUSHION SAGE*

European linen placement stripe 50cm x 50cm



FRANCO CUSHION AMBER

European linen placement stripe 50cm x 50cm



FRANCO CUSHION SHADOW

European linen placement stripe 50cm x 50cm



FRANCO CUSHION

LINEN

European linen placement stripe 50cm x 50cm



LORENZO CUSHION

SPICE

Cut weave linen cotton blend 50cm x 50cm

EUROPEAN LINEN



LORENZO CUSHION
OLIVE

Cut weave linen cotton blend 50cm x 50cm



LORENZO CUSHION

SHADOW

Cut weave linen cotton blend 50cm x 50cm

DANTE EUROPEAN PLACEMENT CHECK

100% Washed European Linen 50cm x 50cm



DANTE CUSHION SPRUCE* 50cm×50cm



DANTE CUSHION MIDNIGHT* 50cmx50cm



DENIM*
50cm×50cm



DANTE CUSHION TOBACCO 50cm x 50cm



DANTE CUSHION LINEN 50cm x 50cm



DANTE CUSHION LAUREL 50cm x 50cm



DANTE CUSHION
CORAL
50cm x 50cm



DANTE CUSHION CAPER 50cm×50cm



DANTE CUSHION TERRACOTTA 50cm x 50cm



VITO EUROPEAN LINEN STRIPE

100% Washed European Linen 50cm x 50cm with 4cm flange edge



VITO CUSHION
CORAL
50cm x 50cm



VITO CUSHION BLUSH 50cm x 50cm



VITO CUSHION LINEN 50cm x 50cm



VITO CUSHION LIMONCELLO 50cm x 50cm



VITO CUSHION SPICE 50cmx50cm



VITO CUSHION CLAY 50cm x 50cm



VITO CUSHION SKY 50cm x 50cm



VITO CUSHION
OLIVE
50cm×50cm



LAUREL 50cm x 50cm



VITO CUSHION SHADOW 50cmx50cm



VITO CUSHION
OCEAN
50cm x 50cm



COMO PANELLED EUROPEAN LINEN

100% Washed European Linen 40cm x 60cm | 50cm x 50cm | 60cm x 60cm

COMO PANELLED EUROPEAN LINEN

100% Washed European Linen 40cm x 60cm | 50cm x 50cm | 60cm x 60cm









SMOKE*







LAUREL

SNOW



CAPER

LINEN



CLAY



ALBERTO CUSHION

Boucle with babylock seam detail 80% Polyester / 10% Cotton / 10% Acrylic 50cm x 50cm



ALBERTO CUSHION
OLIVE
50cm x 50cm



ALBERTO CUSHION
COPPER
50cm x 50cm



ALBERTO CUSHION
IVORY
50cm x 50cm



ALBERTO CUSHION NOUGAT 50cm x 50cm



ALBERTO CUSHION
MIDNIGHT
50cm x 50cm



ONYX
50cm x 50cm





AVA PRINTED VELVET

Printed texture velvet look 100% Polyester 50cm x 50cm



WEAVE AVA PRINTED VELVET 29



NEVIS THROW

100% New Zealand Lambswool



NEVIS THROW SPICE 130cm x 200cm



NEVIS THROW CAMEL130cm x 200cm



NEVIS THROW CHARTREUSE 130cm x 200cm



NEVIS THROW FOREST 130cm x 200cm



NEVIS THROW UMBER 130cm x 200cm



NEVIS THROW SAFFRON 130cm x 200cm



NEVIS THROW JUNIPER 130cm x 200cm



NEVIS THROW NAVY130cm x 200cm



NEVIS THROW CHARCOAL 130cm x 200cm

31



NEVIS THROW

MINERAL

130cm x 200cm

NEVIS THROW

ROSE

130cm x 200cm

NEVIS THROW

RHUBARB

130cm x 200cm

NEVIS THROW TURQUOISE 130cm x 200cm

NEVIS THROW WEAVE

SONOMA THROW 100% Cotton Double edge knit



SONOMA THROW LAUREL 150cm x 240cm



SONOMA THROW KHAKI 150cm×240cm



SONOMA THROW ONYX 150cm x 240cm





SOLANO THROW 100% Cotton Reversible herringbone slub knit



SOLANO THROW ZEST 125cm×150cm



SOLANO THROW SPICE 125cm×150cm



SOLANO THROW
JUNGLE
125cm×150cm



SOLANO THROW ONYX 125cm x 150cm



SOLANO THROW
OCEAN
125cm×150cm



SOLANO THROW AMBER 125cm×150cm

WEAVE SOLANO THROW 3

FRANCO THROW Striped 100% Linen



FRANCO THROW
DENIM*
150cm x 240cm



FRANCO THROW CLAY* 150cm x 240cm



FRANCO THROW AMBER 150cm x 240cm



FRANCO THROW SHADOW 150cm×240cm



BED LINEN A luxurious linen offer that is superior in its softness and ideal for cultivating the perfect cocoon for

an uninterrupted night's sleep. Our Ravello Linen bedding range is crafted from the highest quality

French Flax Linen that is then prewashed and Aero finished for a unique and luxuriously soft, relaxed

feel.

The earthy, timeless palette is available in individual bedding components, encouraging a mix and match aesthetic for complete creativity. Nature-inspired and made for the contemporary world, this machine-washable, Oeko-Tex certified linen will only improve over time.



RAVELLO LINEN BEDDING

100% garment washed & aero finished French flax linen Available in Flat sheet | Fitted sheet | Quilt | Pillowcase

For size details see page 66



RAVELLO LINEN BEDDING
DENIM



RAVELLO LINEN BEDDING WHITE



RAVELLO LINEN BEDDING
BISCUIT



RAVELLO LINEN BEDDING SILVER



RAVELLO LINEN BEDDING CHARCOAL



RAVELLO LINEN BEDDING CAPER



RAVELLO LINEN BEDDING SHELL

WEAVE RAVELLO LINEN BEDDING

ARTISAN HANDWOVEN RUGS

Our rugs are hand woven in India using weaving skills and techniques that have been handed down through generations of artisan weaving families. They are beautiful in their individuality and durability.

As a proud member of the Care & Fair organisation, we work closely with our makers to create premium products, while contributing positively to their local community by promoting education and social responsibility in the rug weaving industry.








MATISSE RUG

Loom knotted textured plain 90% Viscose / 10% Wool

SUITABILITY

Low Traffic Living Bedroom



MARBLE

SHALE 2m×3m



BUFF 2mx3m



TIVOLI RUG

Loom knotted check 90% Viscose / 10% Wool

SUITABILITY

Low Traffic Living Bedroom

GLEBE RUG

Handwoven contemporary wool viscose blend 60% Viscose / 40% Wool

SUITABILITY

General Living Low Traffic Living Bedroom



OAT 2mx3m



SILVER 2m×3m



2m x 3m



2m x 3m

VISCOSE BLEND RUGS

KATARI RUG

Loom knotted diamond 70% Viscose / 30% Wool

SUITABILITY

Low Traffic Living Bedroom





MOON2m x 3m

GRANITO RUG

Loom knotted boucle look 50% Bamboo Silk / 25% Wool / 25% Viscose

SUITABILITY

Low Traffic Living Bedroom





SHALE 1.6m x 2.3m | 2m x 3m





2m x 3m





OYSTER 1.6m x 2.3m | 2m x 3m



HONEYCOMB



SUITABILITY Low Traffic Living Bedroom







MINK 2m x 3m



 $2m \times 3m$

CLAY $2m \times 3m$



OLIVE $2m \times 3m$

WEAVE RUG RANGE WEAVE RUG RANGE





LOGAN RUG

Handwoven textured plain 60% Wool / 40% Viscose

SUITABILITY

General Living Bedroom Kid Friendly



FEATHER

1.6m x 2.3m



DOLOMITE RUG

Handwoven textured plain 90% Wool / 10% Viscose

SUITABILITY

General Living Bedroom Kid Friendly



Loom knotted rib 90% Viscose / 10% Wool

SUITABILITY

Low Traffic Living Bedroom



BUFF 1.6m x 2.3m | 2m x 3m



MARBLE 1.6m x 2.3m | 2m x 3m



PEWTER 2mx3m



2m x 3m

WOOL BLEND RUGS

MATTERHORN RUG


Handwoven chevron 70% Wool / 30% Cotton

SUITABILITY

General Living
Dining
Bedroom
Kid Friendly
Entry/Hallway







SEASALT 2mx3m

BASALT 2mx3m

TAR 1.6m x 2.3m | 2m x 3m



60% Wool / 40% Viscose SUITABILITY General Living Bedroom

EMERSON RUG

Handwoven chunky
textured plain



FEATHER

1.6m x 2.3m | 2m x 3m



SEASALT 1.6m x 2.3m | 2m x 3m









2m x 3m

GIPPSLAND RUG

Handwoven classic wool blend 80% Wool / 20% Viscose

SUITABILITY

General Living
Dining
Bedroom
Entry/Hallway

WOOL BLEND RUGS

ANDES RUG

Handwoven textured rib 50% Wool / 50% Cotton

SUITABILITY

General Living Bedroom Kid Friendly Entry/Hallway





SANDSTORM 2m x 3m

1.6m x 2.3m | 2m x 3m

MITRE RUG

Handwoven diamond 65% Wool / 35% Viscose

SUITABILITY

General Living Bedroom Kid Friendly





FEATHER 2m x 3m





FEATHER 1.6m x 2.3m | 2m x 3m



BASALT 1.6m x 2.3m | 2m x 3m

Handwoven loop pile geometric 70% Wool / 30% Cotton

SUITABILITY

General Living Dining Bedroom Kid Friendly Entry/Hallway





GREENWICH RUG

Loom knotted plush shag 100% New Zealand Wool

SUITABILITY

General Living Bedroom







IVORY 2m×3m



Handwoven chevron 60% Wool / 40% Viscose

SUITABILITY

General Living Bedroom



SANDSTORM 1.6m x 2.3m | 2m x 3m



FEATHER 2mx3m

JUTE RUGS

SYRACUSE RUG

Handwoven stripe 100% Jute

SUITABILITY

General Living
Dining
Bedroom
Kid Friendly
Entry/Hallway





NATURAL 2mx3m

UMBRA RUG

Handwoven stripe 100% Jute

SUITABILITY

General Living
Dining
Bedroom
Kid Friendly
Entry/Hallway





N A T U R A L 1.6m x 2.3m | 2m x 3m





NATURAL 2m×3m



PEARL 2m×3m




MINERAL 2m×3m

Handwoven plain 100% Jute

SUITABILITY

Low Traffic Living
Dining
Bedroom
Kid Friendly
Entry/Hallway



DENALI RUG

Handwoven bold geometric 50% Jute / 50% Wool

SUITABILITY

General Living
Dining
Bedroom
Kid Friendly
Entry/Hallway



SANDSTORM 1.6m x 2.3m | 2m x 3m



LISBON RUG

Handwoven stripe 50% Jute / 50% Wool

SUITABILITY

General Living
Dining
Bedroom
Kid Friendly
Entry/Hallway

SEASALT 1.6m x 2.3m | 2m x 3m

ONYX 2mx3m

WEAVE RUG RANGE SE

SOULFULAL

Dreaming of a sun-drenched maze
of culture and architecture, Soulful
Alfresco transports us to the dramatic
Mediterranean landscape that holds
a wealth of historic colours, artisanal
craftsmanship and intricate pattern.
Sentimental prints and refined textures
refresh memories of coastal escapes
where priorities change to the simple
things in life.

The Weave outdoor qualities handle
all the heavy lifting by offering UV
stabilised colourfastness. Soft textures
that have been treated with both
anti-mould and stain repellents,
fight against mould and allow easy
maintenance, make this outdoor range
perfect to mix indoor and out for
seamless decorative schemes.







LOLA PARAISO BEANBAG

100% Polyester Sundec outdoor 160cm x 130cm



O C E A N Sundec digital print

OLIVE

Sundec digital print



LOLA KUATA BEANBAG

100% Olefin Sundec outdoor 160cm x 130cm

ANDORRA RUG

Handwoven outdoor plain 100% Recycled Polyester

SUITABILITY

General Living
Patio
Alfresco
Dining
Bedroom
Kid Friendly
Entry/Hallway



2m x 3m



2m x 3m



ORCA Sundec outdoor



MARINE Sundec outdoor



LAGOON REEF
Sundec outdoor Sundec outdoor



PUMICE Sundec outdoor



E SAND door Sundec outdoor

THE WEAVE DIFFERENCE

All our rugs are hand-woven on looms in northern India. Rugs have been woven in this area for generations, using skills handed down through artisan families. Our hand woven rugs are beautiful in their individuality and durability.

We choose to use predominantly natural fibres for their beauty and longevity in our indoor range. Our rugs are made from wool, cotton, viscose, bamboo silk and jute.

Every one of our indoor rugs has cotton backing and a braided edge on the underside to provide strength and stability, keeping your rug square and in shape.

We work closely with our suppliers to create premium products for our customers, and positive outcomes for the local communities where they are made.

We are proud members of Care & Fair, an international organisation that aims to eliminate illegal child labour in rug weaving areas. Our contributions help to improve the living standard of families and communities in these regions. All our rugs show the Care & Fair logo to indicate our commitment to this cause and a percentage of our sales are contributed directly to this organisation.



GENERAL RUG CARE

Treat spots and spills immediately with warm water and paper towel. Do not scrub rug as it may cause permanent pile damage. If stain persists, contact a professional rug cleaner as soon as possible.

It is best to vacuum your rug before any dirt is embedded, ideally twice a week in the first few months with low suction power.

All Weave rugs are made from natural fibres that can result in shedding/pilling. This is a natural characteristic and the removal of any loose fibres can be rectified with regular vacuuming with a good quality vacuum cleaner with a flat head attachment to avoid agitating the fibres. The amount a rug sheds or pills can alter due to traffic, moving furniture, vacuuming or other mechanical agitation. Rugs should be regularly rotated to ensure even wear.

Due to changes in pile and weave direction shading may occur and is a natural characteristic of carpets and rugs. Strands of fibre working their way to the surface of the rug is also a normal occurrence as the fibres settle. Pop ups can either be trimmed or pushed through to the base of the rug. Never pull-out threads as this can lead to holes appearing. Sun exposure for extended periods of time may cause fading and items should avoid direct sunlight and be rotated to minimize colour change and damage.

We recommend that indoor rugs are used with an underlay, this will help to prevent the risk of dye transfer to the undersurface, rug movement and to help protect timber flooring.

For detailed cleaning instructions, please visit our website.


RUG PLACEMENT & SUITABILITY

A well-proportioned rug can tie an entire room together, but it can be tricky to get the size and placement right for each individual space. A rug should be large enough to anchor your furniture whilst leaving some of the floor exposed. When in doubt, go for the biggest size possible. When choosing a rug, it pays to consider the area that the rug is for and determine the suitability based on the pile and fibre type. We have put together this guide for you to navigate this choice and select a rug that is perfect for your space – room by room.

Our suitability recommendations have also been highlighted next to each rug quality throughout this catalogue however we also recommend that all Weave rugs are treated by our partner Premium Surface Protection to ensure stain resistance and longevity.

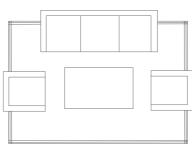
Bedroom

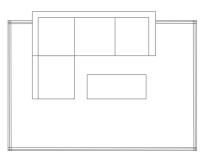
Bedrooms are an ideal space to add a rug to give a luxurious and warm feel to the room. Rugs in bedrooms are ideally placed under the bed to give a soft and cosy underfoot feel when getting in and out. A rug in your bedroom will also soften the space and provide a comforting layer of warmth. Generally, bedrooms are lower traffic areas that means rugs with higher pile or more delicate fibres are entirely suitable here.

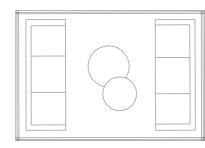


Living Room

A rug in your living area will create a warm and inviting space, particularly if you have hard flooring. It will provide a visual anchor as well as add comfort and warmth for those that like to sit or play on the floor. Often it is wise to choose a rug first and then build the interior scheme around the colour and texture. For a living environment the best rugs will be warm and inviting – you can choose a plush and textured rug or flatter jute all dependent on the look and feel that you want. As furniture is not generally moved often in a living space – a higher pile or more decorative weave technique will be acceptable. But this really depends on your family and how the space is used.





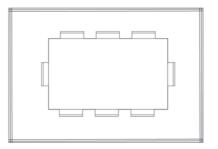


Entrance | Hallway

When considering a rug for a hallway or entranceway you must consider these spaces as higher traffic areas where people are generally wearing footwear. As well as being the area where outside foot traffic is often bringing the exterior in ie. wet or dirty footwear. With this in mind – a harder wearing and lower pile rug is the best choice. A rug in these areas will also soften the sound of footsteps so adding a rug to your hallway will provide a sound barrier to the rooms off the hallway. We recommend our 100% jute or lower pile wool blends.

Dining Room

Dining areas tend to be higher traffic spaces with multiple chairs moving in and out regularly and often spills and crumbs falling onto the rug. This is why we recommend avoiding anything with a high pile and suggest a flat weave rug. It is also important to choose a rug size that will fit both the table and the chairs. Rugs that are too small can trip up the dining chairs when pulled out - not only does this become dangerous but also can damage the edges of the rug. You want to avoid a high pile or any rugs that have a raised or uneven weave technique for their crumb catching deep crevices. Jute and low pile wool blend rugs are the best choice for your dining area.



RUG PROTECTION SYSTEM

At Weave, we proudly align with companies that have the same passion, drive and ethical standards in the product and service they offer. This is why we exclusively recommend Premium Surface Protection and their rug protection formulas MicroSeal & Fiber ProTector. They are experts in their field on all things relating to fibre and surface protection. Once you have purchased and received your Weave rug, we recommend you contact Premium Surface Protection directly for a free quote to treat your purchase, so that your investment can continue looking like the day when you first unrolled it. (Nationally available across Australia and New Zealand)

MicroSeal & Fiber ProTector are unique permanent solutions that combines protection against stains and damaging UVA and UVB rays. Additional benefits include antistatic characteristics, flame and fume retardants as well as eliminating mould, mildew and bacteria. Treated fibres are up to 60% more resistant to wear and abrasion, because soil must wear through the protection before causing wear on the fibres themselves.

For further information see our information sheet online or contact Premium Surface Protection quoting WEAVEHOME for your free quote and chamois sponge on treatment.

Australia:

premiumsurfaceprotection.com.au | 1800 189 907 info@premiumsurfaceprotection.com.au

New Zealand:

premiumsurfaceprotection.co.nz | 0800 001 069 info@premiumsurfaceprotection.co.nz

PRODUCT

Each Weave piece is custom made, meaning no two items will be the same. Irregularities in materials, fabrics or prints are characteristic of the manufacturing process, and are an integral part of the design. As such, there may be slight markings or variations in appearance (including colour or finishing) which are technically unavoidable and/or intentional.

Our rugs are individually handmade and woven, as such size can alter by 5% from the dimensions ordered. We also make every effort to ensure there is minimal colour variation however some can be expected (5% is the standard for carpet colour). Minor variations may also occur due to the characteristics of being a artisan hand woven rug, these include weave thickness and alignment and should be considered a feature.

CUSHION INSERT GUIDE

At Weave we like to give our customers choice. This is why we provide two options of inserts: microblend or traditional feather. Both choices make our beautiful Weave cushions even more luxurious and comfortable in your home. Please note our inserts are not outdoor grade but perfect for patio and partially shaded areas.

Microblend Features

50/50 blend of microfibre & polyester for a soft feather-like feel 100% Cotton Japara cover
Generous fill weight
Plump and pert, soft and supportive

Vegan friendly

Allergy & odour-free

Made locally

Machine washable and may be tumble dried

Traditional Feather Features

100% white duck feather

Quality 100% Cotton downproof Japara cover Generous fill

Fully certified including:

- Cleaning and Sterilisation process for feather/down
- Responsible Down Standard Certificate
- Non Live-Plucked products Guarantee

Relaxed and easily mouldable

Warm and insulative

Air well before use, regular fluffing required Machine Washable and may be tumble dried

OUTDOOR

The Weave outdoor qualities handle all the heavy lifting by offering UV stabilised colourfastness. Soft cushion textures that have been treated with both anti-mould and stain repellents, fight against mould and allow easy maintenance,

make this outdoor range perfect to mix indoor and out for seamless decorative schemes.

To extend the longevity of your outdoor range we recommend storing items in winter when not in use. Both cushions and rugs should be brought indoors in extreme weather conditions and should not be exposed to heavy rain or stagnate water.

Our outdoor rug range has been specifically woven using premium recycled polyester for its durability and its ability to withstand the external elements with as little impact on the environment as possible. Please note outdoor rugs are purposely unbacked to encourage drainage and offer quick dry characteristics.

BEDDING

Our luxurious linen offer is superior in its softness and ideal for cultivating the perfect cocoon for an uninterrupted night's sleep. Crafted from the highest quality flax linen from Normandy, France, that is then prewashed and Aero finished for a unique and luxuriously soft, relaxed feel.

The earthy, timeless palette is available in individual bedding components, encouraging a mix and match aesthetic for complete creativity. Nature-inspired and made for the contemporary world, this machine-washable, Oeko-Tex certified linen will only improve over time.

Sizes

All items are made to New Zealand standard sizes, with an industry standard 40cm mattress depth to allow for mattress toppers.

	Size	Cover	Fitted Sheet	Flat Sheet
SB	Single	✓	✓	✓
KS	King Single	×	✓	✓
DB	Double	✓	✓	✓
QB	Queen	✓	✓	✓
KB	King	✓	✓	✓
SK	Super King	✓	✓	✓

Pillowcases are available in Standard, King and European sizes, sold as pairs.

Features

- Pre-washed and aero finished for extra softness
- Weave bedding has a tighter weave structure with a high

- quality smooth finish.
- Oeko-Tex certified.
- Quilt covers come with internal ties to secure the quilt internally - meaning the quilt won't move around inside the cover while you're sleeping.
- Weave logo buttons complete the cover closure.
- Fitted sheets have extra thick elastic banding to ensure a perfect fit.
- Pillowcases have a sophisticated top-stitched flanged edge.
- All products are packaged in matching reusable linen bags.

CARE

Please refer to your care label that will be located on all soft goods by a hang-tag or label sewn on the seam of your item. Rug care instructions can be found on the underside of your rug at time of delivery. Copies of current range care instructions and further care and maintenance can also be found at weavehome.com.au and weavehome.co.nz.

Always refer to your care label before attempting ANY cleaning. Treat spills and stains as soon as possible to make stain removal easier and minimize the risk of permanent damage.

Our advice is given in good faith and should not be considered a guarantee. If in any doubt, always consult a professional cleaning company.

Weave pieces are intended for interior use only unless stated as outdoor. Sun exposure for extended periods of time may cause fading and items should be rotated to minimize colour change and damage.

Cushions

Feather and fibre filled cushions should be shaken and /or fluffed regularly to maintain their desired appearance. A light vacuum with reduced suction every 6 months will help with dust control.

Bedding

Our linen bedding range can be machine washed on a gentle cold cycle with like colours. It is best to remove as soon as the wash cycle is complete and shake to release creases.

Fibre fluffing should not be considered a fault and will settle with washing and use. It is recommended that customers wash all linen purchases before use to reduce fluffing.

For detailed cleaning instructions, please visit our website.

COLOUR REFERENCE

Please note all photography in this catalogue is intended as a visual representation only. Although care is taken to ensure images are not misrepresented, colours are not exact matches due to variance in printer standards and monitor calibration.

* Within the catalogue indicates new colour additions.

ANNOTATIONS

Front Cover: Scatters(L-R): Domenica Denim, Como Linen, Dante Denim, Edgecliff Delft, Franco Denim, Como Smoke, Clifton Denim, Throw: Franco Denim, Rug: Suffolk Pearl. Inside Cover: Scatters(L-R): Newstead Natural, Como Smoke, Dante Spruce. Giovanni Oatmeal, Franco Sage, Domenica Natural, Throw: Nevis Charcoal, Rug: Suffolk Mineral. Pg 4 - Scatters (L-R): Domenica Natural, Como Linen, Dante Spruce, Giovanni Oatmeal, Franco Sage, Como Juniper, Newstead Natural, Rug: Suffolk Mineral. Pg 6 - Scatters (L-R): Como Clay, Giovanni Oatmeal, Newstead Natural, Franco Sage, Dante Spruce, Como Forest, Pg 8 - Scatters (L-R); Alberto Ivory, Dante Midnight, Giovanni Midnight, Franco Clay, Domenica Clay, Vaucluse Midnight, Como Clay, Throw: Nevis Camel, Rug: Gippsland Stone. Pg 10 - Scatters (L-R): Alberto Nougat, Vaucluse Midnight, Ava Burnish, Franco Clay, Dante Midnight, Giovanni Midnight, Domenica Clay. Pg 12 - Scatters (L-R): Dante Denim, Edgeoliff Delft, Franco Denim, Como Smoke, Clifton Denim, Throw: Franco Denim, Rug: Suffolk Pearl. Pg14 - Scatters (L-R): Franco Denim, Edgecliff Delft, Domenica Denim, Clifton Denim, Dante Denim, Como Linen, Como Smoke, Throw: Franco Denim, Rug: Suffolk Mineral. Pg 16 - Rug: Suffolk Pearl, Scatters (L-R): Franco Clay, Como Forest, Como Clay, Lorenzo Olive, Dante Caper, Vito Olive, Como Linen. Pg 18 - Scatter: Franco Clay, Throw: Franco Clay, Rug: Gippsland Alloy. Pg 21 - Scatters (L-R): Dante Spruce, Dante, Midnight, Dante Terracotta, Dante Caper, Dante Tobacco. Rug: Glebe Oat. Pg 23 - Scatters (L-R): Vito Ocean, Vito Spice, Vito Olive, Vito Blush, Vito Limoncello, Rug: Suffolk Pearl. Pg 27 - Scatters (L-R): Alberto Olive, Alberto Nougat, Alberto Onyx, Alberto Copper, Alberto Ivory, Alberto Midnight, Rug; Suffolk Pearl. Pg 28 - Soatters (L-R): Ava Eoru, Ava Coal, Ava Nougat, Ava Steel, Ava Oohre, Rug: Suffolk Mineral. Pg 30 - Nevis Navy, Nevis Camel, Nevis Juniper, Nevis Charcoal, Nevis Spice Rug: Gippsland Alloy. Pg 33 - Sonoma Laurel, Sonoma Onyx. Pg 34 - Scatters (L-R): Dante Spruce, Lorenzo Olive, Throw: Solano Jungle, Rug: Suffolk Natural Pg 37 - Scatters (I -R): Domenica Clay Dante Midnight Vaucluse Midnight, Ava Burnish, Throw: Franco Clay, Bedding: Ravello Shell (Quilt, Sheeting, Pillowcase and Euros) Rug: Suffolk Pearl. Pg 38 - Scatters (L-R): Edgecliff Delft, Ava Nougat, Bedding: Ravello Denim (Quilt, Sheeting, Pillows, Euros), Throw: Franco Denim Rug: Gippsland Stone. Pg 40 - Scatters (L-R): Newstead Natural, Dante Spruce, Como Clay, Bedding: Ravello Shell (Quilt, Pillowcase and Euro), Ravello White (Fitted Sheet, Flat Sheet and Euro). Pg 42 - Rug: Suffolk Pearl, Soatter: Dante Midnight. Back Cover: Scatters (L-R): Alberto Nougat, Domenica Natural, Giovanni Oatmeal, Bedding: Ravello Silver (Quilt, Sheeting, Pillowcase and Euros), Rug: Suffolk Natural.

Artwork pictured on page 54: Le Vol 4. by Valerie Sparks

CONTACT

Warwick Fabrics Australia Pty Ltd

Web: weavehome.com.au Email: hello@weavehome.com.au Phone: 1300 787 888

© weavehomeau Warwick Fabrics NZ Ltd Web: weavehome.co.nz Email: hello@weavehome.co.nz Phone: 0800 922 000

@ weavehomenz

