

















We set the standard



- 2 PERFORATED
- 11 DRAGONSCALE
- 13 WIRE
- 19 EXPANDED
- 23 TRANSIT
- 27 ATMOSPHERE
- 31 PIC PERF
- 39 PROFILES
- 62 FIXING SYSTEMS




UNIVERSITY OF QUEENSLAND, SPORTS HUB BVM ARCHITECTS CUSTOM TRIANGLE PROFILES








## CARNEGIE LIBRARY ARCHIVE ADDITION ARCHITECTUS 50mm TRIANGLE PATTERN








# WINNING APPLIANCES STORE BUILDER: SUNSET SIGNS ANODISED CHAMPAGNE
















## Elston House, QLD

## REDDOG ARCHITECTS AERO 400







## JOHN CURTIN COLLEGE OF THE ARTS JCY ARCHITECTS PERFORATED METAL



# PERFORATED & PIC PERF








PERFORATED





8









# PERFORATED





Aztec

#### ROOTY HILL RSL,NSW

#### Cox Richardson


DRAGONSCALE







 ${\tt D}\,{\tt R}\,{\tt A}\,{\tt G}\,{\tt O}\,{\tt N}\,{\tt S}\,{\tt C}\,{\tt A}\,{\tt L}\,{\tt E}$ 



# DRAGONSCALE







the second s	and the second se	-
	the second se	-
		-
	the second se	-
	_	_
		_
		_
and the second se	and the second se	
and the owner water w		
		_
		_
and the second sec		_
	the second se	
		-
the second se		
and the second s	the second se	
The Real Property lies in which the Real Property lies in whic		



### PWC, Sydney

#### Futurespace







## ARINTJI, FEDERATION SQUARE, MELB VIC SJB ARCHITECTS WOVEN MESH







## Bendigo Car Park, VIC

# PEDDLE THORP BOSTON 705









### QUEENSLAND RAIL STATION




















-











THE ICON LEGO TOWER, VIC JACKSON CLEMENT BURROWS SUN 919A






































ATMOSPHERE







ATMOSPHERE





## Park Beach Plaza, Coffs Harbour NSW RedDog Architects Atmosphere




ATMOSPHERE







# ATMOSHERE





WAR MEMORIAL, QLD

PIC PERF













### NIDA, NSW

HASSELL

## Pic Perf/Standard Perf


















PIC PERF







# PIC PERF





PIC PERF



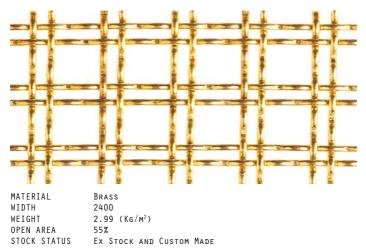


# PIC PERF






# ANTIQUITA II



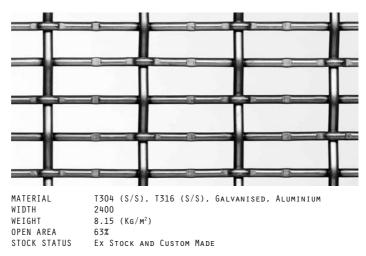
# BOSTON 705



MATERIAL	T316 (S/S), T304 (S/S), GALVANISED, ALUMINIUM
WIDTH	2400
WEIGHT	6.2 (Kg/m²)
OPEN AREA	72%
STOCK STATUS	Ex Stock and Custom Made




BOSTON 311



CIVIC 520

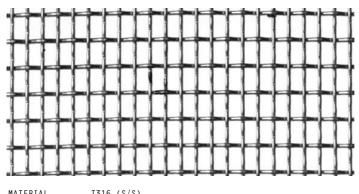
STOCK STATUS

Custom Made




\* Images are not to scale

### IKON 111



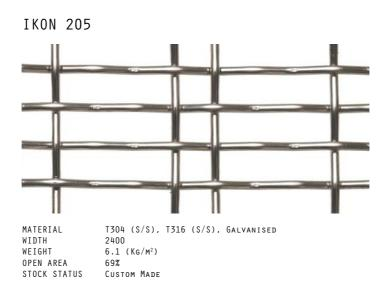
MATERIAL	1210 (2/2)
WIDTH	2400
WEIGHT	3.5 (Kg/m²)
OPEN AREA	58%
STOCK STATUS	Custom Made

# IKON 141




MATERIAL	T316 (S/S)
WIDTH	2400
WEIGHT	4.85 (Kg/m²)
OPEN AREA	45%
STOCK STATUS	Custom Made





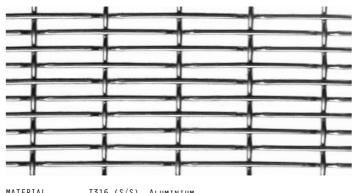
IKON 511





\* Images are not to scale

### PLANAR 441



MATERIAL	I316 (S/S), ALUMINIUM
WIDTH	2400
WEIGHT	6.45 (Kg/m²)
OPEN AREA	53%
STOCK STATUS	Ex Stock and Custom Made


### QUAD 306



MATERIAL	IDID (0/0), DRAS
WIDTH	2400
WEIGHT	7.1 (Kg/m²)
OPEN AREA	38%
STOCK STATUS	Custom Made




# WEAVE 1020



MATERIAL	T304 (S/S)
WIDTH	1525
WEIGHT	4.11 (Kg/m²)
OPEN AREA	41%
STOCK STATUS	Ех Ѕтоск

TRANSIT 091

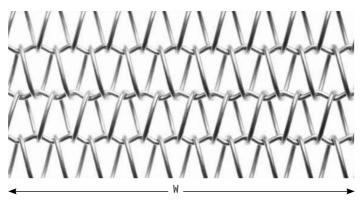


MATERIAL WIDTH WEIGHT OPEN AREA STOCK STATUS T316 (S/S) 3000 2.64 (Kg/m<sup>2</sup>) 76% Custom Made




\* Images are not to scale

TRANSIT 210



MATERIAL	T316 (S/S), MILD STEEL PAINTED, BRASS
WIDTH	5000
WEIGHT	4.56 (Kg/m²)
OPEN AREA	56%
STOCK STATUS	Custom Made


# TRANSIT 223RR



MATERIAL	T316 (S/S)
WIDTH	4000
WEIGHT	10.8 (Kg/m²)
STOCK STATUS	Custom Made



# TRANSIT F281



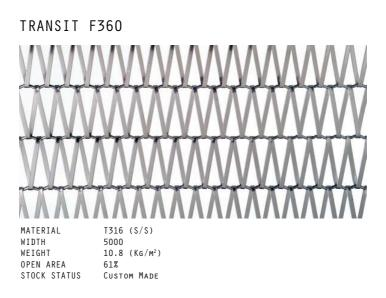
 MATERIAL
 T316(S/S), MILD STEEL PAINTED

 WIDTH
 3000

 WEIGHT
 8.6 (KG/M²)

 OPEN AREA
 30%


 STOCK STATUS
 CUSTOM MADE






\* Images are not to scale

# MOROCCO



Aluminium	
1500	
51%	
Змм	
Custom Made	


### CHAMPAGNE



MATERIAL	ALUMINIUM	
MAX WIDTH	1500	
OPEN AREA	22%	
THICKNESS	1.6мм, 2.0мм, 3.0мм,	4.0mm & 5.0mm
STOCK STATUS	Ex Stock - 3.0mm and	Custom Made




# ODYSSEY



MATERIAL	ALUMINIUM
MAX WIDTH	1400
OPEN AREA	50%
THICKNESS	1.0мм, 1.2мм & 1.6мм
STOCK STATUS	Custom Made


# DOMINO 358



MATERIAL	ALUMINIUM
MAX WIDTH	1500
OPEN AREA	25%
THICKNESS	Змм
STOCK STATUS	Ех Ѕтоск




# AZTEC



MATERIAL	ALUMINIUM
MAX WIDTH	1500
OPEN AREA	28%
THICKNESS	3.Омм
STOCK STATUS	Ех Ѕтоск

# SHEER 2800



 MATERIAL
 STEEL, ALUMINIUM

 MAX WIDTH
 1200

 OPEN AREA
 73%


 THICKNESS
 3.0Mm (A)

 WEIGHT
 4.24 (kG/M2) (S) 2.2 (kG/M²) (A)

 STOCK STATUS
 CUSTOM MADE




TITAN 120



MATERIAL	ALUMINIUM, T304 (S/S), T316 (S/S)
MAX WIDTH	1500
OPEN AREA	49%
THICKNESS	1.6-10.0mm (A) 0.9 -6.0mm (S/S)
STOCK STATUS	Custom Made

# NICHE 250



 MATERIAL
 Aluminium, T304 (S/S), T316 (S/S)

 MAX WIDTH
 1500

 OPEN AREA
 40%


 THICKNESS
 1.2-5.0mm (A)
 1.2-2.5mm (S/S)

 STOCK STATUS
 Ex Stock and Custom Made




\* Images are not to scale

# ECLIPSE 600



MATERIAL	Aluminium, T304 (S/S), T316 (S/S)
MAX WIDTH	1500
OPEN AREA	40%
THICKNESS	1.2 - 6.0mm (A) 0.9 - 4.0mm (S/S)
STOCK STATUS	Ex Stock and Custom Made

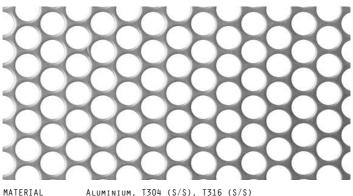
#### APOLLO 300



MATERIAL	ALUMINIUM T304 (S/S), T316 (S/S)
MAX WIDTH	1500
OPEN AREA	30%
THICKNESS	1.0 -3.0mm (A) 0.5-1.5mm (S/S)
STOCK STATUS	Custom Made




### CLARITY 800



MAX WIDTH 1500	
OPEN AREA 62%	
THICKNESS 1.0 -3.0mm (A) 0.5-1.5mm (S/S)	
STOCK STATUS CUSTOM MADE	


### FORTE 800



MATERIAL T316 (S/S), STEEL, ALUMINIUM MAX WIDTH 1200 OPEN AREA 53% THICKNESS 1.0-2.0MM (S), 0.9 -1.5 (S/S), 1.0-3.0MM (A) STOCK STATUS CUSTOM MADE




AERO



MATERIAL	ALUMINIUM
MAX WIDTH	1500
OPEN AREA	56%
THICKNESS	3.0, 4.0, 5.0мм
STOCK STATUS	Ex Stock and Custom Made


# RIBBON



MATERIAL	ALUMINIUM
MAX WIDTH	1500
OPEN AREA	51%
THICKNESS	3-5мм
STOCK STATUS	Ex Stock and Custom Made




### DRAGONSCALE



MATERIAL	ALUMINIUM,	WEATHERING	Steel
MAX WIDTH	1200		
OPEN AREA	63%		
THICKNESS	30mm (A) 1	.6мм (С)	
STOCK STATUS	Custom Made	E	


# PIC PERF DIRECTIONS



MATERIAL ALUMINIUM MAX WIDTH 1400 OPEN AREA 51% THICKNESS 3.0MM WEIGHT 8.13 KG/M<sup>2</sup> STOCK STATUS CUSTOM MADE




# SAFE T PERF 6 STILLETO



MATERIAL	STEEL, ALUMINIUM, T304 (S/S) & T316 (S/S)
MAX WIDTH	1500
OPEN AREA	4%
THICKNESS	1.6-3.0mm (A), 1.2-2.5mm (S) 1.20-2.0mm (S/S)
WEIGHT	4.24 (кg/m2) (S) 2.2 (кg/m2) (A)
STOCK STATUS	Custom Made


# SAFE T PERF 14 UNIVERSAL



MATERIAL	STEEL, ALUMINIUM, T304 (S/S) & T316 (S/S)
MAX WIDTH	1500
OPEN AREA	13%
THICKNESS	2.5mm (S), 3.0-4.0 mm (A),
	1.20-2.0mm (S/S)
STOCK STATUS	EX - STOCK, SELECTED PROFILES
	and Custom Made




# SAFE T PERF 19 STOCK CRATE



MATERIAL	STEEL, ALUMINIUM, T304 (S/S) & T316 (S/S)
MAX WIDTH	1500
OPEN AREA	23%
THICKNESS	2.5-4.0mm (A), 1.2-2.0mm (S/S)
STOCK STATUS	Ex Stock Selected Profiles and Custom Made
	3.0-4.0 MM ALUMINIUM

### JE PROFILE



 MATERIAL
 STEEL, ALUMINIUM

 OPEN AREA
 27-45%

 WEIGHT
 13-17 (Kg/m²) (S)

 NOMINAL SIZE OF MESH LWM 19 SWM 11

 THICKNESS
 3.0mm

 STOCK STATUS
 EX STOCK AND CUSTOM MADE




### 09-16



MATERIAL	STEEL, ALUMINIUM, STAINLESS STEEL
WEIGHT	6.2 (Kg/m <sup>2</sup> ) (S) 2.2 (Kg/m <sup>2</sup> ) (A)
NOMINAL SIZE OF	MESH LWM 28 SWM 9
THICKNESS	1.6мм
OPEN AREA	48 - 56%
STOCK STATUS	Ex Stock and Custom Made

# L7616 LOUVRE



 MATERIAL
 GALVANISED, ALUMINIUM

 WEIGHT
 4.02 (KG/m²) (A) 11.2 (KG/m²) (GB)

 NOMINAL SIZE OF MESH LWM 76 SWM 16

 THICKNESS
 1.6mm

 OPEN AREA
 21-66%


 STOCK STATUS
 EX STOCK AND CUSTOM MADE





MATERIAL	ALUMINIUM, STEEL, T304 (S/S), T316 (S/S)
WEIGHT	7.9 (Kg/m²) (S) 2.9 (Kg/m²) (A)
NOMINAL SIZE OF	MESH LWM 50 SWM 19
THICKNESS	3.Омм
OPEN AREA	67-74%
STOCK STATUS	Ex Stock and Custom Made

### 1225



 MATERIAL
 Steel, Aluminium

 WEIGHT
 14 (kg/m²) (S) 5.7 (kg/m²) (A)

 NOMINAL SIZE OF MESH LWM 30 SWM 12

 THICKNESS
 2.5mm

 OPEN AREA
 26%

 STOCK STATUS
 Ex Stock and Custom Made




# SUN919A



MATERIAL	Aluminium, Weathering Steel
WEIGHT	6.33 (Kg/m²) (A) 17.9 (Kg/m²) (WS)
NOMINAL SIZE OF	MESH LWM 135 SWM45
OPEN AREA	25%
THICKNESS	3.0MM
STOCK STATUS	Ex Stock and Custom Made

### SUN20



 MATERIAL
 Aluminium, Galvabond, Steel, Weathering Steel

 WEIGHT
 3.6 (Kg/m²)(A) 10.5 (Kg/m²)(S)

 NOMINAL SIZE OF
 MESH


 UPEN AREA
 35%

 THICKNESS
 1.6MM, 2.0MM, 3.0MM

 STOCK STATUS
 Custom Made




# SUN636A



MATERIAL	Aluminium, Galvabond, Steel
WEIGHT	3.6 (Kg/m <sup>2</sup> )(A) 9.7 (Kg/m <sup>2</sup> )(S)
NOMINAL SIZE OF	MESH LWM 75 SWM 30
OPEN AREA	23%
THICKNESS	1.6MM
STOCK STATUS	Ex Stock and Custom Made

### LM252625A



 MATERIAL
 ALUMINIUM

 WEIGHT
 5.0 (KG/M²)

 NOMINAL SIZE OF
 MESH
 LWM 30 SWM 15

 OPEN AREA
 26%

 THICKNESS
 2.5MM

 STOCK STATUS
 Custom Made









Sentinel Louvre

Sentinel Grating




T BAR SECTION




DAYLIGHT SAVING SCREEN











TRANSIT CURTAIN SCREWS

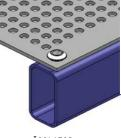
L1.0A ANGLE FIXING SYSTEM L4.0A SPIDER FIXING SYSTEM



5.2 Large Aperture Fixing System



EC1 CLAMP



ISOLATOR

# FIXING SYSTEMS





A **valmont V** COMPANY

Email:info@locker.com.auWebsite:www.locker.com.auTOLL FREE1800 635 947

Email:sales@lockernz.co.nzWebsite:www.lockernz.co.nzTOLL FREE0800 285 837

MELBOURNE • SYDNEY • BRISBANE • TOWNSVILLE • DARWIN • ADELAIDE • PERTH • AUCKLAND • WELLINGTON • CHRISTCHURCH • PALMERSTON NORTH • MUMBAI